

NATIONAL INSTITUTE OF TECHNOLOGY SRINAGAR

(An autonomous Institute of National Importance under the aegis of Ministry of Education, Govt. of India)

हजरतबल, श्रीनगर,जम्मू-कश्मीर, 190006,भारत Hazratbal, Srinagar Jammu and Kashmir, 190006, INDIA

Technical Section - III (NITs Desk), Department of Higher Education, Ministry of Education (Shiksha Mantralaya), Government of India, Room No. 435, C - Wing, Shastri Bhawan, New Delhi - 110115

Subject: Rajya Sabha Admitted unstarred Question Dy. No. U891 for an answer on 21.03.2025 on Uses

of Artificial Intelligence (AI) in various sectors in India.

Sir,

This has reference to an email dated Tue, 11 Mar 2025, received from **NITs Division of MoE** regarding the above-cited subject. In this regard, the required information pertaining to NIT Srinagar is as under:

| S. No. | Information Sought | Reply |
|--------|---|--|
| 1. | Whether the Government has | The government has evaluated the impact of |
| | evaluated the positive and negative | AI across various sectors through industry |
| | impact on extensive use of | consultations, policy reviews, and |
| | Artificial Intelligence (AI) in | international collaborations. The Ministry of |
| | various sectors in India | Electronics and Information Technology |
| | | (MeitY) and other regulatory bodies have |
| | | identified both the benefits and challenges of |
| _ | | AI adoption. |
| 2. | If so, the details thereof; | Positive Impacts: |
| | | - Enhanced Efficiency: AI has improved |
| | | productivity in sectors such as healthcare, |
| | | agriculture, and finance. |
| | | - Innovation & Economic Growth: AI- |
| | | driven solutions contribute to new business |
| | | models, services, and economic expansion. |
| | | Negative Impacts: |
| | | - Financial Stability Risks: The Reserve |
| | | Bank of India (RBI) has warned about AI- |
| | | driven market concentration and systemic risks |
| | | in financial services. |
| | | - Data Privacy Concerns: The Ministry of |
| | | Finance has restricted government employees |
| | | from using AI tools like ChatGPT and |
| 2 | A | DeepSeek to protect sensitive information. |
| 3. | Action contemplated to mitigate | 1. Establishment of AI Safety Institute: |
| | the negative impact and to prevent its misuse by a controlled | - MeitY has launched the IndiaAI Safety |
| | its misuse by a controlled mechanism; | Institute to set AI safety standards, detect |
| | mechanism; | risks, and align AI development with India's socio-cultural needs. |
| | | 2. AI Readiness Assessment with UNESCO: |
| | | - The Government is working with UNESCO |
| | | to develop AI Readiness Assessment |
| | | to actorpini itemunicus inscusincia |



NATIONAL INSTITUTE OF TECHNOLOGY SRINAGAR
(An autonomous Institute of National Importance under the aegis of Ministry of Education, Govt. of India)

हजरतबल, श्रीनगर,जम्मू-कश्मीर, 190006,भारत Hazratbal, Srinagar Jammu and Kashmir, 190006, INDIA

| | adoption and regulatory improvements. |
|--|--|
| | 3. Government Advisories on AI Tool |
| | Usage: |
| | - The Ministry of Finance has issued advisories |
| | restricting AI tools in government operations |
| | to prevent misuse and protect confidential data. |

With regards,



NATIONAL INSTITUTE OF TECHNOLOGY SRINAGAR

(An autonomous Institute of National Importance under the aegis of Ministry of Education, Govt. of India)

हजरतबल, श्रीनगर,जम्मू-कश्मीर, 190006,भारत Hazratbal, Srinagar Jammu and Kashmir, 190006, INDIA

Technical Section - III (NITs Desk), Department of Higher Education, Ministry of Education (Shiksha Mantralaya), Government of India, Room No.435, C - Wing, Shastri Bhawan, New Delhi - 110115

Subject: Rajya Sabha Provisionally Admitted Unstarred Parliament Question Diary No. U4236 due for answer on 20.03.2025 regarding "Support Mechanisms for Women Scientists Facing Career Breaks"

Sir,

This has reference to email dated Wed, 12 Mar, 2025, received from **NITs Division of MoE** regarding inputs on RSUQ-U4236 for 20.03.2025. In this regard, required information pertaining to NIT Srinagar is as under:

| Information sought | Reply |
|--|---|
| 1. Whether the Government has implemented schemes or policies to support women scientists facing a "break-in-career" due to family responsibilities, maternity, or other factors; if yes, the details thereof, including eligibility criteria and financial assistance provided; | The female faculty of NIT Srinagar are granted 180 days Maternity Leave and 730 days Child Care Leave as per CCS (Leave) Rules, 1972 enabling them to balance work and family. During first 365 days of Child Care Leave and Maternity Leave, the employees get full Leave Salary. However, during next 365 days of Child Care Leave, the employees are paid 80% of Leave Salary. |
| 2. The state-wise details of beneficiaries under these initiatives for the past five years, along with the total funds allocated and utilized; | Not applicable |
| 3. Whether the Government has introduced any mentorship programs, research fellowships, or flexible work arrangements to encourage the re-entry of women scientists into research and academia; | Not applicable |

With regards,



NATIONAL INSTITUTE OF TECHNOLOGY SRINAGAR

(An autonomous Institute of National Importance under the aegis of Ministry of Education, Govt. of India)

हजरतबल, श्रीनगर,जम्मू-कश्मीर, 190006,भारत Hazratbal, Srinagar Jammu and Kashmir, 190006, INDIA

Technical Section - III (NITs Desk), Department of Higher Education, Ministry of Education (Shiksha Mantralaya), Government of India, Room No.435, C - Wing, Shastri Bhawan, New Delhi - 110115

Subject: Inputs on Lok Sabha Provisionally Admitted Starred Parliament Question Diary No. S8301 due for answer on 19.03.2025 regarding "Development of Research and Professional Programme".

Sir,

This has reference to email dated Tue, 10 Mar, 2025, received from **NITs Division of MoE** regarding inputs on LSSQ-S8301 for 19.03.2025. In this regard, required information pertaining to NIT Srinagar is as under:

| T. C. 4. 1.4 | D. 1 |
|---|---|
| Information sought | Reply |
| a) whether it is a fact that Government has | The Government has taken up various |
| taken up initiatives for developing an | initiatives to develop an inclusive society and |
| inclusive society and empower different | empower different strata through Science and |
| strata of the society through S&T | Technology (S&T) interventions such as: |
| interventions? | Science for Equity, Empowerment, and |
| (b) if so, the details thereof; | Development (SEED): |
| | This program, under the Department of Science |
| | and Technology (DST), focuses on using S&T |
| | to address the challenges faced by marginalized |
| | communities, including women, Scheduled |
| | Castes (SCs), Scheduled Tribes (STs), and |
| | differently-abled individuals. |
| | Technology Interventions for Less |
| | Privileged Sections: |
| | The government promotes the development |
| | and deployment of affordable technologies for |
| | rural areas and underserved populations. |
| | Digital India Program: |
| | This initiative aims to bridge the digital divide |
| | and ensure that all citizens have access to |
| | digital technologies and services. |
| | Skill India Mission: |
| | This mission focuses on providing skill |
| | development and vocational training to young |
| | people, including those from marginalized |
| | communities. |
| (c) the steps taken by Government to develop | Some of the steps taken by Government to |
| research and professional programs for | develop research and professional programs for |
| marginalized and backward classes, in order | marginalized and backward classes are given |
| to provide them with high levels of education | hereunder: |
| and skilled employment possibilities; and | Scholarship and Fellowship Programs: |



NATIONAL INSTITUTE OF TECHNOLOGY SRINAGAR

(An autonomous Institute of National Importance under the aegis of Ministry of Education, Govt. of India)

हजरतबल, श्रीनगर,जम्मू-कश्मीर, 190006,भारत Hazratbal, Srinagar Jammu and Kashmir, 190006, INDIA

| (d) if so, the details thereof? | The government offers various scholarship and |
|---------------------------------|---|
| | fellowship programs to support students from |
| | SC/ST and other backward classes in pursuing |
| | higher education and research in S&T fields. |
| | Reservation Policies: |
| | The government implements reservation |
| | policies in educational institutions and |
| | government jobs to ensure adequate |
| | representation of SC/ST and other backward |
| | classes. |
| | Skill development programs: |
| | Many skill development programs are created |
| | with specialized focus on marginalized and |
| | backward classes. |
| | Increased access to online educational |
| | resources: |
| | The government is also working to increase |
| | access to online educational resources, which |

With regards,

Sd/-REGISTRAR

can be particularly beneficial for students in

remote or underserved areas.



NATIONAL INSTITUTE OF TECHNOLOGY SRINAGAR

(An autonomous Institute of National Importance under the aegis of Ministry of Education, Govt. of India)

हजरतबल, श्रीनगर,जम्मू-कश्मीर, 190006,भारत Hazratbal, Srinagar Jammu and Kashmir, 190006, INDIA

Technical Section - III (NITs Desk), Department of Higher Education, Ministry of Education (Shiksha Mantralaya), Government of India, Room No.435, C - Wing, Shastri Bhawan, New Delhi - 110115

Subject: Lok Sabha Unstarred Question No. 2590 for 17.03.2025 regarding 'Integrate Technology with Education'

Sir,

This has reference to email dated Tue, 11 Mar, 2025, received from **NITs Division of MoE** regarding inputs on LSUQ-2590 for 17.03.2025. In this regard, required information pertaining to NIT Srinagar is as under:

| pertaining to N11 Srinagar is as under: | | | |
|---|--|--|--|
| Information sought | Reply | | |
| (a) the number of schools and colleges that | The information regarding number of schools | | |
| have digital classrooms across the | and colleges that have digital classrooms across | | |
| country following the initiative of the | the country is not available with the Institute. | | |
| Government to integrate technology with | However, NIT Srinagar follows initiative of the | | |
| education; | Government to integrate technology with | | |
| | education. The Institute has digital classrooms | | |
| | which includes interactive whiteboards/smart | | |
| | displays, podium, projectors, and recording | | |
| | facilities etc. The institute also provides high- | | |
| | speed internet access across the campus, | | |
| | including hostels and the library, which is | | |
| | essential for digital learning. | | |
| (b) whether the Government has any data | The institute does not maintain specific records | | |
| regarding the availability of digital | regarding student ownership of digital | | |
| education devices (mobile phones, tablets, | educational devices. However, it is generally | | |
| laptops, etc.) with school children on national | recognized that students typically possess such | | |
| level and if so, the details thereof; | devices. | | |
| (c) whether the Government has any plan to | | | |
| provide digital devices to those students | | | |
| who don't have such devices towards the aim | Not applicable | | |
| of the Government to provide broadband | 11 | | |
| connectivity for rural schools and if so, the | | | |
| details thereof; and | | | |
| (d) whether the Government tracks the | There have been various improvements in | | |
| percentage of improvement in student | learning by integrating technology with | | |
| performance and vocational training | education such as: | | |
| enrolments as a result of these digital | Enhanced Access to Information: | | |
| initiatives under the National Education | The internet provides a vast repository of | | |
| Policy (NEP) and if so, the details thereof and if not, the reasons therefor? | knowledge, allowing students to explore topics beyond traditional textbooks. | | |
| if not, the reasons therefor? | Increased Engagement and Motivation: | | |
| | increased Engagement and Mouvation: | | |



NATIONAL INSTITUTE OF TECHNOLOGY SRINAGAR

(An autonomous Institute of National Importance under the aegis of Ministry of Education, Govt. of India)

हजरतबल, श्रीनगर,जम्मू-कश्मीर, 190006,भारत Hazratbal, Srinagar Jammu and Kashmir, 190006, INDIA

Interactive tools, multimedia resources, and gamified learning make lessons more engaging and enjoyable.

Personalized Learning:

Technology enables tailored learning experiences that cater to individual student needs and learning styles.

Improved Collaboration and Communication:

Digital platforms facilitate communication and collaboration among students and teachers, both inside and outside the classroom.

Development of Digital Literacy Skills:

Integrating technology prepares students with essential digital skills for success in the 21st-century workforce.

Greater Accessibility and Inclusivity:

Assistive technologies and digital resources make education more accessible to students with diverse learning needs.

The effects of the above improvements in education reflects in student's performance such as:

- Overall Student Output
- Better Academic Performances
- Increase in Vocational Training Enrolments
- Increase in Higher Education Enrolment

By analysing the above parameters, the Government can track the percentage of improvement in student performance in education.

With regards,



NATIONAL INSTITUTE OF TECHNOLOGY SRINAGAR

(An autonomous Institute of National Importance under the aegis of Ministry of Education, Govt. of India)

हजरतबल, श्रीनगर,जम्मू-कश्मीर, 190006,भारत Hazratbal, Srinagar Jammu and Kashmir, 190006, INDIA

Technical Section - III (NITs Desk), Department of Higher Education, Ministry of Education (Shiksha Mantralaya), Government of India, Room No. 435, C - Wing, Shastri Bhawan, New Delhi - 110115

Subject: Lok Sabha Provisionally Admitted Question Dy. No. 8419 to be answered on 13.03.2025 reg

"AI Research and Innovation Enhancement" -reg

Sir,

This has reference to an email dated Tue, 11 Mar 2025, received from **NITs Division of MoE** regarding the above-cited subject. In this regard, the required information pertaining to NIT Srinagar is as under:

| S. No. | Information Sought | Reply |
|--------|---|---|
| 1. | The steps taken by the Government to promote and enhance Al research and innovation across the country; | The Government of India has implemented several initiatives to promote and enhance artificial intelligence (AI) research and innovation across the country. These efforts are complemented by the identification of priority areas to focus AI advancements. Steps Taken to Promote AI Research and Innovation National Mission on Interdisciplinary Cyber-Physical Systems (NM-ICPS) — Established 25 Technology Innovation Hubs for AI and emerging tech research. INDIAai – National AI Portal – Centralized platform for AI-related developments, resources, and collaborations. BharatGen Initiative – Indigenous, multilingual AI model to reduce dependence on foreign AI technologies. IndiaAI Mission – \$1.25 billion initiative to build AI infrastructure, support startups, and enhance AI education. |
| 2. | Whether the Government has identified any priority areas for Al research and innovation; | Yes, the government has identified specific priority areas for AI research and innovation. The details are given below; |
| 3. | If so, the names of these areas, along with the rationale for their selection; | The Government of India has pinpointed several sectors as priorities for AI research and innovation: Healthcare: Developing AI solutions to improve diagnostics, personalized medicine, and patient care. Agriculture: Implementing AI for precision farming, crop monitoring, and yield prediction to enhance productivity. |



NATIONAL INSTITUTE OF TECHNOLOGY SRINAGAR

(An autonomous Institute of National Importance under the aegis of Ministry of Education, Govt. of India)

हजरतबल, श्रीनगर,जम्मू-कश्मीर, 190006,भारत Hazratbal, Srinagar Jammu and Kashmir, 190006, INDIA

| | | Education: Utilizing AI to create personalized learning experiences and improve educational outcomes. Smart Cities and Infrastructure: Employing AI to optimize urban planning, traffic management, and resource allocation. Transportation and Mobility: Advancing autonomous navigation and intelligent transportation systems. Cybersecurity: Enhancing the security of digital infrastructure through AI-driven threat detection and response mechanisms. |
|----|--|---|
| 4. | Whether the government has achieved success in advancing Al research and innovation; and | Yes, the Government has made notable progress in advancing AI research and innovation and the details are given below: |
| 5. | If so, the details of notable initiatives or collaborations and if not, the reason therefor? | Notable initiatives and collaborations include: - BharatGen: An open-source, multimodal, multilingual, India-centric foundation model launched in September 2024, aiming to reduce reliance on foreign AI models. - AI Safety Institute: Established in January 2025 to ensure the ethical and safe application of AI models, promoting domestic R&D grounded in India's diversity. - International Collaborations: Partnerships with global tech companies like Microsoft, which announced a \$3 billion investment in AI and cloud services in India, including training 10 million Indians in AI by 2030. |

With regards,



NATIONAL INSTITUTE OF TECHNOLOGY SRINAGAR

(An autonomous Institute of National Importance under the aegis of Ministry of Education, Govt. of India)

हजरतबल, श्रीनगर,जम्मू-कश्मीर, 190006,भारत Hazratbal, Srinagar Jammu and Kashmir, 190006, INDIA

Technical Section - III (NITs Desk), Department of Higher Education, Ministry of Education (Shiksha Mantralaya), Government of India, Room No. 435, C - Wing, Shastri Bhawan, New Delhi - 110115

Subject: Lok Sabha Provisionally Admitted Question Dy. No. 8382 to be answered on 13.03.2025 reg

"Development of Artificial Intelligence Hub".

Sir,

This has reference to an email dated Tue, 11 Mar 2025, received from **NITs Division of MoE** regarding the above-cited subject. In this regard, the required information pertaining to NIT Srinagar is as under:

| S. No. | Information Sought | Reply |
|--------|---|---|
| 1. | Whether the Government is | Yes, the Government of India is actively |
| | developing an Artificial | developing artificial intelligence (AI) |
| | Intelligence (AI) hub to enable | initiatives to enhance the dissemination of |
| | effective and efficient | information on various government programs. |
| | dissemination of information on | A notable endeavor is the National AI Portal of |
| | various government initiatives and | India, known as INDIAai, launched in May |
| | the platform will also have the | 2020. This portal serves as a comprehensive |
| | facility for multilingual translation | resource for AI-related developments, offering |
| | of contents for an effective | articles, news, case studies, and educational |
| | outreach to the masses across the | opportunities to inform citizens about |
| | country and other initiatives | government initiatives and advancements in |
| | included: Digital India Bhashini, a | AI. |
| | language translation platform; | |
| | BharatGen, the world's first | |
| | government-funded multimodal | |
| | large language model, the Sarvam- | |
| | 1 AI LLM; Chitralekha, an open- source video transcription | |
| | source video transcription platform and the multilingual AI | |
| | system Everest 1.0, which caters to | |
| | various Indian languages; and; | |
| | if so, the details thereof and the | a. Digital India Bhashini- Description: A |
| 2. | way in which these are useful to all | language translation platform under the |
| | the people along with the funds | National Language Translation Mission to |
| | sanctioned and spent for the | enable real-time translations across Indian |
| | purpose till date? | languages. |
| | purpose un auto | - Benefits: Helps citizens access digital |
| | | services in their native languages, reducing |
| | | language barriers. |
| | | |
| | | b. BharatGen- Description: An open-source, |
| | | multimodal, multilingual, India-centric |
| | | foundation model launched in 2024. |
| | | - Benefits: Reduces reliance on foreign AI |



NATIONAL INSTITUTE OF TECHNOLOGY SRINAGAR

(An autonomous Institute of National Importance under the aegis of Ministry of Education, Govt. of India)

हजरतबल, श्रीनगर,जम्मू-कश्मीर, 190006,भारत Hazratbal, Srinagar Jammu and Kashmir, 190006, INDIA

languages

models and supports local language AI applications. c. Sarvam-1 AI LLM- Description: A large language model developed under BharatGen to support AI applications in multiple Indian languages. - Benefits: Enhances AI-driven services in education, healthcare, and customer service. d. Chitralekha- Description: An open-source video transcription platform to transcribe and translate video content into multiple Indian languages. - Benefits: Improves accessibility of video content, aiding non-native speakers and the hearing impaired. e. Everest 1.0- Description: A multilingual AI system designed to support various Indian for seamless communication. languages - Benefits: Promotes digital inclusivity by

enabling AI-driven communication across

With regards,



NATIONAL INSTITUTE OF TECHNOLOGY SRINAGAR

(An autonomous Institute of National Importance under the aegis of Ministry of Education, Govt. of India)

हजरतबल, श्रीनगर,जम्मू-कश्मीर, 190006,भारत Hazratbal, Srinagar Jammu and Kashmir, 190006, INDIA

Technical Section - III (NITs Desk), Department of Higher Education, Ministry of Education (Shiksha Mantralaya), Government of India, Room No. 435, C - Wing, Shastri Bhawan, New Delhi - 110115

Subject: Provisionally Admitted Rajya Sabha Starred Question Diary No. 1367 to be answered on

12/03/2025 regarding "Mentorship and Collaboration Between Established and Newly

Formed Institutions" -reg

Sir,

This has reference to an email dated Mar 5, 2025, received from **NITs Division of MoE** regarding the above-cited subject. In this regard, the required information pertaining to NIT Srinagar is as under:

| S. No. | Information Sought | Reply |
|--------|--|--|
| 2. | Whether the Government has initiated mentorship programs for older to guide newer IITs/NITs/IISERs, and if so, the details; Whether reputed Central Universities are encouraged to mentor newly established Central/State | Yes, the Government has initiated mentorship programs to support the development of newly established Indian Institutes of Technology (IITs), National Institutes of Technology (NITs), and Indian Institutes of Science Education and Research (IISERs). Established IITs have been designated as mentor institutes for newly established IITs to provide guidance in academic curriculum development, faculty recruitment, and infrastructure planning. Similarly, NITs and IISERs follow a mentorship model where older institutions assist newer ones in research collaborations, faculty training, and governance frameworks. The Ministry of Education, through initiatives such as the Institute of Eminence (IoE) scheme and HEFA (Higher Education Financing Agency), facilitates resource sharing and infrastructure development. Yes, the Government encourages reputed Central Universities to mentor newly established Central and State Universities. The Ek Bharat Shreshtha Bharat program fosters institutional partnerships for knowledge exchange. The National Education Policy (NEP) 2020 emphasizes interdisciplinary collaboration and resource-sharing between |
| 3. | Universities; The steps taken to | institutions of varying capacities. The UGC (University Grants Commission) and the MHRD (now MoE) have formulated policies where established Central Universities extend academic and administrative support to newer universities. Collaborative programs such as faculty exchange, joint research projects, and infrastructure sharing are promoted under various government schemes. The Government has taken multiple steps to promote collaboration |
| J. | foster knowledge sharing, resource pooling, and collaborative projects among these institutions? | among higher education institutions, including: HECI (Higher Education Commission of India): A restructured regulatory body to enhance coordination between institutions. Digital Initiatives: Platforms like SWAYAM, National Digital Library, and Virtual Labs facilitate shared learning resources. Research Collaborations: Schemes like IMPRESS, SPARC, STRIDE, and PMRF encourage inter-institutional research projects. |



NATIONAL INSTITUTE OF TECHNOLOGY SRINAGAR

(An autonomous Institute of National Importance under the aegis of Ministry of Education, Govt. of India)

हजरतबल, श्रीनगर,जम्मू-कश्मीर, 190006,भारत Hazratbal, Srinagar Jammu and Kashmir, 190006, INDIA

| • Hub-and-Spoke Model: Centers of Excellence in reputed |
|--|
| institutions act as hubs for mentoring and collaborating with |
| newer institutions. |
| • Funding and Infrastructure Support: Programs such as RUSA |
| (Rashtriya Uchchatar Shiksha Abhiyan) provide financial |
| assistance to strengthen newly established universities. |
| • National Knowledge Network (NKN): A high-speed network to |
| connect universities, research institutions, and libraries for |
| seamless data sharing and collaborative research. |
| |
| • iSTEM (Indian Science, Technology, and Engineering |
| • 181EM (Indian Science, Technology, and Engineering Facilities Map): A national portal that enables researchers and |
| |
| Facilities Map): A national portal that enables researchers and |
| Facilities Map): A national portal that enables researchers and institutions to access and share scientific resources, high-end |
| Facilities Map): A national portal that enables researchers and institutions to access and share scientific resources, high-end equipment, and infrastructure. |
| Facilities Map): A national portal that enables researchers and institutions to access and share scientific resources, high-end equipment, and infrastructure. STEM (Science, Technology, Engineering, and Mathematics) |
| Facilities Map): A national portal that enables researchers and institutions to access and share scientific resources, high-end equipment, and infrastructure. STEM (Science, Technology, Engineering, and Mathematics) Initiatives: Various programs under DST (Department of Science |
| Facilities Map): A national portal that enables researchers and institutions to access and share scientific resources, high-end equipment, and infrastructure. STEM (Science, Technology, Engineering, and Mathematics) Initiatives: Various programs under DST (Department of Science & Technology) and SERB (Science and Engineering Research |
| Facilities Map): A national portal that enables researchers and institutions to access and share scientific resources, high-end equipment, and infrastructure. STEM (Science, Technology, Engineering, and Mathematics) Initiatives: Various programs under DST (Department of Science & Technology) and SERB (Science and Engineering Research Board) promote collaborative STEM research, innovation, and |

education by leveraging the expertise and resources of well-

established institutions to uplift newly formed ones.

With regards,

| s Division |
|---|
| rs of Excellence in University |
| ellence established in NIT/IIEST |
| search Facility (CRF) and Institute Innovation Council, E-cell & Start- |
| |
| |
| icial Intelligence, Urban Planning & Design) |
| , Centre of Excellence in Advanced Materials, Centre of Excellence in ive Technology (BEAT), Centre of Excellence in Advanced Research on ence in Research on Environment and Water (CREW), Centre of t Systems(IoTIS), Central Research Facility (CRF), Central Laboratory |
| ance Building Materials & Sustainable Development" has been Ultratech Cement and all the financial expenditure was borne by |
| e Safety of Dams, MNIT Jaipur Established by the Ministry of Jal Shakti |
|) VLSI Design and Technology |
| |
| at NIT Kurukshetra namely "Siemens Centre of Excellence". |
| of Excellence ice ilient Communities and Settlements (RCS) etic Compliance-Interference) TEQUIP 1.2.1) ation Centre (BETIC) (including EV) Agriculture |
| |
| is in the planning stage. |
| ogramme setup) at NIT Rourkela. |
| ications, Centre of excellance on sustainbale technology for energy |
| |
| Centre of Excellence on 'Water Resources and Flood Management' ed TEQIP-II project in the country and monitored by NPIU (National Ainistry of Education, Govt. of India |
| e for Systems Design, Centre for Sustainability Engineering, Centre for ns Centre of Excellence |
| ion Science, Manufacturing, Advance Manufactuing, Transport Engg, Istion and Emission, Electronic System Design & Emergency) |
| ed in areas AI, ML, hydrogen, smart grid etc |
| |
| eas of Robotics, AI and IOT and Ultra Tech Cement |
| |
| |
| |
| |
| 5, National Instruments & Intel) |
| |
| |
| |
| |
| · 2 (Robotics, AI, IoT by PHN Technology Pvt Itd (2025) and Ultra tech Cement Ltd (2024) Ar |
| |

| LSUQ D.No. 2994 dated 10-02-2025 (NITs Division) | | | | | |
|--|---------------------------|---|----|-------|--|
| SI. No. | Name of NITs | Total Number of Belonging to Scheduled Castes and Scheduled Tribes have Not Found Suitable (NFS) for the post in teaching staff in NITs and IIEST- Shibpur during the last ten years. | | Total | Remarks |
| | | sc | ST | | |
| 1 | NIT- Agartala | 0 | 0 | 0 | |
| 2 | NIT- Allahabad | 0 | 0 | 0 | |
| 3 | NIT- Bhopal | 64 | 8 | 72 | During last two recruitment drives. |
| 4 | NIT- Calicut | 0 | 0 | 0 | |
| 5 | NIT-Durgapur | 0 | 0 | 0 | |
| 6 | NIT- Hamirpur | 0 | 0 | 0 | |
| 7 | NIT- Jaipur | 0 | 0 | 0 | |
| 8 | NIT- Jalandhar | 0 | 0 | 0 | |
| 9 | NIT- Jamshedpur | 2 | 3 | 5 | |
| 10 | NIT-Kurukeshtra | 3 | 0 | 3 | |
| 11 | VNIT- Nagpur | 0 | 0 | 0 | |
| 12 | NIT- Patna | 0 | 0 | 0 | |
| 13 | NIT- Raipur | 0 | 0 | 0 | |
| 14 | NIT-Rourkela | 0 | 0 | 0 | |
| 15 | NIT- Silchar | 0 | 0 | 0 | |
| 16 | NIT- Srinagar | 3 | 2 | 5 | |
| 17 | NIT- Surat | 6 | 4 | 10 | |
| 18 | NIT- Surathkal | 0 | 0 | 0 | |
| 19 | NIT- Tiruchirappalli | 2 | 1 | 3 | The non selection is based on the recommendation of selection committee upon the performance of the candidate and not due to delibrate action. |
| 20 | NIT-Warangal | 0 | 0 | 0 | |
| 21 | NIT- Arunachal Pradesh | 0 | 0 | 0 | |
| 22 | NIT- Delhi | 0 | 0 | 0 | |
| 23 | NIT-Goa | 0 | 0 | 0 | |
| 24 | NIT-Manipur | 0 | 0 | 0 | |
| 25 | NIT-Meghalaya | 0 | 0 | 0 | |
| 26 | NIT- Mizoram | 0 | 0 | 0 | |
| 27 | NIT- Nagaland | 0 | 0 | 0 | |
| 28 | NIT-Puducherry | 0 | 1 | 1 | |
| 29 | NIT- Sikkim | 0 | 0 | 0 | |
| 30 | NIT- Uttarakhand | 0 | 0 | 0 | |
| 31 | NIT- Andhra Pradesh | 0 | 0 | 0 | |
| 32 | IIEST Shibpur | 0 | 0 | 0 | |
| Total | | 80 | 19 | 99 | |



NATIONAL INSTITUTE OF TECHNOLOGY SRINAGAR

(An autonomous Institute of National Importance under the aegis of Ministry of Education, Govt. of India)

हजरतबल, श्रीनगर,जम्मू-कश्मीर, 190006,भारत Hazratbal, Srinagar Jammu and Kashmir, 190006, INDIA

Technical Section - III (NITs Desk), Department of Higher Education, Ministry of Education (Shiksha Mantralaya), Government of India, Room No.435, C - Wing, Shastri Bhawan, New Delhi - 110115

Subject: Provisionally Admitted Lok Sabha Starred Question Diary No. 2624 to be answered on 10/02/2025 regarding "Prime Minister's Research Fellowship"

Sir,

This has reference to email dated Wed, 31 Jan, 2025, received from **NITs Division of MoE** regarding inputs on LSSQ-2624 for 10.02.2025. In this regard, required information pertaining to NIT Srinagar is as under:

| Information sought | Reply |
|---|---|
| a) The details of the current of Prime | NIT Srinagar is not eligible for the Prime |
| Minister's Research Fellowship (PMRF), | Minister's Research Fellowship (PMRF) as it is |
| including the number of fellowship | not included in the list of Granting Institutes |
| awarded during the last three years; | and Coordinating Institutions. |
| b) The criteria and process for selecting the | Not Applicable |
| candidates; and | Not Applicable |
| c) The total funds allocated and utilised for | |
| the PMRF scheme during the last three | Not Applicable |
| years? | |

With regards,



NATIONAL INSTITUTE OF TECHNOLOGY SRINAGAR

(An autonomous Institute of National Importance under the aegis of Ministry of Education, Govt. of India)

हजरतबल, श्रीनगर,जम्मू-कश्मीर, 190006,भारत Hazratbal, Srinagar Jammu and Kashmir, 190006, INDIA

Technical Section - III (NITs Desk), Department of Higher Education, Ministry of Education (Shiksha Mantralaya), Government of India, Room No. 435, C - Wing, Shastri Bhawan, New Delhi - 110115

Subject: Inputs for Lok Sabha Unstarred Question No. 3390 for 16.12.2024-reg

Sir,

This has reference to an email dated Thu, Dec 12, 2024, received from **NITs Division of MoE** regarding the above-cited subject. In this regard, the required information pertaining to NIT Srinagar is as under:

| S. No. | Information Sought | Reply | |
|--------|---|--|--|
| 1. | The total number of Ph.D seats available across the country and whether the Government has any data on the enrolment of Ph.D students, State-wise. | NIT Srinagar has 432 approved Institute Fellowship seats for its Ph.D. Programme. Out of these, 362 seats are currently filled, while the remaining 70 seats are vacant. Additionally, NIT Srinagar maintains state-wise data on the enrolment of students in the Ph.D. Programme. | |
| 2. | The current expenditure on research in social sciences and the manner in which it is compared with expenditure on research in other fields | NA | |
| 3. | The average stipend provided to Ph.D students across the country and the manner in which it is compared with the stipend offered to Ph.D scholars in developed countries like the United States, Germany and China; and | The average stipend provided to Ph.D students at NIT Srinagar is as follows: For Junior Research Fellows: - Rs. 43,660/- For Senior Research Fellows: - Rs. 49,560/- | |
| 4. | Whether the Government has any plans to increase the number of Ph.D seats, particularly in underrepresented fields like social sciences and improve financial support for scholars to promote high-quality research? | At present, NIT Srinagar does not have any plans to increase the number of Ph.D. seats | |

With regards,



NATIONAL INSTITUTE OF TECHNOLOGY SRINAGAR

(An autonomous Institute of National Importance under the aegis of Ministry of Education, Govt. of India)

हजरतबल, श्रीनगर,जम्मू-कश्मीर, 190006,भारत Hazratbal, Srinagar Jammu and Kashmir, 190006, INDIA

Technical Section - III (NITs Desk), Department of Higher Education, Ministry of Education (Shiksha Mantralaya), Government of India, Room No. 435, C - Wing, Shastri Bhawan, New Delhi - 110115

Subject: Inputs for Lok Sabha Unstarred Question No. 3390 for 16.12.2024-reg

Sir,

This has reference to an email dated Thu, Dec 12, 2024, received from **NITs Division of MoE** regarding the above-cited subject. In this regard, the required information pertaining to NIT Srinagar is as under:

| S. No. | Information Sought | Reply | |
|--------|---|--|--|
| 1. | The total number of Ph.D seats available across the country and whether the Government has any data on the enrolment of Ph.D students, State-wise. | NIT Srinagar has 432 approved Institute Fellowship seats for its Ph.D. Programme. Out of these, 362 seats are currently filled, while the remaining 70 seats are vacant. Additionally, NIT Srinagar maintains state-wise data on the enrolment of students in the Ph.D. Programme. | |
| 2. | The current expenditure on research in social sciences and the manner in which it is compared with expenditure on research in other fields | NA | |
| 3. | The average stipend provided to Ph.D students across the country and the manner in which it is compared with the stipend offered to Ph.D scholars in developed countries like the United States, Germany and China; and | The average stipend provided to Ph.D students at NIT Srinagar is as follows: For Junior Research Fellows: - Rs. 43,660/- For Senior Research Fellows: - Rs. 49,560/- | |
| 4. | Whether the Government has any plans to increase the number of Ph.D seats, particularly in underrepresented fields like social sciences and improve financial support for scholars to promote high-quality research? | At present, NIT Srinagar does not have any plans to increase the number of Ph.D. seats | |

With regards,



NATIONAL INSTITUTE OF TECHNOLOGY SRINAGAR

(An autonomous Institute of National Importance under the aegis of Ministry of Education, Govt. of India)

हजरतबल, श्रीनगर,जम्मू-कश्मीर, 190006,भारत Hazratbal, Srinagar Jammu and Kashmir, 190006, INDIA

Technical Section - III (NITs Desk), Department of Higher Education, Ministry of Education (Shiksha Mantralaya), Government of India, Room No.435, C - Wing, Shastri Bhawan, New Delhi - 110115

Subject: Inputs regarding Lok Sabha Starred Question Diary No. 9110 for 16.12.2024 regarding 'Assistance for SCs & EWS Students for Education' Sir,

This has reference to email dated Wed, 11 Dec, 2024, received from **NITs Division of MoE** regarding inputs on LSUQ-9110 for 16.12.2024. In this regard, required information pertaining to NIT Srinagar is as under:

| Information sought | Reply |
|---|--|
| The details of the steps taken/ being taken by the Union Government to provide assistance for education and welfare of students belonging to Scheduled Castes and economically weaker section along with the outcome thereof; | The Union Government has implemented the following steps to support Scheduled Castes (SCs) and Economically Weaker Sections (EWS) students: Scholarships and Financial Aid: Pre-Matric, Post-Matric scholarships, Top-Class Education Scheme, and National Fellowships for SC students; fee waivers and 10% EWS reservation in higher education. Digital Learning: Free resources via SWAYAM platforms. Reservation: 15% for SCs and 10% for EWS in central institutions. Outcomes: Improved enrolment, reduced dropouts, and socio-economic upliftment for SC and EWS communities |
| The details of challenges being faced by the Government in providing comprehensive educational assistance to students particularly in students belonging to economically weaker sections in the country especially in Baliya Parliamentary Constituency along with opportunities thereof, | Not Applicable |
| The schemes proposed to be launched by the Government for the overall development of students in the country particularly in students belonging to economically weaker section of the society especially in Uttar Pradesh; and | Not Applicable |
| If so, the details thereof | Not Applicable |

With regards,



NATIONAL INSTITUTE OF TECHNOLOGY SRINAGAR

(An autonomous Institute of National Importance under the aegis of Ministry of Education, Govt. of India)

हजरतबल, श्रीनगर,जम्मू-कश्मीर, 190006,भारत Hazratbal, Srinagar Jammu and Kashmir, 190006, INDIA

Technical Section - III (NITs Desk), Department of Higher Education, Ministry of Education (Shiksha Mantralaya), Government of India, Room No.435, C - Wing, Shastri Bhawan, New Delhi - 110115

Subject: Lok Sabha Provisionally Admitted Unstarred Question Dy. No. 9095 for 16.12.2024-inputs regarding.

Sir,

This has reference to email dated Tue, 10 Dec, 2024, received from **NITs Division of MoE** regarding inputs on LSUQ-9095 for 16.12.2024. In this regard, required information pertaining to NIT Srinagar is as under:

| Information sought | Reply |
|--|---|
| (a) whether the Government is aware that there is a significant shortage of teachers in higher | Fresh faculty positions have been sanctioned in the Institute in the year 2024 on the basis of |
| and technical education institutions across the country including Tamil Nadu, if so, the details thereof; | student strength and the recruitment process shall be initiated soon which shall address the shortage of teaching staff in the Institute. |
| (b) the current teacher-to-student ratio in Higher and Technical Education Institutions and the manner in which it compare to global standards;(c) the details of the data on vacant teaching | The Student-Faculty ratio in NIT Srinagar shall be 12:1 after filling up the vacant faculty positions including 144 newly created positions in the year 2024. 191 faculty positions are currently vacant in the |
| posts in central universities, IITs, NITs, and other technical institutions, State-wise and institution-wise; | Institute which includes 144 newly created faculty positions in the year 2024. The recruitment process for filling up vacancies shall be initiated once the regular Director joins the Institute. |
| (d) the manner in which the shortage of teachers has affected the quality of education and research in higher and technical education institutions; | The shortage of teachers definitely has an impact on the quality of education and research. However, the Institute compensates the shortage of faculty staff by engaging Temporary Faculty / Guest Faculty which helps to minimize the impact on quality of education and research. |
| (e) whether the teacher shortage has impacted the accreditation or ranking of institutions at the national or international level, if so, the details thereof, and | The shortage of teaching staff has an impact on the accreditation / ranking of institutions both at the national or international level as Student Faculty Ratio is a major parameter in ranking. However, engagement of Temporary Faculty minimizes the impact on ranking of Institutes. |



NATIONAL INSTITUTE OF TECHNOLOGY SRINAGAR

(An autonomous Institute of National Importance under the aegis of Ministry of Education, Govt. of India)

हजरतबल, श्रीनगर,जम्मू-कश्मीर, 190006,भारत Hazratbal, Srinagar Jammu and Kashmir, 190006, INDIA

(f) whether the Government has introduced any incentives to attract qualified professionals to teaching positions in higher and technical education institutions, if so, the details thereof?

The Government has implemented various initiatives to attract qualified professionals to teaching positions in higher and technical education institutions. These initiatives include:

- Financial Incentives are provided to the faculty members for publication of papers etc.
- Cumulative Professional Development Allowance is provided to the faculty for research and professional development.
- The faculty have pay scales and grade pay structures, which are typically higher than those of non-academic staff.

With regards,



NATIONAL INSTITUTE OF TECHNOLOGY SRINAGAR

(An autonomous Institute of National Importance under the aegis of Ministry of Education, Govt. of India)

हजरतबल, श्रीनगर,जम्मू-कश्मीर, 190006,भारत Hazratbal, Srinagar Jammu and Kashmir, 190006, INDIA

Technical Section - III (NITs Desk), Department of Higher Education, Ministry of Education (Shiksha Mantralaya), Government of India, Room No.435, C - Wing, Shastri Bhawan, New Delhi - 110115

Subject: Lok Sabha provisionally Admitted Unstarred Question Dy. No. 8922 for 16.12.2024-for inputs regarding

Sir,

This has reference to email dated Tue, 10 Dec, 2024, received from **NITs Division of MoE** regarding inputs on LSUQ-8922 for 16.12.2024. In this regard, required information pertaining to NIT Srinagar is as under:

| Information sought | Donly |
|--|---|
| Information sought | Reply |
| (a) Whether any IITs, IISc, IISERS, IIMs, NITS, IIESTS, ISI, IIITs, or other Government funded institutions have conducted recruitment for Assistant Professors, Associate Professors, and Professors for Persons with Disabilities (PWD)-General categories as per the Right of Person with Disability (RPwD) Act, 2016, and if so, the details of the applications received and selected candidates; | One Faculty Position has been filled in Institute under PwD-General category amongst 02 applications received during the last recruitment drive. |
| (b) whether any results under PwD-General have been undeclared for over a year, if so, the expected date of declaring results and the reasons for the delay; | NIT Srinagar does not have any undeclared result for faculty / non-faculty recruitment under PwD-General category. |
| (c) whether institutions have submitted roster- wise faculty vacancies under the disability category to the Government; | NIT Srinagar floats advertisement notices wherein reservation roster is followed in letter and spirit. |
| (d) the institutions which followed the Government specified qualifications and provide equal opportunity to PwD candidates; | NIT Srinagar follows the norms set by the Government with respect to qualification and reservation which ensures equal opportunity to PwD candidates. |
| (e) whether the Government has taken any action to ensure equal opportunities for PwD candidates without age discrimination? | The provisions of Rights of Persons with Disabilities Act, 2016 and other norms regarding reservation set by the Government provides reservation to PwD candidates and ensures equal opportunities for PwD candidates including age relaxation. |

With regards,



NATIONAL INSTITUTE OF TECHNOLOGY SRINAGAR

(An autonomous Institute of National Importance under the aegis of Ministry of Education, Govt. of India)

हजरतबल, श्रीनगर,जम्मू-कश्मीर, 190006,भारत Hazratbal, Srinagar Jammu and Kashmir, 190006, INDIA

Technical Section - III (NITs Desk), Department of Higher Education, Ministry of Education (Shiksha Mantralaya), Government of India, Room No. 435, C - Wing, Shastri Bhawan, New Delhi - 110115

Subject: Provisionally Admitted Rajya Sabha Starred/Unstarred Question Diary No. S3637 for 11.12.2024 regarding Security in universities.

Sir,

This has reference to an email dated Mon, 2 Dec 2024, received from **NITs Division of MoE** regarding the above-cited subject. In this regard, the required information pertaining to NIT Srinagar is as under:

| S. No. | Information Sought | Reply |
|--------|--|--|
| 1. | Given the increasing instances of mob violence in university campuses, what steps are being taken to keep university students safe. | Several steps have been taken at NIT Srinagar for the safety of the students, like CCTV monitoring, 24x7 security monitoring, etc. |
| 2. | Whether CCTV and other security installations are being installed. | The institute has implemented a robust CCTV surveillance system, with cameras strategically placed throughout the campus to monitor activities 24/7. |
| 3. | Whether women students are provided with hygienic facilities and security in dorms | The institute prioritizes the health and well-being of its students by maintaining high standards of hygiene in hostels and common areas. To cater to the needs of female students, vending machines have been installed in girls' hostels and washrooms across different departments. All dormitories at NIT Srinagar, for both male and female students, are equipped with 24x7 security personnel. These measures are in place to ensure a safe and secure environment for all residents. |
| 4. | Whether transport facilities to and from campuses are regular, safe and in good condition. | As NIT Srinagar is a fully residential campus, there is no regular need for transport facilities. However, the institute does provide buses for students whenever required, ensuring convenience and support for specific needs. |
| 5. | Whether hostel accommodation for male and female students is manned by 24-hour security personnel. If yes, the details thereof. If not, the reasons therefore. | All hostels on campus are guarded by security personnel who work in shifts to ensure the safety of residents at all times. The boy's hostels, which accommodate approximately 2,400 students, are secured by 11 security posts manned by 33 security personnel working in shifts around the clock. Similarly, the girls' hostel is monitored by a dedicated security post staffed by 10 female security personnel, ensuring 24x7 safety. |

With regards,



NATIONAL INSTITUTE OF TECHNOLOGY SRINAGAR

(An autonomous Institute of National Importance under the aegis of Ministry of Education, Govt. of India)

हजरतबल, श्रीनगर,जम्मू-कश्मीर, 190006,भारत Hazratbal, Srinagar Jammu and Kashmir, 190006, INDIA

Technical Section - III (NITs Desk), Department of Higher Education, Ministry of Education (Shiksha Mantralaya), Government of India, Room No.435, C - Wing, Shastri Bhawan, New Delhi - 110115

Subject: Lok Sabha Unstarred Question Dy. No. 5419 dated 09/12/2024-inputs/information - regarding

Sir,

This has reference to email dated Mon, 02 Dec, 2024, received from **NITs Division of MoE** regarding inputs on LSUQ-5419 for 09.12.2024. In this regard, required information pertaining to NIT Srinagar is as under:

| Information sought | Reply |
|---|--|
| (a) whether the Government has taken steps to | There are measures in place to tackle bias in |
| ensure transparency in faculty recruitment | recruitment processes and ensure transparency. |
| amid allegations of ideological bias, and if so, | Some of the basic measures are given |
| the details thereof; | hereunder: Wider publicity is given to the advertisements issued by the Institute. Ample time is given to the aspirants for filling up the application forms Rules are framed by the NIT Council at National level which are applicable to all 32 NITs. Rules are followed in letter and spirit in scrutinizing of application forms and shortlisting of candidates. Reservation roster is followed in letter and spirit while filling up the vacancies. Interviews are conducted in presence of |
| | SC/ST/OBC observers. |
| (b) whether any recruitment norms have been modified or advertisements revised after release, the specific reasons for such revisions, and their impact on the selection process; | The Recruitment Rules are framed by the NIT Council and issued by the Ministry of Education. |
| (c) whether complaints of political or ideological favouritism in faculty appointments have been investigated, and if not, the reasons therefor for the inaction; and | No such complaint for investigation has been received by the Institute. |



NATIONAL INSTITUTE OF TECHNOLOGY SRINAGAR

(An autonomous Institute of National Importance under the aegis of Ministry of Education, Govt. of India)

हजरतबल, श्रीनगर,जम्मू-कश्मीर, 190006,भारत Hazratbal, Srinagar Jammu and Kashmir, 190006, INDIA

(d) the safeguards in place to prevent bias in faculty recruitment, ensure inclusivity, and uphold academic freedom in Higher Education Institutions?

The safeguards in place to prevent bias in faculty recruitment, ensure inclusivity, and uphold academic freedom in Higher Education Institutions are hereunder:

- Wider publicity is given to the advertisements issued by the Institute.
- Ample time is given to the aspirants for filling up the application forms
- Rules are framed by the NIT Council at National level which are applicable to all 32 NITs.
- Rules are followed in letter and spirit in scrutinizing of application forms and shortlisting of candidates.
- Reservation roster is followed in letter and spirit while filling up the vacancies.
- Interviews are conducted in presence of SC/ST/OBC observers.

With regards,



NATIONAL INSTITUTE OF TECHNOLOGY SRINAGAR

(An autonomous Institute of National Importance under the aegis of Ministry of Education, Govt. of India)

हजरतबल, श्रीनगर,जम्मू-कश्मीर, 190006,भारत Hazratbal, Srinagar Jammu and Kashmir, 190006, INDIA

Technical Section - III (NITs Desk), Department of Higher Education, Ministry of Education (Shiksha Mantralaya), Government of India, Room No.435, C - Wing, Shastri Bhawan, New Delhi - 110115

Subject: Rajya Sabha Provisionally Admitted Question Dy. No. U2737 for answer on 06.12.2024 on "AI and Emerging Technologies group"

Sir,

This has reference to email dated Tue, 26 Nov, 2024, received from **NITs Division of MoE** regarding inputs on RSQ-U2737 for 06.12.2024. In this regard, required information pertaining to NIT Srinagar is as under:

| Information sought | Reply |
|---|--|
| a. Whether government taking any steps to ensure that AI development in India is aligned with global ethical standards, how is the addressing concerns around bias and discrimination in AI algorithms? | Not applicable |
| b. How is government promoting research and development in emerging technologies like quantum computing, blockchain, augmented reality, what are the potential applications of these technologies in various sectors? | The National Education Policy (NEP) 2020 is a key driver for experiential learning, thus, emerging technologies like quantum computing, blockchain, augmented reality in the national curriculum can equip students with knowledge and skills necessary for addressing global challenges which will also result in research and development in the said technologies. The potential applications of these technologies can be: Creating immersive learning experiences for students. Designing advanced materials with superior properties. Developing unbreakable encryption techniques. Enabling secure and transparent financial transactions. Simulating complex molecular interactions to accelerate drug development. Solving complex optimization problems. Tracking the origin and movement of goods to reduce fraud and counterfeiting. |



NATIONAL INSTITUTE OF TECHNOLOGY SRINAGAR

(An autonomous Institute of National Importance under the aegis of Ministry of Education, Govt. of India)

हजरतबल, श्रीनगर,जम्मू-कश्मीर, 190006,भारत Hazratbal, Srinagar Jammu and Kashmir, 190006, INDIA

| | Assisting in surgical procedures and medical training. Streamlining government processes and reducing corruption. |
|--|---|
| c. What initiatives has the government taken to develop AI-powered solutions for social good, such as healthcare, education, environmental sustainability, how is it ensuring that these solutions are accessible to marginalized communities? | Following are some AI-powered solutions for social good such as education: • Personalized learning: AI-powered platforms are being used to tailor education to individual student needs, improving learning outcomes. • Language translation: AI-based language translation tools are being developed to make education accessible to students from diverse linguistic backgrounds. The government is also taking several steps to ensure that AI-powered solutions are accessible to marginalized communities: • Digital literacy: The government is promoting digital literacy programs to equip marginalized communities with the skills to use AI-powered tools. • Infrastructure: The government is investing in digital infrastructure, such as broadband connectivity, to improve access to AI-powered services. • Public-private partnerships: The government is collaborating with private sector companies to develop affordable and accessible AI solutions. |

With regards,



NATIONAL INSTITUTE OF TECHNOLOGY SRINAGAR

(An autonomous Institute of National Importance under the aegis of Ministry of Education, Govt. of India)

हजरतबल, श्रीनगर,जम्मू-कश्मीर, 190006,भारत Hazratbal, Srinagar Jammu and Kashmir, 190006, INDIA

Technical Section - III (NITs Desk), Department of Higher Education, Ministry of Education (Shiksha Mantralaya), Government of India, Room No.435, C - Wing, Shastri Bhawan, New Delhi - 110115

Subject: Rajya Sabha Provisionally admitted Starred Question Dy.No. S3250 for 05.12.2024 regarding "Scientific Literacy and Public Engagement".

Sir,

This has reference to email dated Mon, 25 Nov, 2024, received from **NITs Division of MoE** regarding inputs on RSSQ3250 for 05.12.2024. In this regard, required information pertaining to NIT Srinagar is as under:

| pertaining to NTT Stillagar is as under: | D 1 |
|--|--|
| Information sought | Reply |
| a) What initiatives are being undertaken to enhance scientific literacy among school and college students? | National Education Policy (NEP) 2020 emphasizes on STEM education, critical thinking, and experiential learning to foster scientific temper and enhance scientific literacy among students |
| b) Are there plans to include emerging technologies like AI, blockchain, and genomics in the national curriculum to prepare future generations for new challenges? | The National Education Policy (NEP) 2020 is a key driver for experiential learning, thus, emerging technologies like AI, blockchain, and genomics in the national curriculum can equip students with knowledge and skills necessary for addressing global challenges. |
| c) How is the government ensuring public participation in science-related policy making, especially on issues like climate change, energy, and health? | Academic Institutions often organize public lectures, seminars, and workshops to engage the public in scientific discussions which creates a more inclusive and participatory approach, ensuring that the voices of the public are heard and considered in shaping the Country's scientific future |
| d) Are there plans to collaborate with media and digital platforms to promote accurate and accessible scientific information? | By fostering collaboration with media and digital platforms, it can be ensured that accurate and accessible scientific information reaches a wider audience, thus, promoting scientific literacy and informed decision-making. The government has taken various initiatives in this regard and some of the key initiatives are hereunder: • India Science Channel: This 24/7 science channel, launched by the Department of Science and Technology, aims to disseminate scientific knowledge through engaging programs. |



NATIONAL INSTITUTE OF TECHNOLOGY SRINAGAR

(An autonomous Institute of National Importance under the aegis of Ministry of Education, Govt. of India)

हजरतबल, श्रीनगर,जम्मू-कश्मीर, 190006,भारत Hazratbal, Srinagar Jammu and Kashmir, 190006, INDIA

| Vigyan Prasar: This organization actively |
|---|
| collaborates with various media outlets, |
| including TV, radio, and print media, to |
| produce science-based content. |

With regards,

Reference: Fulfilment of Assurance related to LS SQ 22 dated 4.12.2023

Scholarships/ Fellowships provided to EWS students in M. Phil and PhD during 2019-20 to 2023-24

| Amount in lacs. | | | | Ph | . D | | | | | | | | | M. | Phil | | | | |
|---|-----------------|------------------------|------------------|-----|------------------|-----------------|------------------|-----------------|------------------|-----------------|---------------------|-----------------|------------------|-----------------|------------------|-----------------|------------------|-----------------|------------------|
| | 201 | 9-20 202 | 0-21 | 202 | 1-22 | 202 | 2-23 | 202 | 3-24 | 201 | 9-20 | 202 | 0-21 | 202 | 1-22 | 202 | 2-23 | 202 | 3-24 |
| Name of Higher Education Institution/ Autonomous Body | No. of students | Amount No. of students | Amount disbursed | | Amount disbursed | No. of students | Amount disbursed | No. of students | Amount disbursed | No. of students | Amount disbursed | No. of students | Amount disbursed |
| NIT Srinagar | 3 | 3.24 3 | 12.95 | 4 | 14.02 | 7 | 21.58 | 5 | 27.61 | | | | | | | | | | |
| | | | | | | | | | | | | | | | | | | | |
| | | | | | | | | | | | | | | | | | | | |
| | | | | | | | | | | | | | | | | | | | |
| | | | | | | | | | | | | | | | | | | | |
| | | | | | | | | | | | | | | | | | | | |
| | | | | | | | | | | | | | | | | | | | |
| | | | | | | | | | | | | | | | | | | | |
| | | | | | | | | | | | | | | | | | | | |
| | | | | | | | | | | | | | | | | | | | |
| | | | | | | | | | | | | | | | | | | | |
| | | | | | | | | | | | | | | | | | | | |
| | | | | | | | | | | | | | | | | | | | |
| | | | | | | | | | | | | | | | | | | | |
| | | | | | | | | | | | | | | | | | | | |
| | | | | | | | | | | | | | | | | | | | |
| | | | | | | | | | | | | | | | | | | | |
| | | | | | | | _ | | | | | | | | | | | _ | |

Notes:

UGC and AICTE to provide consolidated information

Higher Education Institutions (University/ IIT/ IISc/ NIT/ IISER/ IIM etc. to provide information for fellowships provided from funds other than UGC and AICTE



NATIONAL INSTITUTE OF TECHNOLOGY SRINAGAR

(An autonomous Institute of National Importance under the aegis of Ministry of Education, Govt. of India)

हजरतबल, श्रीनगर,जम्मू-कश्मीर, 190006,भारत Hazratbal, Srinagar Jammu and Kashmir, 190006, INDIA

Technical Section - III (NITs Desk), Department of Higher Education, Ministry of Education (Shiksha Mantralaya), Government of India, Room No.435, C - Wing, Shastri Bhawan, New Delhi - 110115

Subject: Inputs on Admitted Rajya Sabha Unstarred Question No. 1091 to be answered on 04.12.2024 regarding "Funds for higher education institutions"

Sir,

This has reference to email dated Thu, 28 Nov, 2024, received from **NITs Division of MoE** regarding inputs on RSUQ-1091 for 04.12.2024. In this regard, required information pertaining to NIT Srinagar is as under:

| Information sought | Reply |
|--|--|
| (a) the list of Union Government-funded higher education institutions where student union elections have not been conducted; | NIT Srinagar does not have any Student Union |
| (b) the institutions where student union elections have not been conducted, the reasons for the non-conductance of elections; and | Not applicable |
| (c) what measures has the Ministry implemented to ensure that student union elections are conducted in all higher education institutions funded by the Union Government? | Not applicable |

With regards,



NATIONAL INSTITUTE OF TECHNOLOGY SRINAGAR

(An autonomous Institute of National Importance under the aegis of Ministry of Education, Govt. of India)

हजरतबल, श्रीनगर,जम्मू-कश्मीर, 190006,भारत Hazratbal, Srinagar Jammu and Kashmir, 190006, INDIA

Technical Section - III (NITs Desk), Department of Higher Education, Ministry of Education (Shiksha Mantralaya), Government of India, Room No.435, C - Wing, Shastri Bhawan, New Delhi - 110115

Subject: Lok Sabha Unstarred Question No.100 to be answered on 02.12.2024 regarding Recruitment of PwD categories

Sir,

This has reference to email dated Thu, 28 Nov, 2024, received from **NITs Division of MoE** regarding inputs on LSUQ No. 100 for 02.12.2024. In this regard, required information pertaining to NIT Srinagar is as under:

| Total No. of Faculty Positions Categorie | | Percentage of positions currently filled |
|--|------------------|--|
| Sanctioned | Currently Filled | |
| 13 | 2 | 15% |

With regards,

| | | | | LSSC | No. 2804 da | ated 02-12-2024 | | | | |
|-------------------|---------------------------|----------------------|--|--|------------------|---|--------------|---|---------------|---|
| | | | | | contra | ctual Teachers | G | uest Teachers | Ass | istant Professor |
| SL. No. (1) | Name of NITs (2) | States (3) | Sanctioned Strength of Faculty (4) | Total no. of Permanant faculty members in - position (5) | Total No. (6) | Proportion w.r.t permanent faculty members in position (7)=(6)/(5) | Total (8) | Proportion w.r.t permanent faculty members in position (9)=(8)/(5) | Total (10) | Proportion w.r.t permanent faculty members in position (11)=(10)/(5) |
| 1 | NIT- Agartala | Tripura | 219 | 140 | 71 | 50.7% | 0 | 0.0% | 69 | 49.3% |
| 2 | NIT- Allahabad | Uttar Pradesh | 362 | 248 | 7 | 2.8% | 0 | 0.0% | 106 | 42.7% |
| 3 | NIT- Bhopal | Madhya Pradesh | 355 | 266 | 23 | 8.6% | 0 | 0.0% | 122 | 45.9% |
| 4 | NIT- Calicut | Kerala | 483 | 418 | 11 | 2.6% | 0 | 0.0% | 283 | 67.7% |
| 5 | NIT-Durgapur | West Bengal | 285 | 237 | 0 | 0.0% | 0 | 0.0% | 108 | 45.6% |
| 6 | NIT- Hamirpur | Himachal Pradesh | 261 | 183 | 57 | 31.1% | 0 | 0.0% | 99 | 54.1% |
| 7 | NIT- Jaipur | Rajasthan | 473 | 200 | 78 | 39.0% | 0 | 0.0% | 141 | 70.5% |
| 8 | NIT- Jalandhar | Punjab | 382 | 239 | 37 | 15.5% | 0 | 0.0% | 138 | 57.7% |
| 9 | NIT- Jamshedpur | Jharkhand | 246 | 200 | 7 | 3.5% | 0 | 0.0% | 130 | 65.0% |
| 10 | NIT-Kurukeshtra | Haryana | 298 | 198 | 7 | 3.5% | 2 | 1.0% | 120 | 60.6% |
| 11 | NIT- Nagpur | Maharashtra | 335 | 254 | 2 | 0.8% | 0 | 0.0% | 127 | 50.0% |
| 12 | NIT- Patna | Bihar | 256 | 196 | 2 | 1.0% | 7 | 3.6% | 138 | 70.4% |
| 13 | NIT- Raipur | Chhatisgarh | 266 | 228 | 34 | 14.9% | 0 | 0.0% | 121 | 53.1% |
| 14 | NIT-Rourkela | Orissa | 485 | 380 | 7 | 1.8% | 0 | 0.0% | 206 | 54.2% |
| 15 | NIT- Silchar | Assam | 282 | 238 | 0 | 0.0% | 0 | 0.0% | 145 | 60.9% |
| 16 | NIT- Srinagar | Jammu & Kashmir | 342 | 151 | 26 | 17.2% | 26 | 17.2% | 92 | 60.9% |
| 17 | NIT- Surat | Gujarat | 296 | 238 | 34 | 14.3% | 10 | 4.2% | 104 | 43.7% |
| 18 | NIT- Surathkal | Karnataka | 375 | 274 | 4 | 1.5% | 0 | 0.0% | 82 | 29.9% |
| 19 | NIT- Tiruchirappalli | Tamil Nadu | 393 | 344 | 7 | 2.0% | 7 | 2.0% | 162 | 47.1% |
| 20 | NIT-Warangal | Telangana | 420 | 312 | 7 | 2.2% | 4 | 1.3% | 127 | 40.7% |
| 21 | NIT- Arunachal Pradesh | Arunachal Pradesh | 83 | 48 | 8 | 16.7% | 6 | 12.5% | 31 | 64.6% |
| 22 | NIT- Delhi | Delhi | 87 | 43 | 0 | 0.0% | 3 | 7.0% | 22 | 51.2% |
| 23 | NIT-Goa | Goa | 62 | 35 | 30 | 85.7% | 4 | 11.4% | 12 | 34.3% |
| 24 | NIT-Manipur | Manipur | 87 | 45 | 30 | 66.7% | 3 | 6.7% | 17 | 37.8% |
| 25 | NIT-Meghalaya | Meghalaya | 78 | 63 | 6 | 9.5% | 6 | 9.5% | 41 | 65.1% |
| 26 | NIT- Mizoram | Mizoram | 45 | 33 | 10 | 30.3% | 2 | 6.1% | 20 | 60.6% |
| 27 | NIT- Nagaland | Nagaland | 57 | 38 | 0 | 0.0% | 6 | 15.6% | 24 | 63.2% |
| 28 | NIT-Puducherry | Puducherry | 102 | 63 | 14 | 22.2% | 0 | 0.0% | 48 | 76.2% |
| 29 | NIT- Sikkim | Sikkim | 68 | 38 | 23 | 60.5% | 0 | 0.0% | 24 | 63.2% |
| 30 | NIT- Uttarakhand | Uttarakhand | 86 | 55 | 12 | 21.8% | 0 | 0.0% | 39 | 70.9% |
| 31 | NIT- Andhra Pradesh | Andhra Pradesh | 187 | 52 | 98 | 188.5% | 0 | 0.0% | 49 | 94.2% |
| 32 | IIEST Shibpur | West Bengal | 303 | 214 | 37 | 17.3% | 0 | 0.0% | 77 | 36.0% |
| | Total | | 8059 | 5671 | 689 | 12.1% | 86 | 1.5% | 3024 | 53.3% |

| Name of NIT Years | UG 787 863 868 | Total PG PH.D 167 91 352 53 | Total of PG+UG+ |
|--|-----------------------|--------------------------------|----------------------------|
| SI. No. Name of NIT Years Gen SC ST OBC PWD EWS Total GEN | UG 787 863 868 | PG PH.D | PG+UG+ |
| Si.No. Name of NIT Years Gen SC ST OBC PWD EWS Total Gen S | UG 787 863 868 | PG PH.D | PG+UG+ |
| Control of the cont | 787 863 868 | 167 91 | D PHD |
| 2013-14 431 134 158 115 25 0 863 173 51 26 91 11 0 352 26 4 6 17 0 0 53 2 20 4 0 4 0 0 0 28 2014-15 430 134 163 115 26 0 868 179 49 21 94 9 0 352 20 4 0 4 0 0 0 28 20 10 10 10 10 10 10 10 10 10 10 10 10 10 | 863 868 | | |
| NIT Agartala NI | 868 | | |
| NIT Agartala NIT Agartala | | 352 28 | 1200 |
| NIT Agartala NIT Agartala 2017-18 428 139 160 115 29 0 871 175 46 26 94 11 0 352 26 8 3 14 2 0 53 | 070 | 352 39 | 1269 |
| 2018-19 425 132 159 115 30 0 861 170 45 26 92 19 0 352 29 6 4 16 0 0 55 2019-20 384 143 174 123 31 81 936 175 58 29 110 22 35 429 36 12 2 14 0 0 64 2020-21 424 160 193 138 32 91 1038 138 50 27 98 18 36 367 34 4 2 13 0 2 55 | | 352 81 | |
| 2019-20 384 143 174 123 31 81 936 175 58 29 110 22 35 429 36 12 2 14 0 0 64 2020-21 424 160 193 138 32 91 1038 138 50 27 98 18 36 367 34 4 2 13 0 2 55 | | 352 53 352 55 | _ |
| | 936 | 429 64 | 1429 |
| | | 367 55 367 63 | |
| 2022-23 430 160 199 142 34 99 1064 144 54 27 96 18 28 367 60 18 10 31 4 9 132 | 1064 | 367 132 | 2 1563 |
| 2023-24 421 168 193 141 35 106 1064 138 55 28 94 17 37 367 50 16 8 27 6 7 114 | | 367 114 | |
| Total 5076 1724 2070 1461 354 481 11166 1862 582 298 1091 170 173 4176 437 103 54 200 15 19 828 | 11166 | 4176 828 | 8 16170 |
| SI. No. Name of NIT Years UG PG PHD Total | | Total | Total of PG+UG+ |
| Since Name of Nill Season Seaso | | PG PH.D 662 499 | FHD |
| 2013-14 1808 458 241 712 48 0 3067 295 192 69 185 10 0 751 200 104 63 135 2 0 504 | 3067 | 751 504 | 4 4322 |
| 2014-15 1618 390 238 715 52 0 3013 299 167 58 189 11 0 724 201 99 64 144 6 0 514 201 515 1625 401 216 721 55 0 3018 301 160 47 192 13 0 713 248 104 24 166 6 0 548 | | 724 514 713 548 | |
| 2016-17 1914 478 335 889 67 0 3683 391 165 84 302 22 0 964 55 16 3 21 2 0 97 | | 964 97 | _ |
| 2 Allahabad 2017-18 1544 484 232 875 75 0 3210 559 168 60 218 18 0 1023 57 16 3 24 1 0 101 | | 1023 101 | |
| 2018-19 1914 478 335 889 85 0 3701 386 165 84 302 3 0 940 269 79 12 152 6 0 518 2019-20 1781 512 249 942 104 47 3635 494 166 49 358 16 56 1139 282 78 14 146 1 1 522 | | 940 518 1139 522 | |
| 2020-21 1888 554 279 1021 121 158 4001 603 200 62 410 17 67 1359 282 91 20 163 12 12 580 | | 1359 580 | |
| 2021-22 1554 590 296 1081 134 380 4035 482 189 55 560 20 41 1347 293 105 17 200 13 37 665 2022-23 1752 585 297 1105 154 390 4283 489 184 50 473 19 86 1301 251 83 14 157 11 30 546 | | 1347 665 1301 546 | |
| 2022-23 1752 585 297 1105 154 390 4283 489 184 50 473 19 86 1301 251 83 14 157 11 30 546 2023-24 1627 636 319 1222 198 476 4478 417 171 45 341 18 121 1113 239 97 16 192 13 42 599 | | 1301 546 1113 599 | _ |
| Total 20409 6011 3198 10877 1139 1451 43085 4997 2086 716 3691 175 371 12036 2576 975 312 1632 76 122 5693 | 43085 1 | 12036 5693 | 3 60814 |
| | 1 | Total | Total of |
| Si. No. Name of NIT Years Gen SC ST OBC PWD EWS Total Gen SC ST OBC PWD EWS Total Gen SC ST OBC PWD EWS Total | | PG PH.D | 1110 |
| 2012-13 506 138 70 255 24 0 993 302 84 22 159 12 0 579 79 16 4 15 0 0 114 2013-14 475 138 64 263 25 0 965 322 86 31 183 16 0 638 93 15 2 26 0 0 136 | | 579 114 638 136 | |
| 2014-15 495 129 68 269 49 0 1010 342 85 39 167 15 0 648 97 26 8 36 2 0 169 | | 648 169 | _ |
| 2015-16 472 140 71 281 29 0 993 246 95 35 191 11 0 578 5 0 0 0 0 0 5 2016-17 491 128 65 247 23 0 954 266 81 26 172 8 0 553 17 6 0 12 0 0 35 | | 578 5 553 35 | |
| 2017.18 445 134 73 250 20 0 922 271 71 24 143 1 0 510 37 12 1 18 1 0 69 | | 510 69 | |
| 3 Enopal 2018-19 462 134 69 253 32 0 950 236 76 21 165 4 0 502 20 5 0 5 0 0 30 | 950 | 502 30 | 1482 |
| 2019-20 459 156 81 281 32 52 1061 210 73 17 148 4 16 468 50 16 0 26 2 0 94 2020-21 450 166 85 297 38 108 1144 261 101 28 192 3 65 650 38 29 11 55 3 9 145 | | 468 94 650 145 | |
| 2021-22 384 178 89 332 30 168 1181 226 78 19 144 4 49 520 43 10 2 21 1 6 83 | | 520 83 | _ |
| 2022-23 391 182 89 334 30 171 1197 163 77 15 135 4 49 443 21 10 1 15 1 5 53 2023-24 367 183 86 334 39 207 1216 141 66 24 128 6 50 415 33 18 2 27 0 3 83 | | 443 53 415 83 | |
| 2023-24 367 183 86 334 39 207 1216 141 66 24 128 6 50 415 33 18 2 27 0 3 83 85 180 2 27 0 3 83 180 2 27 0 3 1016 | | 6504 1016 | |
| UG PG PHD | | Total | Total of |
| SI. No. Name of NIT Years Gen SC ST OBC PWD EWS Total Gen SC ST OBC PWD EWS Total | | PG PH.D | PG+UG+ |
| 2012-13 555 138 56 245 24 0 1018 254 65 18 97 7 0 441 72 4 0 39 0 0 1115 | | 441 115 | 5 1574 |
| 2013-14 548 132 56 246 14 0 996 262 62 23 141 0 0 488 57 5 0 37 0 0 999 2014-15 546 135 51 248 24 0 1004 294 74 23 145 0 0 536 95 3 1 18 0 0 117 | | 488 99 536 117 | |
| | | 533 100 | _ |
| 2015-16 531 135 55 232 23 0 976 297 72 18 146 0 0 533 64 11 0 25 0 0 100 | | 556 97 | |
| 2016-17 516 128 53 224 25 0 946 306 74 26 150 0 0 556 63 6 0 28 0 0 97 | 1005 | 589 114 | |
| 2016-17 516 128 53 224 25 0 946 306 74 26 150 0 0 556 63 6 0 28 0 0 97 2017-18 539 135 66 245 20 0 1005 321 77 31 160 0 0 589 64 3 0 46 1 0 114 | 1062 | 536 140 | |
| 4 Reflicut 2016-17 516 128 53 224 25 0 946 306 74 26 150 0 0 556 63 6 0 28 0 0 97 2017-18 539 135 66 245 20 0 1005 321 77 31 160 0 0 589 64 3 0 46 1 0 114 2018-19 568 143 70 248 33 0 1062 294 69 22 147 4 0 536 81 7 0 51 1 0 140 2019-20 579 165 81 287 31 63 1206 302 86 27 162 3 45 625 91 10 0 56 0 0 157 | 1206 | 625 157 | 7 1988 |
| 4 Palicut Calicut Cali | 1206 1321 | 625 157 720 118 | 7 1988 8 2159 |
| 4 Palicut Pali | 1206 1321 1308 | 625 157 | 7 1988 8 2159 6 2147 |

| | Total | | 6685 | 1840 | 850 | 3254 | 330 | 495 | 13454 | 3415 | 913 | 292 | 1815 | 21 | 223 | 6679 | 1223 | 108 | 4 | 499 | 4 | 7 | 1845 | 13454 | 6679 | 1845 | 21978 |
|---------|-------------------------------|---|--|---|---|---|--|--|--|---|---|--|---|---|---|---|---|--|--|--|--|---|---|--|---|--|--|
| OL No. | Name of AUT | W | | | L | JG | | | T-4-1 | | | F | PG | | | T-4-1 | | | P | HD | | | T-4-1 | | Total | | Total of |
| SI. No. | Name of NIT | Years | Gen | sc | ST | ОВС | PWD | EWS | Total | Gen | sc | ST | ОВС | PWD | EWS | Total | Gen | SC | ST | ОВС | PWD | EWS | Total | UG | PG | PH.D | PG+UG+ PHD |
| | | 2012-13 2013-14 | 470 408 | 137 119 | 69 55 | 224 | 0 | 0 | 900 802 | 305 283 | 72 62 | 19 27 | 123 118 | 0 | 0 | 519 490 | 37 40 | 14 10 | 0 | 22 8 | 0 | 0 | 74 58 | 900 802 | 519 490 | 74 58 | 1493 1350 |
| | | 2014-15 | 406 | 119 | 60 | 231 | 0 | 0 | 816 | 264 | 54 | 12 | 111 | - | 0 | 441 | 27 | 18 | 2 | 17 | 0 | 0 | 64 | 816 | 441 | 64 | 1321 |
| | | 2015-16 | 433 | 106 | 50 | 188 | 0 | 0 | 777 | 272 | 74 | 22 | 85 | 0 | 0 | 453 | 36 | 5 | 0 | 18 | 0 | 0 | 59 | 777 | 453 | 59 | 1289 |
| | | 2016-17 | 366 | 108 | 54 | 204 | 0 | 0 | 732 | 211 | 59 | 11 | 106 | 0 | 0 | 387 | 32 | 8 | 1 | 15 | 0 | 0 | 56 | 732 | 387 | 56 | 1175 |
| 5 | Durgapur | 2017-18 2018-19 | 317 349 | 102 111 | 49 56 | 202 226 | 0 | 0 | 670 742 | 158 161 | 45 48 | 12 16 | 91 | 0 | 0 | 306 332 | 34 53 | 8 11 | 3 | 12 18 | 0 | 0 | 57 82 | 670 742 | 306 332 | 57 82 | 1033 1156 |
| | | 2019-20 | 331 | 125 | 64 | 229 | 0 | 33 | 782 | 172 | 48 | 6 | 103 | 0 | 16 | 345 | 73 | 7 | 1 | 14 | 0 | 3 | 98 | 782 | 345 | 98 | 1225 |
| | | 2020-21 | 283 | 137 | 64 | 273 | 0 | 143 | 900 | 187 | 63 | 8 | 146 | 0 | 44 | 448 | 55 | 14 | 2 | 22 | 0 | 6 | 99 | 900 | 448 | 99 | 1447 |
| | | 2021-22 | 287 | 140 | 66 | 270 | 0 | 140 | 903 | 213 | 55 | 9 | 109 | 0 | 37 | 423 | 58 | 12 | 2 | 24 | 0 | 4 | 100 | 903 | 423 | 100 | 1426 |
| | | 2022-23 | 266 275 | 138 135 | 68 | 287 275 | 0 | 133 145 | 892 898 | 147 113 | 53 50 | 9 | 115 | 0 | 29 29 | 353 301 | 66 65 | - 8 - 5 | 2 | 16 13 | 0 | 1 | 93 85 | 892 898 | 353 301 | 93 85 | 1338 1284 |
| | Total | 1020 21 | 4191 | 1477 | 723 | 2829 | 0 | 594 | 9814 | 2486 | 683 | 159 | 1315 | 0 | 155 | 4798 | 576 | 120 | 15 | 199 | 0 | 15 | 925 | 9814 | 4798 | 925 | 15537 |
| | | | | | | | | | | | | | | | | | | | | | | | | | | | Total of |
| SI. No. | Name of NIT | Years | Gen | sc | ST | JG OBC | PWD | EWS | Total | Gen | sc | ST | OBC | PWD | EWS | Total | Gen | SC | ST | HD | PWD | EWS | Total | UG | Total PG | PH.D | PG+UG+ |
| | | 2012-13 | 1010 | 271 | 147 | 467 | 28 | 0 | 1923 | 151 | 45 | 16 | 95 | 0 | 0 | 307 | 142 | 7 | 2 | 4 | 0 | 0 | 155 | 1923 | 307 | 155 | 2385 |
| | | 2013-14 | 1028 | 297 | 151 | 534 | 35 | 0 | 2045 | 188 | 56 | 26 | 115 | 0 | 0 | 385 | 129 | 17 | 2 | 9 | 0 | 0 | 157 | 2045 | 385 | 157 | 2587 |
| | | 2014-15 | 1089 | 326 | 165 | 592 | 39 | 0 | 2211 | 222 | 57 | 20 19 | 110 107 | 0 | 0 | 409 | 112 | 19 | 4 | 13 | 0 | 0 | 148 | 2211 | 409 | 148 | 2768 |
| | | 2015-16 2016-17 | 1145 1211 | 354 366 | 169 178 | 640 671 | 42 28 | 0 | 2350 2454 | 220 196 | 60 | 19 20 | 107 | 0 | 0 | 406 420 | 113 0 | 19 | 0 | 18 | 0 | 0 | 154 0 | 2350 2454 | 406 420 | 154 0 | 2910 2874 |
| 6 | Hamirpur | 2017-18 | 1288 | 388 | 193 | 694 | 43 | 0 | 2606 | 236 | 80 | 16 | 170 | 0 | 0 | 502 | 105 | 21 | 3 | 24 | 0 | 0 | 153 | 2606 | 502 | 153 | 3261 |
| " | Hamirpur | 2018-19 | 1339 | 421 | 209 | 762 | 46 | 0 | 2777 | 260 | 82 | 19 | 157 | 0 | 0 | 518 | 135 | 25 | 6 | 29 | 0 | 0 | 195 | 2777 | 518 | 195 | 3490 |
| | | 2019-20 | 1374 | 454 | 227 | 838 | 50 | 120 | 3063 | 286 | 90 | 25 | 140 | 0 | 14 | 555 | 133 | 38 | 6 | 39 | 0 | 3 | 219 | 3063 | 555 | 219 | 3837 |
| | | 2020-21 | 1360 1404 | 519 559 | 285 277 | 945 962 | 74 | 258 325 | 3441 3604 | 306 337 | 107 108 | 21 16 | 171 164 | 0 | 59 47 | 664 672 | 60 129 | 46 46 | 7 | 54 48 | 0 | 11 | 175 241 | 3441 3604 | 664 672 | 175 241 | 4280 4517 |
| | | 2022-23 | 1380 | 579 | 318 | 1040 | 59 | 484 | 3860 | 335 | 120 | 29 | 142 | 0 | 49 | 675 | 145 | 50 | 11 | 11 | 0 | 14 | 231 | 3860 | 675 | 231 | 4766 |
| | | 2023-24 | 1342 | 608 | 297 | 1116 | 54 | 523 | 3940 | 291 | 147 | 31 | 141 | 1 | 52 | 663 | 124 | 61 | 12 | 55 | 1 | 19 | 272 | 3940 | 663 | 272 | 4875 |
| | Total | | 14970 | 5142 | 2616 | 9261 | 575 | 1710 | 34274 | 3028 | 1020 | 258 | 1648 | 1 | 221 | 6176 | 1327 | 349 | 61 | 304 | 1 | 58 | 2100 | 34274 | 6176 | 2100 | 42550 |
| | | | | | | JG | | | | | | - | PG . | | | | | | D | HD | | | | | | | Total of |
| SI No | Name of NIT | Voore | | | | JG | | | Total | | | | | | | Total | | | | חט | | | Total | | Total | | |
| SI. No. | Name of NIT | Years | Gen | SC | ST | ОВС | PWD | EWS | Total | Gen | SC | ST | ОВС | PWD | EWS | Total | Gen | sc | ST | ОВС | PWD | EWS | Total | UG | PG | PH.D | PG+UG+ PHD |
| SI. No. | Name of NIT | 2012-13 | 393 | 101 | ST 52 | OBC 190 | 15 | 0 | 751 | 199 | 45 | ST 25 | OBC 87 | 0 | 0 | 356 | 78 | 11 | ST 4 | OBC 13 | 1 | 0 | 107 | 751 | PG 356 | 107 | PHD 1214 |
| SI. No. | Name of NIT | | | | ST | ОВС | | | | | | ST | ОВС | | | | | | ST | ОВС | | | | | PG | | PHD |
| SI. No. | Name of NIT | 2012-13 2013-14 2014-15 2015-16 | 393 379 370 357 | 101 99 103 103 | 57 52 53 53 53 | 190 197 203 211 | 15 15 18 17 | 0 0 0 | 751 743 747 741 | 199 245 230 228 | 45 67 71 63 | 25 22 30 30 | 87 121 124 134 | 0 0 2 3 | 0 0 0 | 356 455 457 458 | 78 96 85 81 | 11 9 9 | \$T 4 4 2 0 | 13 25 21 22 | 1 0 0 | 0 0 0 | 107 134 117 109 | 751 743 747 741 | PG 356 455 457 458 | 107 134 117 109 | 1214 1332 1321 1308 |
| SI. No. | Name of NIT | 2012-13 2013-14 2014-15 2015-16 2016-17 | 393 379 370 357 378 | 101 99 103 103 99 | 52 53 53 53 49 | 190 197 203 211 180 | 15 15 18 17 18 | 0 0 0 0 | 751 743 747 741 724 | 199 245 230 228 251 | 45 67 71 63 68 | 25 22 30 30 37 | 0BC 87 121 124 134 109 | 0 0 2 3 3 | 0 0 0 0 | 356 455 457 458 468 | 78 96 85 81 79 | 11 9 9 6 11 | \$T 4 4 2 0 0 0 | 0BC 13 25 21 22 20 | 1 0 0 0 | 0 0 0 0 | 107 134 117 109 110 | 751 743 747 741 724 | PG 356 455 457 458 468 | 107 134 117 109 110 | PHD 1214 1332 1321 1308 1302 |
| Si. No. | Name of NIT Jaipur | 2012-13 2013-14 2014-15 2015-16 | 393 379 370 357 | 101 99 103 103 | 52 53 53 53 53 49 53 | 190 197 203 211 | 15 15 18 17 | 0 0 0 | 751 743 747 741 724 747 | 199 245 230 228 251 272 | 45 67 71 63 68 79 | 25 22 30 30 37 29 | 87 121 124 134 109 145 | 0 0 2 3 | 0 0 0 | 356 455 457 458 | 78 96 85 81 79 68 | 11 9 9 6 11 6 | \$T 4 4 2 0 | 13 25 21 22 | 1 0 0 | 0 0 0 | 107 134 117 109 | 751 743 747 741 | PG 356 455 457 458 468 529 | 107 134 117 109 | PHD 1214 1332 1321 1308 1302 1368 |
| | | 2012-13 2013-14 2014-15 2015-16 2016-17 2017-18 | 393 379 370 357 378 370 | 101 99 103 103 99 106 | 52 53 53 53 49 | 190 197 203 211 180 202 | 15 15 18 17 18 16 | 0 0 0 0 0 | 751 743 747 741 724 | 199 245 230 228 251 | 45 67 71 63 68 | 25 22 30 30 37 | 0BC 87 121 124 134 109 | 0 0 2 3 3 4 | 0 0 0 0 0 | 356 455 457 458 468 529 | 78 96 85 81 79 | 11 9 9 6 11 | 4 4 2 0 0 | 13 25 21 22 20 18 | 1 0 0 0 0 | 0 0 0 0 0 | 107 134 117 109 110 92 | 751 743 747 741 724 747 | PG 356 455 457 458 468 | 107 134 117 109 110 92 | PHD 1214 1332 1321 1308 1302 |
| | | 2012-13 2013-14 2014-15 2015-16 2016-17 2017-18 2018-19 2019-20 2020-21 | 393 379 370 357 378 370 379 343 371 | 101 99 103 103 99 106 111 129 | 52 53 53 53 53 49 53 52 65 | 190 197 203 211 180 202 194 237 232 | 15 15 18 17 18 16 25 27 34 | 0 0 0 0 0 0 0 0 0 99 | 751 743 747 741 724 747 761 900 920 | 199 245 230 228 251 272 285 277 316 | 45 67 71 63 68 79 75 103 | 25 22 30 30 37 29 30 28 | 87 121 124 134 109 145 133 188 | 0 0 2 3 3 4 1 2 | 0 0 0 0 0 0 0 0 55 56 | 356 455 457 458 468 529 524 653 703 | 78 96 85 81 79 68 124 168 133 | 11 9 9 6 11 6 13 8 | ST 4 4 2 0 0 0 5 4 3 | 0BC 13 25 21 22 20 18 37 69 48 | 1 0 0 0 0 0 0 0 0 | 0 0 0 0 0 0 0 0 | 107 134 117 109 110 92 179 249 197 | 751 743 747 741 724 747 761 900 920 | PG 356 455 457 458 468 529 524 653 703 | 107 134 117 109 110 92 179 249 197 | PHD 1214 1332 1321 1308 1302 1368 1464 1802 1820 |
| | | 2012-13 2013-14 2014-15 2015-16 2016-17 2017-18 2018-19 2019-20 2020-21 2021-22 | 393 379 370 357 378 370 379 343 371 361 | 101 99 103 103 99 106 111 129 132 | 52 53 53 53 53 49 53 52 65 66 | 190 197 203 211 180 202 194 237 232 230 | 15 15 18 17 18 16 25 27 34 27 | 0 0 0 0 0 0 0 0 0 0 99 85 | 751 743 747 741 724 747 761 900 920 901 | 199 245 230 228 251 272 285 277 316 331 | 45 67 71 63 68 79 75 103 104 | 25 22 30 30 37 29 30 28 36 34 | 87 121 124 134 109 145 133 188 190 | 0 0 2 3 3 4 1 2 1 | 0 0 0 0 0 0 0 0 55 56 42 | 356 455 457 458 468 529 524 653 703 638 | 78 96 85 81 79 68 124 168 133 | 11 9 9 6 11 6 13 8 13 | ST 4 4 2 0 0 0 5 4 3 5 | 0BC 13 25 21 22 20 18 37 69 48 34 | 1 0 0 0 0 0 0 0 0 | 0 0 0 0 0 0 0 0 0 | 107 134 117 109 110 92 179 249 197 159 | 751 743 747 741 724 747 761 900 920 | PG 356 455 457 458 468 529 524 653 703 638 | 107 134 117 109 110 92 179 249 197 159 | PHD 1214 1332 1321 1308 1302 1368 1464 1802 1820 1698 |
| | | 2012-13 2013-14 2014-15 2015-16 2016-17 2017-18 2018-19 2019-20 2020-21 | 393 379 370 357 378 370 379 343 371 | 101 99 103 103 99 106 111 129 | 52 53 53 53 53 49 53 52 65 | 190 197 203 211 180 202 194 237 232 | 15 15 18 17 18 16 25 27 34 | 0 0 0 0 0 0 0 0 0 99 | 751 743 747 741 724 747 761 900 920 | 199 245 230 228 251 272 285 277 316 | 45 67 71 63 68 79 75 103 | 25 22 30 30 37 29 30 28 | 87 121 124 134 109 145 133 188 | 0 0 2 3 3 4 1 2 | 0 0 0 0 0 0 0 0 55 56 | 356 455 457 458 468 529 524 653 703 | 78 96 85 81 79 68 124 168 | 11 9 9 6 11 6 13 8 | ST 4 4 2 0 0 0 5 4 3 | 0BC 13 25 21 22 20 18 37 69 48 | 1 0 0 0 0 0 0 0 0 | 0 0 0 0 0 0 0 0 | 107 134 117 109 110 92 179 249 197 | 751 743 747 741 724 747 761 900 920 | PG 356 455 457 458 468 529 524 653 703 | 107 134 117 109 110 92 179 249 197 | PHD 1214 1332 1321 1308 1302 1368 1464 1802 1820 |
| | | 2012-13 2013-14 2014-15 2015-16 2016-17 2017-18 2018-19 2019-20 2020-21 2021-22 2022-23 | 393 379 370 357 378 370 379 343 371 361 373 | 101 99 103 103 99 106 111 129 132 132 | 51 52 53 53 53 49 53 52 65 66 67 65 | 190 197 203 211 180 202 194 237 232 230 224 | 15 15 18 17 18 16 25 27 34 27 30 | 0 0 0 0 0 0 0 0 0 99 85 84 83 | 751 743 747 741 724 747 761 900 920 901 906 | 199 245 230 228 251 272 285 277 316 331 266 | 45 67 71 63 68 79 75 103 104 86 | 25 22 30 30 37 29 30 28 36 34 | 87 121 124 134 109 145 133 188 190 145 128 | 0 0 2 3 3 4 1 2 1 0 | 0 0 0 0 0 0 0 0 55 56 42 | 356 455 457 458 468 529 524 653 703 638 565 | 78 96 85 81 79 68 124 168 133 101 50 | 11 9 9 6 11 6 13 8 13 16 22 | ST 4 4 2 0 0 0 5 4 3 5 0 | 0BC 13 25 21 22 20 18 37 69 48 34 37 | 1 0 0 0 0 0 0 0 0 0 | 0 0 0 0 0 0 0 0 0 0 0 | 107 134 117 109 110 92 179 249 197 159 | 751 743 747 741 724 747 761 900 920 901 906 | PG 356 455 457 458 468 529 524 653 703 638 565 | 107 134 117 109 110 92 179 249 197 159 | PHD 1214 1332 1321 1308 1302 1368 1464 1802 1820 1698 1588 |
| 7 | Jaipur Total | 2012-13 2013-14 2014-15 2015-16 2016-17 2017-18 2018-19 2019-20 2020-21 2021-22 2022-23 2023-24 | 393 379 370 357 378 370 379 343 371 361 373 361 | 101 99 103 103 99 106 111 129 132 132 131 | 57 52 53 53 53 49 53 52 65 66 67 65 66 694 | 0BC 190 197 203 211 180 202 194 237 232 230 224 229 | 15 15 18 17 18 16 25 27 34 27 30 26 | 0 0 0 0 0 0 0 0 0 99 85 84 83 83 | 751 743 747 741 724 747 761 900 920 901 906 894 9735 | 199 245 230 228 251 272 285 277 316 331 266 205 | 45 67 71 63 68 79 75 103 104 86 90 66 | 25 22 30 30 37 29 30 28 36 34 34 20 | 0BC 87 121 124 134 109 145 133 188 190 145 128 107 | 0 0 2 3 3 4 1 2 1 0 2 | 0 0 0 0 0 0 0 0 55 56 42 45 33 | 356 455 457 458 468 529 524 653 703 638 565 431 6237 | 78 96 85 81 79 68 124 168 133 101 50 49 | 11 9 9 6 11 6 13 8 13 16 22 | \$T 4 4 2 0 0 0 0 5 4 3 5 0 9 9 36 | 0BC 13 25 21 22 20 18 37 69 48 34 37 25 369 | 1 0 0 0 0 0 0 0 0 0 0 0 | 0 0 0 0 0 0 0 0 0 0 0 0 3 7 | 107 134 117 109 110 92 179 249 197 159 117 102 | 751 743 747 741 724 747 761 900 920 901 906 894 | PG 356 455 457 458 468 529 524 653 703 638 566 431 6237 | 107 134 117 109 110 92 179 249 197 159 117 | PHD 1214 1332 1332 1308 1302 1368 1464 1802 1880 1698 1588 1427 17644 |
| | Jaipur | 2012-13 2013-14 2014-15 2015-16 2016-17 2017-18 2018-19 2019-20 2020-21 2021-22 2022-23 | 393 379 370 357 378 370 379 343 371 361 373 361 | 101 99 103 103 99 106 111 129 132 132 131 | 57 52 53 53 53 49 53 52 65 66 67 65 66 694 | 0BC 190 197 203 211 180 202 194 237 232 230 224 229 | 15 15 18 17 18 16 25 27 34 27 30 26 | 0 0 0 0 0 0 0 0 0 99 85 84 83 83 | 751 743 747 741 724 747 761 900 920 901 906 894 | 199 245 230 228 251 272 285 277 316 331 266 205 | 45 67 71 63 68 79 75 103 104 86 90 66 | 25 22 30 30 37 29 30 28 36 34 34 20 | 0BC 87 121 124 134 109 145 133 188 190 145 128 | 0 0 2 3 3 4 1 2 1 0 2 | 0 0 0 0 0 0 0 0 55 56 42 45 33 | 356 455 457 458 468 529 524 653 703 638 565 431 | 78 96 85 81 79 68 124 168 133 101 50 49 | 11 9 9 6 11 6 13 8 13 16 22 | \$T 4 4 2 0 0 0 0 5 4 3 5 0 9 9 36 | 0BC 13 25 21 22 20 18 37 69 48 34 37 25 | 1 0 0 0 0 0 0 0 0 0 0 0 | 0 0 0 0 0 0 0 0 0 0 0 0 3 7 | 107 134 117 109 110 92 179 249 197 159 117 | 751 743 747 741 724 747 761 900 920 901 906 894 | PG 356 455 457 458 468 529 524 653 703 638 565 431 | 107 134 117 109 110 92 179 249 197 159 117 | 1214 1332 1321 1308 1302 1368 1464 1802 1820 1698 1588 1427 |
| 7 | Jaipur Total | 2012-13 2013-14 2014-15 2015-16 2016-17 2017-18 2018-19 2019-22 2020-21 2021-22 2022-23 2023-24 Years | 393 379 370 357 378 379 343 371 361 373 361 4435 | 101 99 103 103 103 99 106 111 129 132 132 131 129 1375 | 57 52 53 53 53 53 52 65 66 67 65 66 694 | 0BC 190 197 203 211 180 202 194 237 230 224 229 2529 | 15 15 18 17 18 17 18 16 25 27 34 27 30 26 268 | 0 0 0 0 0 0 0 0 0 0 99 85 84 83 83 434 | 751 743 747 741 724 747 761 900 920 901 906 894 9735 | 199 245 230 228 251 272 285 277 316 266 205 3105 | 45 67 71 63 68 79 75 103 104 86 90 66 917 | 25 22 30 30 37 29 30 28 36 34 34 20 355 | 0BC 87 121 124 134 109 145 133 188 190 145 128 107 1611 PG OBC 94 | 0 0 2 3 3 4 1 2 1 0 2 0 18 | 0 0 0 0 0 0 0 0 0 55 56 42 45 33 231 | 356 455 457 458 468 529 524 653 703 638 565 431 6237 | 78 96 85 81 79 68 124 168 133 101 50 49 1112 | 111 9 9 6 111 6 13 8 13 16 22 10 134 | ST 4 4 2 0 0 0 5 4 3 5 0 9 36 | OBC 13 25 21 22 20 18 37 69 48 34 37 25 369 HD OBC 0 | 1 0 0 0 0 0 0 0 0 0 0 0 0 0 1 1 1 1 3 | 0 0 0 0 0 0 0 0 0 0 0 0 3 7 8 18 | 107 134 117 109 110 92 179 249 197 159 117 102 1672 | 751 743 747 741 724 747 761 900 920 901 906 894 9735 | PG 356 455 457 458 468 529 524 653 703 638 565 431 6237 Total PG 367 | 107 134 117 109 110 92 179 249 197 159 117 102 1672 | PHD 1214 1332 1321 1308 1302 1302 1364 1464 1802 1820 1698 1484 17644 Total of PG-PG-PHD 1155 |
| 7 | Jaipur Total | 2012-13 2013-14 2013-14 2014-15 2015-16 2016-17 2017-18 2019-20 2020-21 2020-21 2022-22 2022-23 2023-24 Years 2012-13 2013-14 | 393 379 370 357 378 370 379 343 371 361 4435 | 101 99 103 103 103 99 106 111 129 132 131 129 1375 SC 114 | 57 52 53 53 53 49 53 52 65 66 67 65 66 694 | 0BC 190 197 203 211 180 202 194 237 232 230 224 229 2529 OBC 0BC 205 230 | 15 15 18 17 18 17 18 16 25 27 34 27 30 26 268 | 0 0 0 0 0 0 0 0 0 99 85 84 83 83 434 | 751 743 747 741 724 747 761 900 920 901 906 894 9735 Total 786 876 | 199 245 230 228 251 272 285 277 316 3331 266 205 3105 | 45 67 71 63 68 87 75 103 104 86 90 66 917 | 25 22 30 30 37 29 30 28 36 34 34 20 355 | 0BC 87 121 124 134 109 145 133 188 190 145 128 107 1611 CG OBC 94 94 | 0 0 2 3 3 4 1 2 1 0 2 0 18 | 0 0 0 0 0 0 0 0 55 56 42 45 33 231 | 356 455 457 458 468 529 524 653 703 638 565 431 6237 Total 367 367 | 78 96 85 81 79 68 124 168 133 101 50 49 1112 | 111 9 9 6 111 6 13 8 13 16 22 10 134 | ST 4 4 4 2 0 0 0 5 4 3 5 0 9 36 | 0BC 13 25 21 22 20 18 37 69 48 34 37 25 369 HD 0BC 0 | 1 0 0 0 0 0 0 0 0 0 0 0 1 1 1 1 3 | 0 0 0 0 0 0 0 0 0 0 0 0 0 8 18 | 107 134 117 109 110 92 179 249 197 159 117 102 1672 | 751 743 747 741 724 747 761 900 920 901 906 894 9735 | PG 356 455 455 457 458 468 529 524 663 703 638 565 431 6237 Total PG 367 | 107 134 117 109 110 92 179 249 197 159 117 102 1672 | PHD 1214 1332 1321 1308 1302 1308 1302 1368 1464 1802 1820 1698 1588 1427 17644 Total of PG+UG+ PHD 1155 1260 |
| 7 | Jaipur Total | 2012-13 2013-14 2014-15 2014-15 2017-18 2017-18 2018-19 2019-20 2020-21 2021-22 2022-23 2023-24 Years 2012-13 2013-14 2014-15 | 393 379 370 357 378 370 379 343 361 373 361 4435 Gen 385 429 | 101 99 103 103 103 99 106 111 129 132 132 131 129 1375 | 57 52 53 53 49 53 52 65 66 67 65 66 694 | 0BC 190 197 203 211 180 202 194 237 230 224 229 2529 | 15 15 18 17 18 17 18 16 25 27 34 27 30 26 268 | 0 0 0 0 0 0 0 0 0 0 99 85 84 83 83 434 | 751 743 747 741 724 747 761 900 920 901 906 894 9735 | 199 245 230 228 251 272 285 277 316 266 205 3105 | 45 67 71 63 68 79 75 103 104 86 90 66 917 SC 53 53 | ST 25 22 30 30 37 29 30 34 34 20 355 ST 26 26 26 | 0BC 87 121 124 134 109 145 133 188 190 145 128 107 1611 PG OBC 94 94 | 0 0 2 3 3 4 1 2 1 0 2 0 18 | 0 0 0 0 0 0 0 0 0 55 56 42 45 33 231 | 356 455 457 458 468 529 524 653 703 638 565 431 6237 | 78 96 85 81 79 68 124 168 133 101 50 49 1112 | 111 9 9 6 111 6 13 8 13 16 22 10 134 | ST 4 4 2 0 0 0 5 4 3 5 0 9 36 | OBC 13 25 21 22 20 18 37 69 48 34 37 25 369 HD OBC 0 | 1 0 0 0 0 0 0 0 0 0 0 0 0 0 1 1 1 1 3 | 0 0 0 0 0 0 0 0 0 0 0 0 3 7 8 18 | 107 134 117 109 110 92 179 249 197 159 117 102 1672 | 751 743 747 741 724 747 761 900 920 901 906 894 9735 | PG 356 455 457 458 468 529 524 653 703 638 566 431 6237 Total PG 367 | 107 134 117 109 110 92 179 249 197 159 117 102 1672 | PHD 1214 1332 1321 1308 1302 1368 1464 1802 1820 1898 1588 1427 17644 Total of PG-UG+PHD 1155 1260 1265 |
| 7 | Jaipur Total | 2012-13 2013-14 2013-14 2014-15 2015-16 2016-17 2017-18 2019-20 2020-21 2020-21 2022-22 2022-23 2023-24 Years 2012-13 2013-14 | 393 379 370 357 378 370 379 343 371 361 4435 | 101 99 103 103 103 106 116 111 129 132 132 131 129 1375 SC 114 127 | 57 52 53 53 53 49 53 52 65 66 67 65 66 694 | 0BC 190 197 197 203 211 180 202 194 237 232 232 2529 2529 JG 0BC 205 230 230 | 15 15 18 17 18 16 25 27 30 26 268 | 0 0 0 0 0 0 0 0 99 85 84 83 83 434 EWS | 751 743 747 741 724 747 761 900 901 906 894 9735 Total 786 876 | 199 245 230 228 251 272 285 277 316 331 266 205 3105 Gen 176 | 45 67 71 63 68 87 75 103 104 86 90 66 917 | 25 22 30 30 37 29 30 28 36 34 34 20 355 | 0BC 87 121 124 134 109 145 133 188 190 145 128 107 1611 CG OBC 94 94 | 0 0 2 3 3 4 1 1 0 2 0 18 | 0 0 0 0 0 0 0 55 56 42 45 33 231 | 356 455 457 488 468 529 524 663 703 638 565 431 6237 Total 367 367 | 78 96 85 81 79 68 124 168 133 101 50 49 1112 | 111 9 9 6 111 6 13 8 13 16 22 10 134 | ST 4 4 4 2 0 0 0 5 4 3 5 0 9 36 P ST 0 1 0 | 0BC 13 25 21 22 20 18 37 69 48 34 37 25 369 HD OBC 0 4 | 1 0 0 0 0 0 0 0 0 0 0 0 0 0 0 0 0 0 0 0 | 0 0 0 0 0 0 0 0 0 0 0 0 3 7 8 18 | 107 134 117 109 110 92 179 249 197 159 117 102 1672 | 751 743 747 741 741 724 747 761 900 901 906 894 9735 UG 786 876 | PG 356 455 455 457 458 468 529 524 663 703 638 565 431 6237 Total PG 367 | 107 134 117 109 110 92 179 249 197 159 117 102 1672 PH.D | PHD 1214 1332 1321 1308 1302 1308 1302 1368 1464 1802 1820 1698 1588 1427 17644 Total of PG+UG+ PHD 1155 1260 |
| 7 | Jaipur Total Name of NIT | 2012-13 2013-14 2014-15 2015-16 2016-17 2017-18 2018-19 2019-20 2020-21 2020-21 2022-23 2023-24 Years 2012-13 2013-14 2014-15 2015-16 2016-17 2017-18 | 393 379 370 357 378 370 379 343 371 361 373 361 4435 Gen 385 429 429 385 385 385 385 | 101 99 103 103 99 106 111 129 132 132 131 129 1375 SC 114 127 127 114 114 | 57 52 53 53 53 53 53 52 65 66 67 65 66 694 | OBC 190 197 197 203 211 180 202 194 237 232 230 224 229 2529 JG OBC 230 230 230 206 206 206 | 15 15 18 17 18 16 25 27 34 27 30 26 268 PWD 25 26 26 26 24 24 | 0 0 0 0 0 0 0 0 0 99 85 84 83 434 434 0 0 0 | 751 743 747 741 724 747 761 900 901 906 894 9735 Total 786 876 786 786 786 | 199 245 230 228 251 272 285 277 316 331 266 205 3105 Gen 176 176 176 176 | 45 67 71 63 68 79 75 103 104 86 90 66 917 \$ | 25 22 30 30 37 29 30 28 36 34 34 20 355 FF ST 26 26 26 26 26 26 26 26 26 26 26 26 26 | 0BC 87 124 134 109 145 133 188 190 145 128 107 1611 PG OBC 94 94 94 94 94 94 | 0 0 2 3 3 4 1 2 1 0 0 18 18 18 18 18 18 | 0 0 0 0 0 0 0 0 0 55 56 42 45 33 231 0 0 0 | 356 455 457 458 458 529 524 653 703 638 565 431 6237 Total 367 367 367 | 78 96 85 81 79 68 124 168 133 101 50 49 1112 Gen 1 11 13 30 29 15 | 111 9 9 6 111 6 13 18 13 16 22 10 134 SC 1 1 2 8 8 6 | ST 4 4 4 2 0 0 0 5 4 3 5 0 9 36 ST 0 0 0 0 0 0 0 0 0 0 0 0 0 | OBC 13 25 21 22 20 18 37 69 48 37 25 369 HD OBC 0 4 7 7 9 9 | 1 0 0 0 0 0 0 0 0 0 0 0 0 0 0 0 0 0 0 0 | 0 0 0 0 0 0 0 0 0 0 0 0 3 7 8 18 18 | 107 134 117 109 110 92 179 249 197 159 117 102 1672 Total 2 45 46 30 | 751 743 747 741 724 747 761 900 920 901 894 9735 UG 786 876 876 876 786 786 | PG 356 455 455 458 468 529 524 653 703 638 565 431 6237 Total PG 367 367 367 | 107 134 117 109 110 92 179 249 197 159 117 102 1672 PH.D 2 45 45 46 30 | PHD 1214 1332 1321 1308 1308 1368 1464 1802 1820 1898 1588 1427 1764 Total of PG+UG+ PHD 1155 1260 1265 1198 1199 1183 |
| 7 | Jaipur Total | 2012-13 2013-14 2014-15 2015-16 2016-17 2017-18 2018-19 2019-20 2020-21 2021-22 2022-23 2023-24 Years 2012-13 2013-14 2014-15 2015-16 2016-17 2017-18 2018-19 | 393 379 370 357 378 370 343 371 361 373 361 4435 Gen 385 429 429 385 385 385 385 387 | 101 99 103 99 106 111 129 132 132 132 131 129 1375 SC 114 127 127 114 114 114 114 | 57 52 53 53 53 53 52 65 66 67 65 66 694 | 0BC 190 197 197 203 211 180 202 194 237 232 232 2529 2529 26 0BC 205 230 230 206 206 206 207 | 15 15 18 17 18 16 25 27 34 27 30 26 268 | 0 0 0 0 0 0 0 0 0 99 85 84 83 83 434 0 0 0 0 0 0 0 0 0 0 0 0 0 0 0 0 0 | 751 743 747 741 724 747 761 900 920 901 906 894 9735 Total 786 876 786 786 786 807 | 199 245 230 228 251 272 285 277 316 331 266 205 3105 Gen 176 176 176 176 176 | 45 67 71 63 68 79 75 103 104 86 90 66 917 \$ | 25 22 30 30 37 29 30 28 36 34 20 355 ST 26 26 26 26 26 26 26 26 26 26 26 26 26 | 0BC 87 121 124 134 109 145 133 188 190 145 128 107 1611 0CG 0BC 94 94 94 94 94 94 94 94 | 0 0 0 2 3 3 4 1 1 2 1 0 0 2 0 18 18 18 18 18 18 18 18 | 0 0 0 0 0 0 0 0 0 55 56 42 45 43 33 231 | 356 455 457 458 468 529 524 653 703 638 565 431 6237 Total 367 367 367 367 367 | 78 96 85 81 79 68 124 168 133 101 50 49 1112 Gen 1 11 13 30 29 15 44 | 111 9 9 6 111 6 133 8 13 16 22 10 134 SC 1 1 2 8 8 8 6 6 | ST 4 4 4 2 0 0 0 0 5 5 4 4 3 3 5 5 0 9 9 36 ST 0 1 1 0 0 0 0 0 0 0 0 0 0 0 0 0 0 0 0 | OBC 13 25 21 22 20 18 37 69 48 37 25 369 HD OBC 0 4 7 7 9 9 8 | 1 0 0 0 0 0 0 0 0 0 0 0 0 0 0 0 0 0 0 0 | 0 0 0 0 0 0 0 0 0 0 0 0 0 8 18 18 | 107 134 117 109 110 92 179 249 197 159 117 102 1672 Total 2 17 22 45 46 30 58 | 751 743 747 741 724 747 761 900 920 901 906 894 9735 UG 786 876 786 786 786 807 | PG 356 455 457 458 468 529 653 703 638 565 431 6237 Total PG 367 367 367 367 | 107 134 117 109 110 92 179 249 197 159 117 102 1672 PH.D 2 45 46 30 58 | PHD 1214 1332 1321 1302 1302 1308 1464 1802 1820 1898 1588 1427 17644 Total of PG-UG+PHD 1155 1260 1198 1199 1198 1198 1198 1198 1199 1183 1232 |
| 7 | Jaipur Total Name of NIT | 2012-13 2013-14 2014-15 2015-16 2016-17 2017-18 2018-19 2019-20 2020-21 2021-22 2022-23 2023-24 Years 2012-13 2013-14 2013-15 2015-16 2016-17 2017-18 2018-19 2019-20 | 393 379 370 357 378 370 379 343 371 361 373 361 4435 Gen 385 429 429 385 385 385 385 387 436 | 101 99 103 103 99 106 111 129 132 132 131 129 1375 SC 114 127 114 114 114 114 115 161 | 57 52 53 53 53 53 52 65 66 67 65 66 694 | 0BC 190 197 197 203 211 180 202 194 237 230 224 229 2529 OBC 205 230 230 206 206 206 206 207 291 | 15 15 18 17 18 16 25 27 34 27 30 26 268 PWD 25 26 24 24 40 56 | 0 0 0 0 0 0 0 0 0 99 85 84 83 434 0 0 0 0 0 0 0 0 0 0 0 0 0 0 0 0 0 | 751 743 747 741 724 747 761 900 901 906 894 9735 Total 786 876 876 786 786 807 1133 | 199 245 230 228 251 272 285 267 316 331 266 205 3105 Gen 176 176 176 176 176 176 176 176 176 176 | 45 67 71 63 68 79 75 103 104 86 917 SC 53 53 53 53 53 53 | ST 25 22 30 30 30 37 29 30 28 34 34 20 355 F ST 26 26 26 26 26 26 38 | 0BC 87 121 124 134 109 145 133 188 190 145 128 107 1611 CG 94 94 94 94 94 94 94 | 0 0 2 3 3 4 1 1 0 2 1 0 18 18 18 18 18 18 18 18 18 18 18 18 27 | 0 0 0 0 0 0 0 0 0 55 56 42 45 33 231 | 356 455 457 458 468 529 524 663 703 638 565 431 6237 Total 367 367 367 367 367 367 367 367 | 78 96 85 81 79 68 124 168 133 101 50 49 1112 Gen 1 11 13 30 29 15 44 102 | 111 9 9 6 111 6 13 18 13 16 22 10 134 SC 1 1 2 8 8 8 6 6 6 6 7 8 8 8 8 8 8 8 8 8 8 8 8 8 | ST 4 4 4 2 0 0 0 5 4 3 5 0 9 36 ST 0 0 0 0 0 0 0 0 0 0 0 0 0 | OBC 13 25 21 22 20 18 37 69 48 37 25 369 HD OBC 0 4 7 7 9 9 | 1 0 0 0 0 0 0 0 0 0 0 0 0 0 0 0 0 0 0 0 | 0 0 0 0 0 0 0 0 0 0 0 0 0 3 7 8 18 | 107 134 117 109 110 92 179 249 197 159 117 102 1672 Total 2 17 22 45 46 30 58 175 | 751 743 747 741 724 747 761 900 920 901 906 894 9735 UG 786 876 876 786 786 786 807 1133 | PG 356 455 457 458 468 529 524 653 703 638 565 431 6237 Total PG 367 367 367 367 367 367 534 | 107 134 117 109 110 92 179 249 197 159 117 102 1672 PH.D 2 17 22 45 46 30 58 | PHD 1214 1332 1321 1308 1302 1308 1464 1802 1820 1698 1588 1447 17644 Total of PG+UG+PHD 1155 1260 1198 1199 1183 1232 1842 |
| 7 | Jaipur Total Name of NIT | 2012-13 2013-14 2014-15 2015-16 2016-17 2017-18 2018-19 2019-20 2020-21 2021-22 2022-23 2023-24 Years 2012-13 2013-14 2014-15 2015-16 2016-17 2017-18 2018-19 | 393 379 370 357 378 370 343 371 361 373 361 4435 Gen 385 429 429 385 385 385 385 387 | 101 99 103 99 106 111 129 132 132 132 131 129 1375 SC 114 127 127 114 114 114 114 | 57 52 53 53 53 53 52 65 66 67 65 66 694 | 0BC 190 197 197 203 211 180 202 194 237 232 232 2529 2529 26 0BC 205 230 230 206 206 206 207 | 15 15 18 17 18 16 25 27 34 27 30 26 268 | 0 0 0 0 0 0 0 0 0 99 85 84 83 83 434 0 0 0 0 0 0 0 0 0 0 0 0 0 0 0 0 0 | 751 743 747 741 724 747 761 900 920 901 906 894 9735 Total 786 876 786 786 786 807 | 199 245 230 228 251 272 285 277 316 331 266 205 3105 Gen 176 176 176 176 176 | 45 67 71 63 68 79 75 103 104 86 90 66 917 \$ | 25 22 30 30 37 29 30 28 36 34 20 355 ST 26 26 26 26 26 26 26 26 26 26 26 26 26 | 0BC 87 121 124 134 109 145 133 188 190 145 128 107 1611 0CG 0BC 94 94 94 94 94 94 94 94 | 0 0 0 2 3 3 4 1 1 2 1 0 0 2 0 18 18 18 18 18 18 18 18 | 0 0 0 0 0 0 0 0 0 55 56 42 45 43 33 231 | 356 455 457 458 468 529 524 653 703 638 565 431 6237 Total 367 367 367 367 367 | 78 96 85 81 79 68 124 168 133 101 50 49 1112 Gen 1 11 13 30 29 15 44 | 111 9 9 6 111 6 133 8 13 16 22 10 134 SC 1 1 2 8 8 8 6 6 | ST 4 4 4 2 0 0 0 5 4 3 5 0 9 36 P 1 0 0 0 0 0 2 | OBC 13 25 21 22 20 18 37 69 48 34 37 25 369 HD OBC 0 4 7 9 9 8 8 41 | 1 0 0 0 0 0 0 0 0 0 0 0 0 0 0 0 0 0 0 0 | 0 0 0 0 0 0 0 0 0 0 0 0 0 8 18 18 | 107 134 117 109 110 92 179 249 197 159 117 102 1672 Total 2 17 22 45 46 30 58 | 751 743 747 741 724 747 761 900 920 901 906 894 9735 UG 786 876 786 786 786 807 | PG 356 455 457 458 468 529 653 703 638 565 431 6237 Total PG 367 367 367 367 | 107 134 117 109 110 92 179 249 197 159 117 102 1672 PH.D 2 45 46 30 58 | PHD 1214 1332 1321 1302 1302 1308 1464 1802 1820 1898 1588 1427 17644 Total of PG-UG+PHD 1155 1260 1198 1199 1198 1198 1198 1198 1199 1183 1232 |
| 7 | Jaipur Total Name of NIT | 2012-13 2013-14 2014-15 2015-16 2016-17 2017-18 2018-20 2020-21 2021-22 2022-23 2023-24 Years 2012-13 2013-14 2014-15 2015-16 2016-17 2017-18 2018-20 2020-21 2022-23 | 393 379 370 357 378 370 343 371 361 4435 Gen 385 429 385 385 385 385 385 385 385 385 385 385 | 101 99 103 103 99 106 111 129 132 132 131 129 1375 SC 114 127 114 114 114 114 115 161 160 159 159 | 57 52 53 53 53 53 53 52 65 66 67 65 66 694 57 57 57 58 81 80 79 | OBC 190 197 203 211 180 202 194 237 232 252 252 2529 266 206 206 207 291 288 287 285 | 15 15 18 17 18 16 25 27 34 27 30 26 26 26 26 26 22 24 24 24 24 24 24 25 25 26 25 26 26 25 26 26 26 26 26 26 26 26 26 26 26 26 26 | 0 0 0 0 0 0 0 0 0 99 85 84 83 83 434 0 0 0 0 0 0 0 0 99 85 84 83 83 83 10 0 0 0 0 0 0 0 0 0 0 0 0 0 0 0 0 0 0 | 751 743 747 741 724 747 761 900 920 901 906 894 9735 Total 786 876 876 786 786 786 786 786 786 1133 1122 1117 | 199 245 230 228 251 272 316 331 266 205 3105 Gen 176 176 176 176 176 176 176 205 205 205 | 45 67 71 63 68 79 75 103 104 86 90 66 917 \$\$\$\$53 53 53 53 53 53 66 76 76 | 25 22 30 30 37 29 30 28 36 34 20 355 ST 26 26 26 26 26 26 26 26 38 38 38 38 38 38 | 0BC 87 121 124 134 109 145 133 188 190 145 128 107 1611 0GC 94 94 94 94 94 136 136 136 136 136 136 136 | 0 0 0 2 3 3 4 1 2 1 0 2 0 18 18 18 18 18 18 18 18 18 18 18 27 27 27 | 0 0 0 0 0 0 0 0 0 55 56 42 42 43 33 231 | 356 455 457 458 468 529 524 653 703 638 565 431 6237 Total 367 367 367 367 367 367 367 367 367 367 | 78 96 85 81 79 68 124 168 133 101 50 49 1112 Gen 1 11 13 30 29 15 44 102 35 72 89 | 111 9 9 6 111 6 133 8 13 16 22 10 134 SC 1 1 2 8 8 6 6 13 13 16 22 10 13 13 16 16 17 18 18 18 19 19 19 19 19 19 19 19 19 19 | ST 4 4 2 2 0 0 0 0 5 5 4 4 3 3 5 5 0 9 3 6 ST 0 0 0 0 0 0 0 0 0 0 0 0 0 0 0 0 0 0 | OBC 13 25 21 22 20 18 37 69 48 37 25 369 HD OBC 0 4 7 7 9 8 41 7 17 24 | 1 0 0 0 0 0 0 0 0 0 0 0 0 0 0 0 0 0 0 0 | 0 0 0 0 0 0 0 0 0 0 0 0 0 0 0 0 0 0 0 | 107 134 117 109 110 92 179 159 117 102 1672 Total 2 17 22 45 46 30 30 58 175 53 105 155 | 751 743 747 741 724 747 746 900 920 901 906 894 9735 UG 786 876 786 876 786 887 786 1133 1122 1117 | PG 356 455 457 458 468 529 653 703 638 565 431 6237 Total PG 367 367 367 367 367 367 367 367 367 367 | 107 134 117 109 110 92 179 149 197 159 117 102 1872 PH.D 2 45 46 30 58 175 53 105 176 | PHD 1214 1332 1321 1308 1302 1308 1464 1802 1802 1808 1588 1447 17644 Total of PG-VIG+ PHD 1155 1260 1285 1198 1199 1199 1191 1232 1842 1709 1756 1822 |
| 7 | Total Name of NIT Jalandhar | 2012-13 2013-14 2014-15 2015-16 2016-17 2017-18 2018-19 2019-20 2020-21 2021-22 2022-23 2023-24 Years 2012-13 2013-14 2014-15 2015-16 2016-17 2017-18 2018-19 2019-20 2020-21 2021-22 | 393 379 370 377 378 370 377 379 343 371 361 4435 Gen 385 429 429 385 385 385 385 429 429 429 429 429 429 429 429 429 429 | 101 99 103 103 99 106 111 129 132 132 131 129 1375 SC 114 127 127 114 114 114 115 161 160 159 166 | 57 52 53 53 53 53 53 52 65 66 67 65 66 694 57 57 57 57 57 58 81 80 80 79 | OBC 190 197 197 203 211 180 202 194 237 232 230 224 229 2529 26 206 206 206 206 206 206 207 291 288 287 285 299 | 15 15 18 17 18 16 25 27 34 27 30 26 268 PWD 25 26 24 24 24 24 24 56 56 56 56 | 0 0 0 0 0 0 0 0 0 0 99 85 84 83 434 0 0 0 0 0 0 0 0 0 0 0 0 0 0 0 0 0 | 751 743 747 741 724 747 761 900 901 906 894 9735 Total 786 876 876 786 876 786 1133 1122 1117 1112 | 199 245 230 228 251 272 285 261 277 316 331 266 205 3105 Gen 176 176 176 176 176 205 205 205 205 205 | 45 67 71 63 68 79 75 103 104 86 917 85 53 53 53 53 53 53 76 76 76 | ST 25 22 30 30 37 29 30 28 36 34 34 20 355 ST 26 26 26 26 26 26 26 26 38 38 38 38 38 38 38 38 38 38 38 | 0BC 87 124 134 109 145 133 188 190 145 128 107 1611 176 194 94 94 94 94 136 136 136 136 136 136 136 136 136 136 | 0 0 0 2 3 3 4 1 1 0 2 1 0 18 18 18 18 18 18 18 18 18 18 27 27 27 27 | 0 0 0 0 0 0 0 0 0 55 56 42 45 33 231 0 0 0 0 0 0 0 0 0 0 0 0 0 0 0 0 0 0 0 | 356 455 457 458 468 529 524 653 703 638 565 431 6237 Total 367 367 367 367 367 367 367 367 367 367 | 78 96 85 81 79 68 124 168 133 101 50 49 1112 Gen 1 11 13 30 29 15 44 102 35 72 89 86 | 111 9 9 6 111 6 13 8 13 16 22 10 134 SC 1 1 2 8 8 6 6 1 1 1 1 1 1 1 1 1 1 1 1 1 | ST 4 4 4 2 0 0 0 5 4 3 5 0 9 36 ST 0 0 0 1 1 0 0 0 2 1 1 1 3 3 | OBC 13 25 21 22 20 18 37 69 48 34 37 25 369 HD OBC 0 4 7 7 7 9 9 8 41 7 17 24 30 | 1 0 0 0 0 0 0 0 0 0 0 0 0 0 0 0 0 0 0 0 | 0 0 0 0 0 0 0 0 0 0 0 0 3 7 8 18 | 107 134 117 109 110 92 179 249 197 159 117 102 1672 Total 2 17 22 45 46 30 88 175 53 105 155 173 | 751 743 747 741 724 747 761 900 920 901 906 894 9735 UG 786 876 876 786 786 786 786 1133 1122 1117 1112 | PG 356 457 458 468 459 524 653 703 638 565 431 6237 Total PG 367 367 367 367 367 367 367 367 367 367 | 107 134 117 109 110 92 179 159 117 102 1672 PH.D 2 17 2 2 45 46 30 30 175 53 105 176 173 | PHD 1214 1332 1321 1308 1308 1308 1309 1309 1309 1309 1464 1802 1698 1588 1427 17644 Total of PG+UG+PD 1155 1260 1265 1198 1199 1183 1232 1232 1842 1709 1756 |
| 7 | Jaipur Total Name of NIT | 2012-13 2013-14 2014-15 2015-16 2016-17 2017-18 2018-20 2020-21 2021-22 2022-23 2023-24 Years 2012-13 2013-14 2014-15 2015-16 2016-17 2017-18 2018-20 2020-21 2022-23 | 393 379 370 357 378 370 343 371 361 4435 Gen 385 429 385 385 385 385 385 385 385 385 385 385 | 101 99 103 103 99 106 111 129 132 132 131 129 1375 SC 114 127 114 114 114 114 115 161 160 159 159 | 57 52 53 53 53 53 53 52 65 66 67 65 66 694 57 57 57 58 81 80 79 | OBC 190 197 203 211 180 202 194 237 232 252 252 2529 266 206 206 207 291 288 287 285 | 15 15 18 17 18 16 25 27 34 27 30 26 26 26 26 26 22 24 24 24 24 24 24 25 25 26 25 26 26 25 26 26 26 26 26 26 26 26 26 26 26 26 26 | 0 0 0 0 0 0 0 0 0 99 85 84 83 83 434 0 0 0 0 0 0 0 0 99 85 84 83 83 83 10 0 0 0 0 0 0 0 0 0 0 0 0 0 0 0 0 0 0 | 751 743 747 741 724 747 761 900 920 901 906 894 9735 Total 786 876 876 786 786 786 786 786 786 1133 1122 1117 | 199 245 230 228 251 272 316 331 266 205 3105 Gen 176 176 176 176 176 176 176 205 205 205 | 45 67 71 63 68 79 75 103 104 86 90 66 917 \$\$\$\$53 53 53 53 53 53 66 76 76 | 25 22 30 30 37 29 30 28 36 34 20 355 ST 26 26 26 26 26 26 26 26 38 38 38 38 38 38 | 0BC 87 121 124 134 109 145 133 188 190 145 128 107 1611 0GC 94 94 94 94 94 136 136 136 136 136 136 136 121 121 121 136 136 136 136 136 136 136 136 136 13 | 0 0 0 2 3 3 4 1 2 1 0 2 0 18 18 18 18 18 18 18 18 18 18 18 27 27 27 | 0 0 0 0 0 0 0 0 0 55 56 42 42 43 33 231 | 356 455 457 458 468 529 524 653 703 638 565 431 6237 Total 367 367 367 367 367 367 367 367 367 367 | 78 96 85 81 79 68 124 168 133 101 50 49 1112 Gen 1 11 13 30 29 15 44 102 35 72 89 | 111 9 9 6 111 6 133 8 13 16 22 10 134 SC 1 1 2 8 8 6 6 13 13 16 22 10 13 13 16 16 17 18 18 18 19 19 19 19 19 19 19 19 19 19 | ST 4 4 2 2 0 0 0 0 5 5 4 4 3 3 5 5 0 9 3 6 ST 0 0 0 0 0 0 0 0 0 0 0 0 0 0 0 0 0 0 | OBC 13 25 21 22 20 18 37 69 48 37 25 369 HD OBC 0 4 7 7 9 8 41 7 17 24 | 1 0 0 0 0 0 0 0 0 0 0 0 0 0 0 0 0 0 0 0 | 0 0 0 0 0 0 0 0 0 0 0 0 0 0 0 0 0 0 0 | 107 134 117 109 110 92 179 159 117 102 1672 Total 2 17 22 45 46 30 30 58 175 53 105 155 | 751 743 747 741 724 747 746 900 920 901 906 894 9735 UG 786 876 786 876 786 887 786 1133 1122 1117 | PG 356 455 457 458 468 529 653 703 638 565 431 6237 Total PG 367 367 367 367 367 367 367 367 367 367 | 107 134 117 109 110 92 179 149 197 159 117 102 1872 PH.D 2 45 46 30 58 175 53 105 176 | PHD 1214 1332 1321 1308 1302 1308 1464 1802 1802 1808 1588 1447 17644 Total of PG-VIG+ PHD 1155 1260 1285 1198 1199 1199 1191 1232 1842 1709 1756 1822 |

| 5I. NO. | Name of NII | rears | Gen | sc | ST | ОВС | PWD | EWS | ıotaı | Gen | sc | ST | ОВС | PWD | EWS | ı otaı | Gen | SC | ST | ОВС | PWD | EWS | ı otaı | UG | PG | PH.D | PG+UG+ |
|----------------|----------------------------------|--|---|---|--|---|---|---|--|---|---|---|---|--|--|--|--|---|---|---|---|---|---|--|---|--|---|
| | | 2012-13 | 288 | 88 | 40 | 171 | 2 | 0 | 589 | 91 | 21 | 10 | 55 | 1 | 0 | 178 | 27 | 0 | 1 | 7 | 0 | 0 | 35 | 589 | 178 | 35 | 802 |
| | | 2013-14 | 250 | 84 | 43 | 173 | 9 | 0 | 559 | 88 | 30 | 12 | 67 | 2 | 0 | 199 | 24 | 1 | 0 | 11 | 0 | 0 | 36 | 559 | 199 | 36 | 794 |
| | | 2014-15 | 278 | 87 | 42 | 158 | 11 | 0 | 576 | 93 | 33 | 9 | 65 | 2 | 0 | 202 | 22 | 2 | 2 | 6 | 0 | 0 | 32 | 576 | 202 | 32 | 810 |
| | | 2015-16 | 282 | 85 | 42 | 156 | 7 | 0 | 572 | 160 | 50 | 10 | 94 | 4 | 0 | 318 | 15 | 3 | 1 | 9 | 0 | 0 | 28 | 572 | 318 | 28 | 918 |
| | | 2016-17 | 234 | 88 | 44 | 191 | 12 | 0 | 569 | 219 | 73 | 19 | 158 | 2 | 0 | 471 | 10 | 4 | 0 | 4 | 0 | 0 | 18 | 569 | 471 | 18 | 1058 |
| | | 2017-18 | 273 | 89 | 46 | 171 | 9 | 0 | 588 | 213 | 65 | 23 | 157 | 12 | 0 | 470 | 22 | 2 | 2 | 4 | 0 | 0 | 30 | 588 | 470 | 30 | 1088 |
| 9 | Jamshedpur | 2018-19 | 283 | 96 | 50 | 212 | 9 | 0 | 650 | 243 | 81 | 23 | 136 | 2 | 0 | 485 | 35 | 9 | 4 | 17 | 0 | 0 | 65 | 650 | 485 | 65 | 1200 |
| | | 2019-20 | 247 | 101 | 50 | 208 | 15 | 55 | 676 | 180 | 64 | 10 | 133 | 0 | 20 | 407 | 20 | 13 | 3 | 3 | 0 | 0 | 39 | 676 | 407 | 39 | 1122 |
| | | 2020-21 | 217 | 112 | 55 | 236 | 18 | 110 | 748 | 285 | 77 | 22 | 138 | 0 | 36 | 558 | 17 | 8 | 0 | 15 | 0 | 1 | 41 | 748 | 558 | 41 | 1347 |
| | | 2021-22 | 190 | 111 | 54 | 229 | 27 | 134 | 745 | 184 | 65 | 16 | 145 | 6 | 38 | 454 | 15 | 9 | 1 | 17 | 2 | 6 | 50 | 745 | 454 | 50 | 1249 |
| | | 2022-23 | 185 | 112 | 55 | 248 | 24 | 121 | 745 | 107 | 49 | 4 | 88 | 0 | 36 | 284 | 29 | 10 | 3 | 20 | 0 | 8 | 70 | 745 | 284 | 70 | 1099 |
| | | 2023-24 | 287 | 108 | 56 | 192 | 25 | 73 | 741 | 123 | 47 | 11 | 99 | 3 | 25 | 308 | 39 | 7 | 3 | 21 | 2 | 4 | 76 | 741 | 308 | 76 | 1125 |
| | Total | | 3014 | 1161 | 577 | 2345 | 168 | 493 | 7758 | 1986 | 655 | 169 | 1335 | 34 | 155 | 4334 | 275 | 68 | 20 | 134 | 4 | 19 | 520 | 7758 | 4334 | 520 | 12612 |
| | | | | | | JG | | | | | | | G | | | | | | D | HD | | | | | Total | | Total of |
| SI. No. | Name of NIT | Years | Gen | sc | ST | ОВС | PWD | EWS | Total | Gen | sc | ST | ОВС | PWD | EWS | Total | Gen | sc | ST | ОВС | PWD | EWS | Total | UG | PG | PH.D | PG+UG+ |
| | | 2012-13 | 357 | 113 | 59 | 216 | 21 | 0 | 766 | 308 | 65 | 8 | 131 | 5 | 0 | 517 | 52 | 1 | 1 | 5 | 0 | 0 | 59 | 766 | 517 | 59 | 1342 |
| | | 2013-14 | 369 | 117 | 55 | 218 | 17 | 0 | 776 | 280 | 66 | 21 | 133 | 0 | 0 | 500 | 62 | 9 | 2 | 15 | 0 | 0 | 88 | 776 | 500 | 88 | 1364 |
| | | 2014-15 | 375 | 120 | 54 | 220 | 2 | 0 | 771 | 275 | 75 | 19 | 135 | 5 | 0 | 509 | 75 | 12 | 1 | 21 | 0 | 0 | 109 | 771 | 509 | 109 | 1389 |
| | | 2015-16 | 375 | 124 | 59 | 229 | 5 | 0 | 792 | 273 | 93 | 18 | 152 | 3 | 0 | 539 | 86 | 4 | 1 | 11 | 0 | 0 | 102 | 792 | 539 | 102 | 1433 |
| | | 2016-17 | 338 | 120 | 60 | 217 | 0 | 0 | 735 | 260 | 91 | 23 | 149 | 2 | 0 | 525 | 75 | 5 | 0 | 9 | 0 | 0 | 89 | 735 | 525 | 89 | 1349 |
| 46 | Konstr. 11 | 2017-18 | 371 | 124 | 61 | 219 | 14 | 0 | 789 | 240 | 77 | 18 | 130 | 0 | 0 | 465 | 56 | 3 | 0 | 10 | 0 | 0 | 69 | 789 | 465 | 69 | 1323 |
| 10 | Kurukeshtra | 2018-19 | 399 | 129 | 66 | 221 | 26 | 0 | 841 | 254 | 72 | 13 | 150 | 1 | 0 | 490 | 22 | 3 | 0 | 11 | 0 | 0 | 36 | 841 | 490 | 36 | 1367 |
| | | 2019-20 | 404 | 143 | 70 | 254 | 19 | 51 | 941 | 203 | 84 | 25 | 182 | 2 | 64 | 560 | 96 | 17 | 0 | 29 | 0 | 1 | 143 | 941 | 560 | 143 | 1644 |
| | | 2020-21 | 446 | 170 | 84 | 303 | 30 | 111 | 1144 | 212 | 99 | 25 | 212 | 1 | 71 | 620 | 37 | 9 | 2 | 18 | 0 | 8 | 74 | 1144 | 620 | 74 | 1838 |
| | | 2021-22 | 446 | 169 | 83 | 301 | 26 | 114 | 1139 | 197 | 79 | 15 | 167 | 2 | 68 | 528 | 32 | 10 | 0 | 11 | 0 | 5 | 58 | 1139 | 528 | 58 | 1725 |
| | | 2022-23 | 439 | 170 | 84 | 291 | 26 | 115 | 1125 | 157 | 74 | 11 | 131 | 2 | 59 | 434 | 49 | 19 | 0 | 22 | 1 | 10 | 101 | 1125 | 434 | 101 | 1660 |
| | | 2023-24 | 430 | 169 | 84 | 297 | 35 | 110 | 1125 | 167 | 62 | 13 | 139 | 1 | 52 | 434 | 55 | 26 | 1 | 23 | 0 | 10 | 115 | 1125 | 434 | 115 | 1674 |
| | Total | | 4749 | 1668 | 819 | 2986 | 221 | 501 | 10944 | 2826 | 937 | 209 | 1811 | 24 | 314 | 6121 | 697 | 118 | 8 | 185 | 1 | 34 | 1043 | 10944 | 6121 | 1043 | 18108 |
| | | | | | | JG | | | | | | | G | | | | | | | HD | | | | | Total | | Total of |
| SI. No. | Name of NIT | Years | Gen | sc | ST | ОВС | PWD | EWS | Total | Gen | sc | ST | ОВС | PWD | EWS | Total | Gen | sc | ST | ОВС | PWD | EWS | Total | UG | PG | PH.D | PG+UG+ |
| | | 2012-13 | 356 | 110 | 52 | 195 | 0 | 0 | 713 | 179 | 55 | 14 | 108 | 0 | 0 | 356 | 65 | 0 | 0 | 0 | 0 | 0 | 65 | 713 | 356 | 65 | 1134 |
| | | 2013-14 | 338 | 107 | 55 | 201 | 0 | 0 | 701 | 190 | 65 | 21 | 124 | 0 | 0 | 400 | 63 | 0 | 0 | 0 | 0 | 0 | 63 | 701 | 400 | 63 | 1164 |
| | | 2014-15 | 004 | 108 | 50 | 194 | 18 | 0 | 761 | 208 | 58 | 19 | | 2 | 0 | 397 | 87 | 0 | 0 | 0 | 0 | 0 | | - | 397 | 87 | 1245 |
| | | | 1 391 | | | | | | | | | | 1 110 | | | | | | | | | | 87 | 761 | | | |
| | | 2015-16 | 391 354 | 109 | 52 | 222 | 14 | 0 | 751 | 204 | 61 | 18 | 110 118 | 2 | 0 | 403 | 144 | 0 | 0 | 0 | 0 | 0 | 87 144 | 761 751 | 403 | 144 | 1298 |
| | | | | | | | | | | | | | | | | | | 0 | - | | + | | | | | | |
| 11 | Namus | 2015-16 | 354 | 109 | 52 | 222 | 14 | 0 | 751 | 204 | 61 | 18 | 118 | 2 | 0 | 403 | 144 | | 0 | 0 | 0 | 0 | 144 | 751 | 403 | 144 | 1298 |
| 11 | Nagpur | 2015-16 2016-17 | 354 346 | 109 101 | 52 53 | 222 192 | 14 18 | 0 | 751 710 | 204 192 | 61 66 | 18 19 | 118 127 | 2 | 0 | 403 407 | 144 50 | 0 | 0 | 0 | 0 | 0 | 144 50 | 751 710 | 403 407 | 144 50 | 1298 1167 |
| 11 | Nagpur | 2015-16 2016-17 2017-18 | 354 346 336 | 109 101 110 | 52 53 57 | 222 192 207 | 14 18 15 | 0 0 0 | 751 710 725 | 204 192 188 | 61 66 54 | 18 19 19 | 118 127 100 | 2 3 1 | 0 0 | 403 407 362 | 144 50 69 | 0 | 0 0 0 | 0 0 | 0 0 | 0 0 0 | 144 50 69 | 751 710 725 | 403 407 362 | 144 50 69 | 1298 1167 1156 |
| 11 | Nagpur | 2015-16 2016-17 2017-18 2018-19 2019-20 2020-21 | 354 346 336 488 362 369 | 109 101 110 140 140 138 | 52 53 57 68 69 70 | 222 192 207 281 260 247 | 14 18 15 30 25 37 | 0 0 0 0 0 108 95 | 751 710 725 1007 964 956 | 204 192 188 198 188 210 | 61 66 54 73 85 76 | 18 19 19 19 17 20 | 118 127 100 151 163 146 | 2 3 1 2 | 0 0 0 443 50 49 | 403 407 362 886 504 501 | 144 50 69 140 115 | 0 0 0 | 0 0 0 | 0 0 0 | 0 0 0 0 | 0 0 0 | 144 50 69 140 | 751 710 725 1007 964 956 | 403 407 362 886 504 501 | 144 50 69 140 115 | 1298 1167 1156 2033 1583 1593 |
| 11 | Nagpur | 2015-16 2016-17 2017-18 2018-19 2019-20 2020-21 2021-22 | 354 346 336 488 362 369 324 | 109 101 110 140 140 138 136 | 52 53 57 68 69 70 68 | 222 192 207 281 260 247 256 | 14 18 15 30 25 37 26 | 0 0 0 0 108 95 102 | 751 710 725 1007 964 956 912 | 204 192 188 198 188 210 201 | 61 66 54 73 85 76 | 18 19 19 19 17 20 14 | 118 127 100 151 163 146 127 | 2 3 1 2 | 0 0 0 443 50 49 35 | 403 407 362 886 504 501 438 | 144 50 69 140 115 136 108 | 0 0 0 | 0 0 0 0 | 0 0 0 0 0 | 0 0 0 0 | 0 0 0 0 0 | 144 50 69 140 115 136 108 | 751 710 725 1007 964 956 912 | 403 407 362 886 504 501 438 | 144 50 69 140 115 136 108 | 1298 1167 1156 2033 1583 1593 1458 |
| 11 | Nagpur | 2015-16 2016-17 2017-18 2018-19 2019-20 2020-21 2021-22 2022-23 | 354 346 336 488 362 369 324 303 | 109 101 110 140 140 138 136 | 52 53 57 68 69 70 68 69 | 222 192 207 281 260 247 256 281 | 14 18 15 30 25 37 26 31 | 0 0 0 0 108 95 102 112 | 751 710 725 1007 964 956 912 932 | 204 192 188 198 188 210 201 148 | 61 66 54 73 85 76 60 | 18 19 19 19 17 20 14 | 118 127 100 151 163 146 127 98 | 2 3 1 2 1 0 1 | 0 0 0 443 50 49 35 22 | 403 407 362 886 504 501 438 334 | 144 50 69 140 115 136 108 142 | 0 0 0 0 0 | 0 0 0 0 0 0 | 0 0 0 0 0 0 | 0 0 0 0 0 0 | 0 0 0 0 0 0 | 144 50 69 140 115 136 108 142 | 751 710 725 1007 964 956 912 932 | 403 407 362 886 504 501 438 334 | 144 50 69 140 115 136 108 142 | 1298 1167 1156 2033 1583 1593 1458 1408 |
| 11 | <u>.</u> | 2015-16 2016-17 2017-18 2018-19 2019-20 2020-21 2021-22 | 354 346 336 488 362 369 324 303 336 | 109 101 110 140 140 138 136 136 | 52 53 57 68 69 70 68 69 69 | 222 192 207 281 260 247 256 281 258 | 14 18 15 30 25 37 26 31 22 | 0 0 0 0 108 95 102 112 105 | 751 710 725 1007 964 956 912 932 924 | 204 192 188 198 188 210 201 148 369 | 61 66 54 73 85 76 60 54 | 18 19 19 19 17 20 14 12 | 118 127 100 151 163 146 127 98 75 | 2 3 1 2 1 0 1 0 2 | 0 0 0 443 50 49 35 22 26 | 403 407 362 886 504 501 438 334 542 | 144 50 69 140 115 136 108 142 165 | 0 0 0 0 0 0 | 0 0 0 0 0 0 0 | 0 0 0 0 0 0 0 | 0 0 0 0 0 0 0 | 0 0 0 0 0 0 0 | 144 50 69 140 115 136 108 142 165 | 751 710 725 1007 964 956 912 932 924 | 403 407 362 886 504 501 438 334 542 | 144 50 69 140 115 136 108 142 165 | 1298 1167 1156 2033 1583 1593 1458 1408 1631 |
| 11 | Nagpur Total | 2015-16 2016-17 2017-18 2018-19 2019-20 2020-21 2021-22 2022-23 | 354 346 336 488 362 369 324 303 | 109 101 110 140 140 138 136 | 52 53 57 68 69 70 68 69 | 222 192 207 281 260 247 256 281 | 14 18 15 30 25 37 26 31 | 0 0 0 0 108 95 102 112 | 751 710 725 1007 964 956 912 932 | 204 192 188 198 188 210 201 148 | 61 66 54 73 85 76 60 54 | 18 19 19 19 17 20 14 | 118 127 100 151 163 146 127 98 | 2 3 1 2 1 0 1 | 0 0 0 443 50 49 35 22 | 403 407 362 886 504 501 438 334 | 144 50 69 140 115 136 108 142 | 0 0 0 0 0 | 0 0 0 0 0 0 | 0 0 0 0 0 0 | 0 0 0 0 0 0 | 0 0 0 0 0 0 | 144 50 69 140 115 136 108 142 | 751 710 725 1007 964 956 912 932 | 403 407 362 886 504 501 438 334 | 144 50 69 140 115 136 108 142 | 1298 1167 1156 2033 1583 1593 1458 1408 |
| | Total | 2015-16 2016-17 2017-18 2018-19 2019-20 2020-21 2021-22 2022-23 2023-24 | 354 346 336 488 362 369 324 303 336 | 109 101 110 140 140 138 136 136 | 52 53 57 68 69 70 68 69 69 69 732 | 222 192 207 281 260 247 256 281 258 | 14 18 15 30 25 37 26 31 22 | 0 0 0 0 108 95 102 112 105 | 751 710 725 1007 964 956 912 932 924 10056 | 204 192 188 198 188 210 201 148 369 | 61 66 54 73 85 76 60 54 | 18 19 19 19 17 20 14 12 14 206 | 118 127 100 151 163 146 127 98 75 | 2 3 1 2 1 0 1 0 2 | 0 0 0 443 50 49 35 22 26 | 403 407 362 886 504 501 438 334 542 5530 | 144 50 69 140 115 136 108 142 165 | 0 0 0 0 0 0 | 0 0 0 0 0 0 0 0 | 0 0 0 0 0 0 0 | 0 0 0 0 0 0 0 | 0 0 0 0 0 0 0 | 144 50 69 140 115 136 108 142 165 1284 | 751 710 725 1007 964 956 912 932 924 | 403 407 362 886 504 501 438 334 542 | 144 50 69 140 115 136 108 142 165 | 1298 1167 1156 2033 1583 1593 1458 1408 1631 16870 |
| 11 SI. No. | <u>.</u> | 2015-16 2016-17 2017-18 2018-19 2019-20 2020-21 2021-22 2022-23 | 354 346 336 488 362 369 324 303 336 | 109 101 110 140 140 138 136 136 | 52 53 57 68 69 70 68 69 69 69 732 | 222 192 207 281 260 247 256 281 258 2794 | 14 18 15 30 25 37 26 31 22 | 0 0 0 0 108 95 102 112 105 | 751 710 725 1007 964 956 912 932 924 | 204 192 188 198 188 210 201 148 369 | 61 66 54 73 85 76 60 54 | 18 19 19 19 17 20 14 12 14 206 | 118 127 100 151 163 146 127 98 75 | 2 3 1 2 1 0 1 0 2 | 0 0 0 443 50 49 35 22 26 | 403 407 362 886 504 501 438 334 542 | 144 50 69 140 115 136 108 142 165 | 0 0 0 0 0 0 | 0 0 0 0 0 0 0 0 | 0 0 0 0 0 0 0 0 | 0 0 0 0 0 0 0 | 0 0 0 0 0 0 0 | 144 50 69 140 115 136 108 142 165 | 751 710 725 1007 964 956 912 932 924 | 403 407 362 886 504 501 438 334 542 5530 | 144 50 69 140 115 136 108 142 165 | 1298 1167 1156 2033 1583 1593 1458 1408 1631 16870 Total of PG+UG+ |
| | Total | 2015-16 2016-17 2017-18 2018-19 2019-20 2020-21 2021-22 2022-23 2023-24 | 354 346 336 488 362 369 324 303 336 4303 | 109 101 110 140 140 138 136 136 134 1469 | 52 53 57 68 69 70 68 69 69 732 | 222 192 207 281 260 247 256 281 258 2794 | 14 18 15 30 25 37 26 31 22 236 | 0 0 0 0 108 95 102 112 105 522 | 751 710 725 1007 964 956 912 932 924 10056 | 204 192 188 198 188 210 201 148 369 2475 | 61 66 54 73 85 76 60 54 56 763 | 18 19 19 19 17 20 14 12 14 206 | 118 127 100 151 163 146 127 98 75 1447 | 2 3 1 2 1 0 1 0 2 14 | 0 0 0 443 50 49 35 22 26 625 | 403 407 362 886 504 501 438 334 542 5530 | 144 50 69 140 115 136 108 142 165 1284 | 0 0 0 0 0 0 0 | 0 0 0 0 0 0 0 0 0 | 0 0 0 0 0 0 0 0 0 | 0 0 0 0 0 0 0 0 | 0 0 0 0 0 0 0 0 | 144 50 69 140 115 136 108 142 165 1284 | 751 710 725 1007 964 956 912 932 924 10056 | 403 407 362 886 504 501 438 334 542 5530 | 144 50 69 140 115 136 108 142 165 1284 | 1298 1167 1156 2033 1583 1593 1458 1408 1631 16870 |
| | Total | 2015-16 2016-17 2017-18 2018-19 2019-20 2020-21 2021-22 2022-23 2023-24 | 354 346 336 488 362 369 324 303 336 4303 | 109 101 110 140 140 138 136 136 134 1469 | 52 53 57 68 69 70 68 69 69 732 | 222 192 207 281 260 247 256 281 258 2794 | 14 18 15 30 25 37 26 31 22 236 | 0 0 0 0 108 95 102 112 105 522 | 751 710 725 1007 964 956 912 932 924 10056 | 204 192 188 198 188 210 201 148 369 2475 | 61 66 54 73 85 76 60 54 56 763 | 18 19 19 19 17 20 14 12 14 206 | 118 127 100 151 163 146 127 98 75 1447 | 2 3 1 2 1 0 1 0 2 14 | 0 0 0 443 50 49 35 22 26 625 | 403 407 362 886 504 501 438 334 542 5530 | 144 50 69 140 115 136 108 142 165 1284 | 0 0 0 0 0 0 0 0 | 0 0 0 0 0 0 0 0 0 0 0 | 0 0 0 0 0 0 0 0 0 0 | 0 0 0 0 0 0 0 0 0 0 | 0 0 0 0 0 0 0 0 0 0 | 144 50 69 140 115 136 108 142 165 1284 | 751 710 725 1007 964 956 912 932 924 10056 | 403 407 362 886 504 501 438 334 542 5530 Total | 144 50 69 140 115 136 108 142 165 1284 | 1298 1167 1156 2033 1583 1593 1458 1408 1631 16870 Total of PG+UG+ PHD |
| | Total | 2015-16 2016-17 2017-18 2018-19 2019-20 2020-21 2021-22 2022-23 2023-24 Years 2012-13 2013-14 2014-15 | 354 346 336 488 362 369 324 303 336 4303 | 109 101 110 140 140 143 138 136 134 1469 SC 143 172 116 | 52 53 57 68 69 70 68 69 69 732 | 222 192 207 281 260 247 256 281 258 2794 JG OBC 282 320 198 | 14 18 15 30 25 37 26 31 22 236 | 0 0 0 0 108 95 102 112 105 522 | 751 710 725 1007 964 956 912 932 924 10056 Total 1538 1796 1854 | 204 192 188 198 198 120 201 148 369 2475 Gen 143 171 | 61 66 54 73 85 76 60 54 56 763 | 18 19 19 19 17 20 14 12 14 206 F ST 7 9 12 | 118 127 100 151 163 146 127 98 75 1447 G OBC 135 162 | 2 3 1 2 1 0 0 1 0 2 14 | 0 0 0 443 50 49 35 22 26 625 | 403 407 362 886 504 438 334 542 5530 Total 316 374 425 | 144 50 69 140 115 136 108 142 165 1284 | 0 0 0 0 0 0 0 0 0 | 0 0 0 0 0 0 0 0 0 0 0 0 0 0 0 0 0 0 0 | 0 0 0 0 0 0 0 0 0 0 0 0 | 0 0 0 0 0 0 0 0 0 0 0 0 | 0 0 0 0 0 0 0 0 0 0 0 | 144 50 69 140 115 136 108 142 165 1284 | 751 710 725 1007 964 956 912 932 924 10056 UG 1538 1796 | 403 407 362 886 504 501 438 334 542 5530 Total PG 316 374 425 | 144 50 69 140 115 136 108 142 165 1284 PH.D 0 0 | 1298 1167 1156 2033 1583 1458 1408 1631 16870 Total of PG+UG+ PHD 1854 2170 2279 |
| | Total | 2015-16 2016-17 2017-18 2018-19 2019-20 2020-21 2021-23 2022-23 2023-24 Years 2012-13 2013-14 2014-15 2015-16 | 354 346 336 488 362 369 324 303 336 4303 Gen 1035 1195 1455 1385 | 109 101 110 140 138 136 136 134 1469 SC 143 172 116 139 | 52 53 57 68 69 70 68 69 69 732 U ST 61 80 54 60 | 222 192 207 281 260 247 256 281 258 2794 GOBC 282 320 198 227 | 14 18 15 30 25 37 26 31 22 236 PWD 17 29 31 38 | 0 0 0 0 108 95 102 112 105 522 EWS 0 0 | 751 710 725 1007 964 956 912 932 924 10056 Total 1538 1796 1854 1849 | 204 192 188 198 198 210 201 148 369 2475 Gen 143 171 174 189 | 61 66 54 73 85 76 60 54 56 763 SC 28 30 41 | 18 19 19 19 17 20 14 12 14 206 F ST 7 9 12 15 | 118 127 100 151 163 146 127 98 75 1447 G OBC 135 162 195 | 2 3 1 2 1 0 1 0 1 2 14 PWD 3 2 3 7 | 0 0 0 443 50 49 35 22 26 625 | 403 407 362 886 504 501 438 334 542 5530 Total 316 374 425 | 144 50 69 140 115 136 108 142 165 1284 Gen 0 0 | 0 0 0 0 0 0 0 0 0 0 | 0 0 0 0 0 0 0 0 0 0 0 0 0 0 0 0 0 0 0 | 0 0 0 0 0 0 0 0 0 0 0 0 0 0 0 0 0 0 0 | 0 0 0 0 0 0 0 0 0 0 0 0 0 | 0 0 0 0 0 0 0 0 0 0 0 0 0 0 0 0 0 0 0 | 144 50 69 140 115 136 108 142 165 1284 Total 0 0 | 751 710 725 1007 964 956 912 932 924 10056 UG 1538 1796 1854 | 403 407 362 886 504 501 438 334 542 5530 Total PG 316 374 425 481 | 144 50 69 140 115 136 108 142 165 1284 PH.D 0 0 | 1298 1167 1156 2033 1583 1593 1458 1408 1631 16870 Total of PG+UG+ PHD 1854 2279 2330 |
| | Total | 2015-16 2016-17 2017-18 2018-19 2018-19 2019-20 2020-21 2021-22 2022-23 2022-23 2022-23 2012-13 2013-14 2014-15 2015-16 | 354 346 336 488 362 369 324 303 336 4303 Gen 1035 1195 1455 1385 | 109 101 110 140 138 136 136 134 1469 SC 143 172 116 139 | 52 53 57 68 69 70 68 69 69 732 U ST 61 80 54 60 82 | 222 192 207 281 260 247 256 281 258 2794 JG OBC 282 320 198 227 441 | 14 18 15 30 25 37 26 31 22 236 PWD 17 29 31 38 38 | 0 0 0 108 95 102 112 105 522 EWS 0 0 0 | 751 710 725 1007 964 956 912 932 924 10056 Total 1538 1796 1854 1849 | 204 192 188 198 198 210 201 148 369 2475 Gen 143 171 174 189 | 61 66 54 73 85 76 60 54 56 763 SC 28 30 41 77 | 18 19 19 19 17 20 14 12 14 206 F ST 7 9 12 15 10 | 118 127 100 151 163 146 127 98 75 1447 G OBC 135 162 195 193 201 | 2 3 1 2 1 0 1 0 2 14 PWD 3 2 3 7 9 | 0 0 0 443 50 49 35 22 26 625 | 403 407 362 886 504 501 438 334 542 5530 Total 316 374 425 481 | 144 50 69 140 115 136 108 142 165 1284 Gen 0 0 0 | 0 0 0 0 0 0 0 0 0 0 0 0 | 0 0 0 0 0 0 0 0 0 0 0 0 0 0 0 0 0 0 0 | 0 0 0 0 0 0 0 0 0 0 0 0 0 0 0 0 0 0 0 | 0 0 0 0 0 0 0 0 0 0 0 0 0 0 0 0 0 0 0 | 0 0 0 0 0 0 0 0 0 0 0 0 0 0 0 0 0 0 0 | 144 50 69 140 115 136 108 142 165 1284 Total 0 0 0 | 751 710 725 1007 964 956 912 932 924 10056 UG 1538 1796 1854 1849 | 403 407 362 886 504 501 438 334 542 5530 Total PG 316 374 425 481 | 144 50 69 140 115 136 108 142 165 1284 PH.D 0 0 0 | 1298 1167 1156 2033 1583 1593 1458 1408 1631 16870 Total of PG+UG+ PHD 1854 2170 2279 2330 2313 |
| | Total | 2015-16 2016-17 2017-18 2017-18 2019-20 2020-21 2021-22 2022-23 2023-24 Years 2012-13 2013-14 2014-15 2015-16 2016-17 2017-18 | 354 346 336 488 362 369 324 303 336 4303 Gen 1035 1195 1455 11100 971 | 109 101 110 140 140 138 136 136 134 1469 SC 143 172 116 139 139 196 341 | 52 53 57 68 69 70 68 69 732 L ST 61 80 54 60 82 | 222 192 207 281 260 247 256 281 258 2794 JG OBC 282 320 198 227 441 802 | 14 18 15 30 25 37 26 31 22 236 PWD 17 29 31 38 40 | 0 0 0 0 108 95 102 112 105 522 EWS 0 0 0 0 | 751 710 725 1007 964 956 912 932 924 10056 Total 1538 1796 1854 1859 1857 2309 | 204 192 188 198 188 210 201 148 369 2475 Gen 143 171 174 189 164 165 | 61 66 54 73 85 76 60 54 56 763 SC 28 30 41 77 72 73 | 18 19 19 19 17 20 14 12 14 206 F ST 7 9 12 15 10 15 | 118 127 100 151 163 146 127 98 75 1447 G OBC 135 162 195 195 190 201 | 2 3 1 2 1 0 1 0 2 14 1 4 PWD 3 2 3 7 9 | 0 0 0 443 50 49 35 22 26 625 EWS 0 0 0 | 403 407 362 886 504 501 488 334 542 5530 Total 316 374 425 481 456 366 | 144 50 69 140 115 136 108 142 165 1284 Gen 0 0 0 0 0 0 | 0 0 0 0 0 0 0 0 0 0 0 0 0 0 0 0 0 0 0 | 0 0 0 0 0 0 0 0 0 0 0 0 0 0 0 0 0 0 0 | 0 0 0 0 0 0 0 0 0 0 0 0 0 0 0 0 0 0 0 | 0 0 0 0 0 0 0 0 0 0 0 0 0 0 0 0 0 0 0 | 0 0 0 0 0 0 0 0 0 0 0 0 0 0 0 0 0 0 0 | 144 50 69 140 115 136 108 142 165 1284 Total 0 0 0 0 | 751 710 725 1007 964 956 912 932 924 10056 UG 1538 1796 1854 1857 2309 | 403 407 362 886 504 501 438 334 542 5530 Total PG 316 374 425 481 456 366 | 144 50 69 140 115 136 108 142 165 1284 PH.D 0 0 0 0 0 87 | 1298 1167 1156 2033 1583 1593 1458 1631 16870 Total of PG+UG+ PHD 1854 2170 2279 2330 2313 2762 |
| Si. No. | Total Name of NIT | 2015-16 2016-17 2017-18 2018-19 2019-20 2020-21 2021-22 2022-23 2023-24 Years 2012-13 2013-14 2014-15 2015-16 2016-17 2017-18 | 354 346 336 488 362 369 324 303 336 4303 Gen 1035 1195 1455 1385 1385 1971 971 | 109 101 110 140 140 138 136 138 134 1469 SC 143 172 116 139 196 341 | 52 53 57 68 69 70 68 69 732 U ST 61 80 54 60 82 155 | 222 192 207 281 260 247 258 2794 258 2794 36 OBC 282 320 198 227 441 802 864 | 14 18 15 30 25 37 26 31 22 236 PWD 17 29 31 38 38 38 40 58 | 0 0 0 0 108 95 102 115 522 EWS 0 0 0 0 | 751 710 710 725 1007 964 956 912 932 924 10056 Total 1538 1796 1854 1849 1857 2309 | 204 192 188 198 198 188 210 201 148 369 2475 Gen 143 171 174 189 164 165 | 61 66 54 73 85 76 60 54 56 763 85 28 30 41 77 72 73 68 | 18 19 19 19 17 20 14 12 14 206 F ST 7 9 12 15 10 15 18 | 118 127 100 151 163 146 127 98 75 1447 G OBC 135 162 195 193 201 106 185 | 2 3 1 2 1 0 1 0 2 14 14 14 14 2 3 2 3 7 9 7 6 | 0 0 0 443 50 49 35 22 26 625 EWS 0 0 0 | 403 407 362 886 504 501 438 334 542 5530 Total 316 374 425 481 456 366 449 | 144 50 69 140 115 136 108 142 165 1284 Gen 0 0 0 0 0 0 35 37 | 0 0 0 0 0 0 0 0 0 0 0 0 0 0 0 0 0 0 0 | 0 0 0 0 0 0 0 0 0 0 0 0 0 0 0 0 0 0 0 | 0 0 0 0 0 0 0 0 0 0 0 0 0 0 0 0 0 0 0 | 0 0 0 0 0 0 0 0 0 0 0 0 0 0 0 0 0 0 0 | 0 0 0 0 0 0 0 0 0 0 0 0 0 0 0 0 0 0 0 | 144 50 69 140 115 136 108 142 165 1284 Total 0 0 0 0 0 87 87 | 751 710 710 725 1007 964 956 912 932 924 10056 UG 1538 1796 1854 1849 1857 2309 | 403 407 362 886 504 501 438 334 542 5530 Total PG 316 374 425 481 456 366 449 | 144 50 69 140 115 136 108 142 165 1284 PH.D 0 0 0 0 0 87 87 | 1298 1167 1156 2033 1583 1593 1458 1408 1631 16870 Total of PG+UG+ PHD 1854 2170 2279 2330 2313 2762 |
| Si. No. | Total Name of NIT | 2015-16 2016-17 2017-18 2018-19 2019-20 2020-21 2021-22 2022-23 2023-24 2013-14 2014-15 2015-16 2016-17 2017-19 2018-19 2019-20 | 354 346 336 488 362 369 324 303 336 4303 Gen 1035 1195 1455 1385 1100 971 970 929 | 109 101 110 140 140 138 136 134 1469 SC 143 172 116 139 196 341 360 388 | 52 53 57 68 69 70 68 69 69 732 L ST 61 80 60 82 155 460 82 155 169 | 222 192 207 281 260 247 256 281 258 2794 JG OBC 282 320 198 227 441 802 864 884 | 14 18 15 30 25 37 26 31 22 236 PWD 17 29 31 38 38 40 58 67 | 0 0 0 0 108 95 102 112 105 522 EWS 0 0 0 0 0 | 751 710 710 715 1007 964 956 912 932 924 10056 Total 1538 1796 1854 1849 1857 2309 2421 2576 | 204 192 188 198 188 210 201 148 369 2475 Gen 143 171 174 189 164 165 172 140 | 61 66 54 73 85 76 60 54 56 763 8C 28 30 41 77 72 73 68 68 | 18 19 19 19 17 20 14 12 14 206 F ST 7 9 12 15 10 15 18 | 118 127 100 151 163 146 127 98 75 1447 G OBC 135 162 195 193 201 106 185 204 | 2 3 1 2 1 0 1 0 2 14 PWD 3 2 2 3 7 9 7 6 | 0 0 0 443 50 49 35 22 26 625 EWS 0 0 0 0 | 403 407 362 886 504 501 438 542 5530 Total 316 374 425 481 456 366 449 | 144 50 69 140 115 136 108 142 165 1284 Gen 0 0 0 0 0 0 35 37 74 | 0 0 0 0 0 0 0 0 0 0 0 0 0 0 0 0 0 0 0 | 0 0 0 0 0 0 0 0 0 0 0 0 0 0 0 0 0 0 0 | 0 0 0 0 0 0 0 0 0 0 0 0 0 0 0 0 0 0 0 | O | 0 0 0 0 0 0 0 0 0 0 0 0 0 0 0 0 0 0 0 | 144 50 69 140 115 136 108 142 165 1284 Total 0 0 0 0 0 87 87 166 | 751 710 725 71007 964 956 912 932 924 10056 UG 1538 1796 1854 1849 1857 2309 2421 2576 | 403 407 362 886 504 501 438 542 5530 Total PG 316 374 425 481 456 366 449 440 | 144 50 69 140 115 136 108 142 165 1284 PH.D 0 0 0 0 0 0 87 166 | 1298 1167 1156 2033 1583 1593 1458 1408 1631 16870 Total of PG+UG+PHD 1854 2170 2279 2330 2313 2762 2957 3182 |
| Si. No. | Total Name of NIT | 2015-16 2016-17 2017-18 2019-20 2020-21 2021-22 2022-23 2023-24 Years 2012-13 2013-14 2014-15 2015-17 2017-18 2017-18 2019-20 2020-21 | 354 346 348 362 369 324 303 336 4303 36 4303 37 4303 37 4303 37 4303 37 4303 4303 | 109 101 110 140 140 138 136 136 134 1469 SC 143 172 116 139 1396 341 360 388 431 | 52 53 57 68 69 70 68 69 69 732 ST 61 80 54 60 82 155 169 187 209 | 222 192 192 207 281 260 247 256 281 258 2794 JG OBC 282 320 198 227 441 802 864 884 934 | 14 18 15 30 25 37 26 31 22 236 PWD 17 29 31 38 40 58 67 69 | 0 0 0 0 108 95 102 112 105 522 EWS 0 0 0 0 0 0 | 751 710 710 725 1007 964 956 912 932 924 10056 Total 1538 1796 1854 1849 1857 2309 24421 2576 2818 | 204 192 188 198 188 210 201 148 369 2475 Gen 143 171 174 189 164 165 172 140 120 | 61 66 54 73 85 76 60 54 56 763 8C 28 30 41 77 72 73 68 65 76 | 18 19 19 19 17 20 14 12 14 206 F ST 7 9 12 15 10 15 18 11 6 | 118 127 100 151 163 146 127 98 75 1447 G OBC 135 162 195 193 201 106 185 204 | 2 3 1 2 1 0 0 2 14 PWD 3 2 3 7 7 9 9 | 0 0 0 443 50 49 35 22 26 625 EWS 0 0 0 0 0 | 403 407 362 886 504 501 438 334 542 5530 Total 316 374 425 481 456 366 449 440 501 | 144 50 69 140 115 136 108 142 165 1284 Gen 0 0 0 0 0 0 35 37 74 91 | 0 0 0 0 0 0 0 0 0 0 0 0 0 0 0 0 0 0 0 | 0 0 0 0 0 0 0 0 0 0 0 0 0 0 0 0 0 0 0 | 0 0 0 0 0 0 0 0 0 0 0 0 0 0 0 0 0 0 0 | 0 0 0 0 0 0 0 0 0 0 0 0 0 0 0 0 0 0 0 | 0 0 0 0 0 0 0 0 0 0 0 0 0 0 0 0 0 0 0 | 144 50 69 140 115 136 108 142 165 1284 Total 0 0 0 0 0 87 87 87 86 223 | 751 710 710 725 1007 964 956 912 932 924 10056 UG 1538 1796 1854 1849 1857 2309 24421 2576 2818 | 403 407 407 362 886 504 501 438 334 542 5530 Total PG 425 481 456 366 449 440 501 | 144 50 69 140 115 136 108 142 165 1284 PH.D 0 0 0 0 0 87 87 87 86 86 223 | 1298 1167 1156 2033 1583 1593 1458 1408 1631 16870 Total of PG+UG+ PHD 1854 2170 2279 2330 2313 2762 2957 3182 3542 |
| Si. No. | Total Name of NIT | 2015-16 2016-17 2017-18 2018-19 2019-20 2020-21 2021-22 2022-23 2023-24 Years 2012-13 2013-14 2014-15 2015-16 2016-17 2017-18 2018-19 2019-20 2020-21 | 354 346 336 488 362 369 324 303 336 4303 Gen 1035 1195 1455 1385 1190 971 970 929 870 808 | 109 101 110 140 140 138 136 136 136 134 1469 SC 143 172 116 139 196 341 360 388 431 483 | 52 53 57 68 69 70 68 69 69 732 ST 61 80 54 60 82 155 169 187 209 | 222 192 207 281 260 247 256 281 258 2794 JG OBC 282 320 198 227 441 802 864 884 884 | 14 18 15 30 25 37 26 31 22 236 PWD 17 29 31 38 40 58 67 71 | 0 0 0 0 108 95 102 112 105 522 EWS 0 0 0 0 0 0 0 0 | 751 710 710 725 1007 964 956 912 932 924 10056 Total 1538 1796 1854 1849 1857 2309 2421 2576 2818 3247 | 204 192 188 198 188 210 201 148 369 2475 Gen 143 171 174 189 164 165 172 140 120 133 | 61 66 54 73 85 76 60 54 56 763 SC 28 30 41 77 72 73 68 65 76 | 18 19 19 19 17 20 14 12 14 206 F ST 7 9 12 15 10 15 18 11 6 11 | 118 127 100 151 163 146 127 98 75 1447 G OBC 135 162 195 193 201 106 185 204 254 279 | 2 3 1 2 1 0 1 0 2 14 PWD 3 2 3 7 9 9 7 6 1 1 | 0 0 0 443 50 49 35 22 26 625 EWS 0 0 0 0 0 0 | 403 407 362 886 504 501 438 334 542 5530 Total 316 374 425 481 445 440 501 573 | 144 50 69 140 115 136 108 142 165 1284 Gen 0 0 0 0 0 0 35 37 74 91 123 | 0 0 0 0 0 0 0 0 0 0 0 0 0 0 0 0 0 0 0 | 0 0 0 0 0 0 0 0 0 0 0 0 0 0 0 0 0 0 0 | 0 0 0 0 0 0 0 0 0 0 0 0 0 0 0 0 0 0 0 | 0 0 0 0 0 0 0 0 0 0 0 0 0 0 0 0 0 0 0 | 0 0 0 0 0 0 0 0 0 0 0 0 0 0 0 0 0 0 0 | 144 50 69 140 115 136 108 142 165 1284 Total 0 0 0 0 0 87 87 87 166 223 289 | 751 710 710 725 1007 964 956 912 932 924 10056 UG 1538 1796 1854 1849 1849 12309 2421 2576 2818 3247 | 403 407 362 886 504 501 438 334 542 5530 Total PG 316 317 425 481 456 366 449 440 501 573 | 144 50 69 140 115 138 142 165 1284 PH.D 0 0 0 0 0 0 87 87 166 223 289 | 1298 1167 1156 2033 1583 1593 1458 1408 1631 16870 Total of PG+UG+ PHD 1854 2170 2279 2330 2313 2762 2957 3182 3542 4109 |
| Si. No. | Total Name of NIT | 2015-16 2016-17 2017-18 2018-19 2019-20 2020-21 2021-22 2022-23 2023-24 2012-13 2013-14 2014-15 2016-18 2016-19 2019-20 2020-21 2020-22 2020-21 | 354 346 336 488 362 369 324 303 336 4303 Gen 1035 1195 1455 1385 1100 971 970 929 870 808 688 | 109 101 110 140 140 138 136 138 136 134 1469 SC 143 172 116 139 196 341 360 388 431 483 491 | 52 53 57 68 69 70 68 69 69 732 ST 61 80 54 60 82 155 169 187 209 229 | 222 192 207 281 260 247 258 2794 258 2794 26 OBC 282 320 198 227 441 802 864 884 934 1121 1136 | 14 18 15 30 25 37 26 31 22 236 PWD 17 29 31 38 38 40 58 67 69 71 | 0 0 0 0 108 95 102 112 105 522 EWS 0 0 0 0 0 0 0 0 0 | 751 710 710 725 1007 964 956 912 932 924 10056 Total 1538 1796 1854 1849 1857 2309 2421 2576 2818 3247 3315 | 204 192 188 210 201 148 369 2475 Gen 143 171 174 189 164 165 172 140 120 133 98 | 61 66 54 73 85 76 60 54 56 763 85 8C 28 30 41 77 72 23 68 65 76 69 69 69 69 69 69 69 69 69 69 69 69 69 | 18 19 19 19 17 20 14 206 FF ST 7 9 12 15 10 15 18 11 6 11 | 118 127 100 151 163 146 127 98 75 1447 G OBC 135 193 201 106 185 204 254 279 219 | 2 3 1 2 1 0 2 14 1 0 2 14 3 2 3 7 9 7 6 1 1 1 | 0 0 0 443 50 49 35 22 26 625 EWS 0 0 0 0 0 0 0 0 | 403 407 362 886 504 501 438 334 542 5530 Total 316 374 425 481 456 366 449 440 501 573 432 | 144 50 69 140 115 136 138 142 165 1284 Gen 0 0 0 0 0 0 0 0 0 0 0 0 0 | 0 0 0 0 0 0 0 0 0 0 0 0 0 0 0 0 0 0 0 | 0 0 0 0 0 0 0 0 0 0 0 0 0 0 0 0 0 0 0 | 0 0 0 0 0 0 0 0 0 0 0 0 0 0 0 0 0 0 0 | 0 0 0 0 0 0 0 0 0 0 0 0 0 0 0 0 0 0 0 | 0 0 0 0 0 0 0 0 0 0 0 0 0 0 0 0 0 0 0 | 144 50 69 140 115 136 108 142 165 1284 Total 0 0 0 0 0 0 87 87 166 223 289 324 | 751 710 725 71007 964 956 912 932 924 10056 UG 1538 1796 1854 1849 1857 2309 2421 2576 2818 3247 3315 | 403 407 362 886 504 501 438 334 542 5530 Total PG 316 374 425 481 456 366 449 440 501 573 432 | 144 50 69 140 115 136 108 142 165 1284 PH.D 0 0 0 0 0 0 87 87 166 223 289 324 | 1298 1167 1156 2033 1583 1593 1458 1408 1631 16870 Total of PC+UG+PHD 1854 2279 2330 2313 22762 2957 3182 3542 4109 4071 |
| Si. No. | Total Name of NIT | 2015-16 2016-17 2017-18 2018-19 2019-20 2020-21 2021-22 2022-23 2023-24 Years 2012-13 2013-14 2014-15 2015-16 2016-17 2017-18 2018-19 2019-20 2020-21 2020-21 | 354 346 336 488 362 369 324 303 336 4303 Gen 1035 1195 1455 1385 1190 971 970 929 870 808 | 109 101 110 140 1440 138 136 136 134 1469 SC 143 172 116 341 360 341 368 431 483 491 520 | 52 53 57 68 69 70 68 69 69 732 ST 61 80 54 60 82 155 169 187 209 | 222 192 192 207 281 260 247 256 281 258 2794 JG OBC 282 320 198 227 441 802 864 934 1121 1136 1217 | 14 18 15 30 25 37 26 31 22 236 PWD 17 29 31 38 40 58 67 71 | 0 0 0 0 108 95 102 112 105 522 EWS 0 0 0 0 0 0 121 305 535 639 791 | 751 710 710 725 1007 964 956 912 932 924 10056 - Total 1538 1796 1854 1859 1857 2309 2421 2676 2818 3247 3315 3514 | 204 192 188 188 188 210 201 148 369 2475 Gen 143 171 174 189 164 165 172 140 120 133 98 131 | 61 66 54 73 85 76 60 54 56 763 8 8 28 30 41 77 72 73 68 65 76 92 | 18 19 19 19 17 20 14 12 14 206 F ST 7 9 12 15 10 15 18 11 6 11 9 3 | 118 127 100 151 163 146 127 98 75 1447 G OBC 135 162 195 193 201 106 185 204 254 279 89 | 2 3 1 2 1 0 0 2 14 PWD 3 2 3 7 7 9 7 6 1 1 1 | 0 0 0 443 50 49 35 22 26 625 EWS 0 0 0 0 0 0 0 19 44 44 56 50 | 403 407 362 886 504 501 438 334 542 5530 Total 316 374 425 481 456 366 449 501 573 432 269 | 144 50 69 140 115 136 108 142 165 1284 Gen 0 0 0 0 0 0 0 0 7 7 4 91 123 124 118 | 0 0 0 0 0 0 0 0 0 0 0 0 0 0 0 0 0 0 0 | 0 0 0 0 0 0 0 0 0 0 0 0 0 0 0 0 0 0 0 | 0 0 0 0 0 0 0 0 0 0 0 0 0 0 0 0 0 0 0 | 0 0 0 0 0 0 0 0 0 0 0 0 0 0 0 0 0 0 0 | 0 0 0 0 0 0 0 0 0 0 0 0 0 0 0 0 0 0 0 | 144 50 69 140 115 136 108 142 165 1284 Total 0 0 0 0 0 0 0 87 87 87 87 87 87 87 87 87 87 | 751 710 710 725 1007 964 956 912 932 924 10056 UG 1538 1796 1854 1849 1849 12309 2421 2576 2818 3247 | 403 407 362 886 504 501 438 334 542 5530 Total PG 316 374 425 481 456 366 449 501 573 432 269 | 144 50 69 140 115 136 108 142 165 1284 PH.D 0 0 0 0 0 0 0 0 0 0 0 87 87 87 87 87 87 87 87 87 88 88 | 1298 1167 1156 2033 1583 1583 1458 1408 1631 16870 Total of PC+UG+ PHD 1854 2170 2279 2330 2313 2762 2957 3182 3542 4109 4071 4127 |
| Si. No. | Total Name of NIT Patna | 2015-16 2016-17 2017-18 2018-19 2019-20 2020-21 2021-22 2022-23 2023-24 2012-13 2013-14 2014-15 2016-18 2016-19 2019-20 2020-21 2020-22 2020-21 | 354 346 348 362 369 324 303 336 4303 336 4303 370 4303 370 4303 370 4303 4303 | 109 101 110 140 140 138 136 138 136 134 1469 SC 143 172 116 139 196 341 360 388 431 483 491 | 52 53 57 68 69 70 68 69 69 732 ST 61 80 54 60 82 155 169 209 229 229 | 222 192 207 281 260 247 258 2794 258 2794 26 OBC 282 320 198 227 441 802 864 884 934 1121 1136 | 14 18 18 15 30 25 37 26 31 22 236 17 29 31 38 38 40 58 67 69 71 70 78 | 0 0 0 0 108 95 102 112 105 522 EWS 0 0 0 0 0 0 0 0 0 | 751 710 710 725 1007 964 956 912 932 924 10056 Total 1538 1796 1854 1849 1857 2309 2421 2576 2818 3247 3315 | 204 192 188 210 201 148 369 2475 Gen 143 171 174 189 164 165 172 140 120 133 98 | 61 66 54 73 85 76 60 54 56 763 85 8C 28 30 41 77 72 23 68 65 76 69 69 69 69 69 69 69 69 69 69 69 69 69 | 18 19 19 19 17 20 14 206 FF ST 7 9 12 15 10 15 18 11 6 11 | 118 127 100 151 163 146 127 98 75 1447 G OBC 135 193 201 106 185 204 254 279 219 | 2 3 1 2 1 0 2 14 1 0 2 14 3 2 3 7 9 7 6 1 1 1 | 0 0 0 443 50 49 35 22 26 625 EWS 0 0 0 0 0 0 0 0 | 403 407 362 886 504 501 438 334 542 5530 Total 316 374 425 481 456 366 449 440 501 573 432 | 144 50 69 140 115 136 138 142 165 1284 Gen 0 0 0 0 0 0 0 0 0 0 0 0 0 | 0 0 0 0 0 0 0 0 0 0 0 0 0 0 0 0 0 0 0 | 0 0 0 0 0 0 0 0 0 0 0 0 0 0 0 0 0 0 0 | 0 0 0 0 0 0 0 0 0 0 0 0 0 0 0 0 0 0 0 | 0 0 0 0 0 0 0 0 0 0 0 0 0 0 0 0 0 0 0 | 0 0 0 0 0 0 0 0 0 0 0 0 0 0 0 0 0 0 0 | 144 50 69 140 115 136 108 142 165 1284 Total 0 0 0 0 0 0 87 87 166 223 289 324 | 751 710 710 725 1007 964 956 912 932 924 10056 1538 1796 1854 1849 1857 2309 2421 2576 2818 3247 3315 3514 | 403 407 362 886 504 501 438 334 542 5530 Total PG 316 374 425 481 456 366 449 440 501 573 432 | 144 50 69 140 115 136 108 142 165 1284 PH.D 0 0 0 0 0 0 87 87 166 223 289 324 | 1298 1167 1156 2033 1583 1593 1458 1408 1631 16870 Total of PG+UG+PHD 1854 2170 2279 2330 2313 2762 2957 3182 3542 4109 4071 4127 35696 |
| Si. No. | Total Name of NIT Patna Total | 2015-16 2016-17 2017-18 2019-20 2020-21 2021-22 2022-23 2023-24 Years 2012-13 2013-14 2014-15 2016-17 2017-18 2018-19 2019-20 2020-21 2021-22 2022-23 2023-24 | 354 346 348 362 369 324 303 336 4303 336 4303 370 4303 370 4303 370 4303 4303 | 109 101 110 140 1440 138 136 136 134 1469 SC 143 172 116 341 360 341 368 431 483 491 520 | 52 53 57 68 69 70 68 69 69 732 ST 61 80 54 60 82 155 169 187 229 240 254 1780 | 222 192 192 207 281 260 247 256 281 258 2794 JG OBC 282 320 198 227 441 802 864 934 1121 1136 1217 | 14 18 18 15 30 25 37 26 31 22 236 17 29 31 38 38 40 58 67 69 71 70 78 | 0 0 0 0 108 95 102 112 105 522 EWS 0 0 0 0 0 0 121 305 535 639 791 | 751 710 725 1007 964 956 912 932 924 10056 - Total 1538 1796 1854 1849 1857 2309 2421 2576 2818 3247 3315 3514 29094 | 204 192 188 188 188 210 201 148 369 2475 Gen 143 171 174 189 164 165 172 140 120 133 98 131 | 61 66 54 73 85 76 60 54 56 763 8 8 28 30 41 77 72 73 68 65 76 92 | 18 19 19 19 17 20 14 12 14 206 FF ST 7 9 12 15 10 15 18 11 9 3 126 | 118 127 100 151 163 146 127 98 75 1447 G OBC 135 162 195 193 201 106 185 204 254 279 89 | 2 3 1 2 1 0 0 2 14 PWD 3 2 3 7 7 9 7 6 1 1 1 | 0 0 0 443 50 49 35 22 26 625 EWS 0 0 0 0 0 0 0 19 44 44 56 50 | 403 407 362 886 504 501 438 334 542 5530 Total 316 374 425 481 456 366 449 501 573 432 269 5082 | 144 50 69 140 115 136 108 142 165 1284 Gen 0 0 0 0 0 0 0 0 7 7 4 91 123 124 118 | 0 0 0 0 0 0 0 0 0 0 0 0 0 0 0 0 0 0 0 | 0 0 0 0 0 0 0 0 0 0 0 0 0 0 0 0 0 0 0 | 0 0 0 0 0 0 0 0 0 0 0 0 0 0 0 0 0 0 0 | 0 0 0 0 0 0 0 0 0 0 0 0 0 0 0 0 0 0 0 | 0 0 0 0 0 0 0 0 0 0 0 0 0 0 0 0 0 0 0 | 144 50 69 140 115 136 108 142 165 1284 - Total 0 0 0 0 0 87 87 87 87 87 88 289 324 1520 | 751 710 710 725 1007 964 956 912 932 924 10056 1538 1796 1854 1849 1857 2309 2421 2576 2818 3247 3315 3514 | 403 407 362 886 504 501 438 334 542 5530 Total PG 316 374 425 481 456 366 449 501 573 432 269 | 144 50 69 140 115 136 108 142 165 1284 PH.D 0 0 0 0 0 0 0 0 0 0 0 87 87 87 87 87 87 87 87 87 88 88 | 1298 1167 1156 2033 1583 1583 1458 1408 1631 16870 Total of PC+UG+PHD 1854 2170 2279 2330 2313 2762 2957 33182 3542 4109 4071 4127 35696 |
| Si. No. | Total Name of NIT Patna | 2015-16 2016-17 2017-18 2019-20 2020-21 2021-22 2022-23 2023-24 Years 2012-13 2013-14 2014-15 2016-17 2017-18 2018-19 2019-20 2020-21 2022-23 2023-24 | 354 346 348 362 369 324 303 336 4303 336 4303 37 4303 37 4303 37 4303 37 4303 4303 | 109 101 110 140 140 148 138 136 136 136 134 1469 SC 143 172 116 139 196 341 360 348 431 483 491 520 3780 | 52 53 57 68 69 70 68 69 69 69 732 ST 61 80 54 60 82 155 169 229 240 254 1780 | 222 192 192 207 281 260 247 256 281 258 2794 JG OBC 0BC 864 884 934 1121 1136 1217 8426 OBC OBC | 14 18 18 15 30 25 37 26 31 22 236 PWD 17 29 31 38 40 58 67 69 71 70 78 606 | 0 0 0 0 108 95 102 112 105 522 EWS 0 0 0 0 0 0 0 0 121 305 535 690 791 2442 | 751 710 710 725 1007 964 956 912 932 924 10056 - Total 1538 1796 1854 1849 1857 2309 2421 2576 2818 3247 3315 3514 29094 | 204 192 188 188 198 188 210 201 148 369 2475 Gen 143 171 174 189 164 165 172 140 120 133 98 131 1800 | 61 66 54 73 85 76 60 54 56 763 8C 28 30 41 77 72 73 68 65 76 92 66 55 76 92 85 85 85 85 85 85 85 85 85 85 85 85 85 | 18 19 19 19 17 20 14 12 14 206 FF ST 7 9 12 15 10 15 18 11 9 3 126 | 118 127 100 151 163 146 127 98 75 1447 G OBC 135 162 195 190 106 185 201 204 254 279 219 89 2222 G OBC | 2 3 1 1 2 1 1 0 2 14 1 1 0 2 14 1 2 3 2 3 7 7 6 6 1 1 1 1 1 1 1 1 1 1 1 1 1 1 1 1 | 0 0 0 443 50 49 35 22 26 625 EWS 0 0 0 0 0 0 0 19 44 44 56 50 | 403 407 362 886 504 501 438 334 542 5530 Total 316 374 425 481 456 366 449 501 573 432 269 5082 | 144 50 69 140 115 136 108 142 165 1284 Gen 0 0 0 0 0 0 0 0 35 37 74 91 123 124 118 602 | 0 0 0 0 0 0 0 0 0 0 0 0 0 0 0 0 0 0 0 | 0 0 0 0 0 0 0 0 0 0 0 0 0 0 0 0 0 0 0 | 0 0 0 0 0 0 0 0 0 0 0 0 0 0 0 0 0 0 0 | 0 0 0 0 0 0 0 0 0 0 0 0 0 0 0 0 0 0 0 | 0 0 0 0 0 0 0 0 0 0 0 0 0 0 0 0 0 0 0 | 144 50 69 140 115 136 108 142 165 1284 Total 0 0 0 0 0 0 87 87 87 87 87 87 87 87 87 87 | 751 710 710 725 1007 964 956 912 932 924 10056 UG 1538 1796 1854 1849 1857 2309 2421 2576 2818 3247 3315 3514 29094 | 403 407 407 362 886 504 501 438 334 542 5530 Total PG 425 481 374 425 481 456 366 449 501 573 432 269 5082 | 144 50 69 140 115 136 108 142 165 1284 PH.D 0 0 0 0 0 87 87 87 87 87 87 87 87 87 87 | 1298 1167 1156 2033 1583 1593 1458 1408 1631 16870 Total of PG+UG+PHD 1854 2170 2279 2330 2313 2313 2762 2957 3182 3542 4109 4071 4127 35696 |
| Si. No. | Total Name of NIT Patna Total | 2015-16 2016-17 2017-18 2018-19 2019-20 2020-21 2021-22 2022-23 2023-24 Years 2014-15 2016-17 2017-18 2018-19 2019-20 2020-21 2021-22 2022-23 2023-24 | 354 346 336 488 362 369 324 303 336 4303 Gen 1035 1195 1455 1385 1190 971 970 929 870 808 688 654 12060 | 109 101 110 140 140 140 138 136 136 136 134 1469 SC 143 172 116 139 196 341 360 388 491 520 3780 | 52 53 57 68 69 70 68 69 69 732 ST 61 80 54 60 82 155 169 187 209 229 240 254 1780 | 222 192 207 281 260 247 256 281 258 2794 OBC 282 198 227 441 802 864 884 934 1121 1136 1217 8426 | 14 18 15 30 25 37 26 31 22 236 PWD 17 29 31 38 40 58 67 69 71 70 78 606 | 0 0 0 108 95 102 112 105 522 EWS 0 0 0 0 0 121 305 535 690 791 2442 | 751 710 710 725 1007 964 956 912 932 924 10056 Total 1538 1796 1854 1849 1857 2309 2421 2576 2818 3247 3315 3514 29094 Total | 204 192 188 198 188 210 201 148 369 2475 Gen 143 171 174 189 164 165 172 140 120 133 98 131 1800 | 61 66 54 73 85 76 60 54 56 763 8 8 8 763 8 8 9 2 8 9 9 6 6 8 6 9 7 7 7 7 7 7 7 7 7 7 7 7 7 7 7 7 7 7 | 18 19 19 19 17 20 14 12 14 206 F ST 7 9 12 15 18 11 9 3 126 F ST 7 | 118 127 100 151 163 146 127 98 75 1447 G OBC 135 162 195 193 201 106 185 204 254 279 219 89 2222 G OBC 43 | 2 3 1 2 1 0 1 0 2 14 1 0 2 14 2 3 3 7 9 9 7 6 1 1 1 1 1 1 1 1 1 1 1 1 1 1 1 1 1 1 | 0 0 0 443 50 49 35 22 26 625 EWS 0 0 0 0 0 0 0 0 19 44 45 49 35 0 0 0 0 0 0 0 0 0 0 0 0 0 0 0 0 0 0 | 403 407 362 886 504 501 438 334 542 5530 Total 316 374 425 481 456 366 449 440 501 573 432 269 5082 | 144 50 69 140 115 136 108 142 165 1284 Gen 0 0 0 0 0 0 0 0 35 37 74 91 123 124 115 602 | 0 0 0 0 0 0 0 0 0 0 0 0 0 0 0 0 0 0 0 | 0 0 0 0 0 0 0 0 0 0 0 0 0 0 0 0 0 0 0 | 0 0 0 0 0 0 0 0 0 0 0 0 0 0 0 0 0 0 0 | 0 0 0 0 0 0 0 0 0 0 0 0 0 0 0 0 0 0 0 | 0 0 0 0 0 0 0 0 0 0 0 0 0 0 0 0 0 0 0 | 144 50 69 140 115 136 108 142 165 1284 Total 0 0 0 0 0 87 87 166 223 289 324 344 1520 | 751 710 710 725 1007 964 956 912 932 924 10056 UG 1538 1796 1854 1849 1857 2309 2421 2576 2818 3247 3315 3514 29094 | 403 407 362 407 362 886 504 501 438 334 542 5530 Total PG 316 374 425 481 456 366 449 440 501 573 432 269 5082 | 144 50 69 140 115 138 142 165 1284 PH.D 0 0 0 0 0 0 87 87 166 223 289 324 344 1520 | 1298 1167 1156 2033 1583 1593 1458 1408 1631 16870 Total of P9+UG+ PHD 1854 1409 14127 1516 167 167 167 167 167 167 167 167 167 1 |
| Si. No. | Total Name of NIT Patna Total | 2015-16 2016-17 2017-18 2019-20 2020-21 2021-22 2022-23 2023-24 Years 2012-13 2013-14 2014-15 2016-17 2017-18 2018-19 2019-20 2020-21 2022-23 2023-24 | 354 346 348 362 369 324 303 336 4303 336 4303 37 4303 37 4303 37 4303 37 4303 4303 | 109 101 110 140 140 148 138 136 136 136 134 1469 SC 143 172 116 139 196 341 360 348 431 483 491 520 3780 | 52 53 57 68 69 70 68 69 69 69 732 ST 61 80 54 60 82 155 169 229 240 254 1780 | 222 192 192 207 281 260 247 256 281 258 2794 JG OBC 0BC 864 884 934 1121 1136 1217 8426 OBC OBC | 14 18 18 15 30 25 37 26 31 22 236 PWD 17 29 31 38 40 58 67 69 71 70 78 606 | 0 0 0 0 108 95 102 112 105 522 EWS 0 0 0 0 0 0 0 0 121 305 535 690 791 2442 | 751 710 710 725 1007 964 956 912 932 924 10056 - Total 1538 1796 1854 1849 1857 2309 2421 2576 2818 3247 3315 3514 29094 | 204 192 188 188 188 210 201 148 369 2475 Gen 143 171 174 189 164 165 172 140 120 133 98 131 1800 | 61 66 54 73 85 76 60 54 56 763 8C 28 30 41 77 72 73 68 65 76 92 66 57 713 | 18 19 19 19 17 20 14 12 14 206 F ST 7 9 12 15 10 15 18 11 6 11 9 3 126 | 118 127 100 151 163 146 127 98 75 1447 G OBC 135 162 195 190 106 185 201 204 254 279 219 89 2222 G OBC | 2 3 1 1 2 1 1 0 2 14 1 1 0 2 14 1 2 3 2 3 7 7 6 6 1 1 1 1 1 1 1 1 1 1 1 1 1 1 1 1 | 0 0 0 443 50 49 35 22 26 625 EWS 0 0 0 0 0 0 0 0 0 19 44 56 39 50 50 50 50 50 50 50 50 50 50 50 50 50 | 403 407 362 886 504 501 438 334 542 5530 Total 316 374 425 481 456 366 449 501 573 432 269 5082 | 144 50 69 140 115 136 108 142 165 1284 Gen 0 0 0 0 0 0 0 0 35 37 74 91 123 124 118 602 | 0 0 0 0 0 0 0 0 0 0 0 0 0 0 0 0 0 0 0 | 0 0 0 0 0 0 0 0 0 0 0 0 0 0 0 0 0 0 0 | 0 0 0 0 0 0 0 0 0 0 0 0 0 0 0 0 0 0 0 | 0 0 0 0 0 0 0 0 0 0 0 0 0 0 0 0 0 0 0 | 0 0 0 0 0 0 0 0 0 0 0 0 0 0 0 0 0 0 0 | 144 50 69 140 115 136 108 142 165 1284 Total 0 0 0 0 0 0 87 87 87 87 87 87 87 87 87 87 | 751 710 710 725 1007 964 956 912 932 924 10056 UG 1538 1796 1854 1849 1857 2309 2421 2576 2818 3247 3315 3514 29094 | 403 407 407 362 886 504 501 438 334 542 5530 Total PG 425 481 374 425 481 456 366 449 501 573 432 269 5082 | 144 50 69 140 115 136 108 142 165 1284 PH.D 0 0 0 0 0 87 87 87 87 87 87 87 87 87 87 | 1298 1167 1156 2033 1583 1583 1458 1408 1631 1687 Total of PC+UG+PHD 1854 2170 2279 2330 2313 2762 2957 3182 3542 4109 4071 4127 35696 Total of PC+UG+PHD |

| 1 | I | 2014-15 | 460 | 136 | 69 | 250 | 16 | 0 | 931 | 98 | 24 | 8 | 53 | 0 | 0 | 183 | 34 | 7 | 4 | 11 | 1 1 | 0 | 54 | 931 | 183 | 54 | 1168 |
|---------------|----------------------|---|--|---|---|---|---|---|--|--|--|--|--|--|---|--|--|--|--|---|---|--|--|---|---|---|--|
| | | 2014-15 | 432 | 132 | 66 | 236 | 17 | 0 | 883 | 104 | 31 | 14 | 56 | 0 | 0 | 205 | 38 | 6 | 1 | 13 | 5 | 0 | 63 | 883 | 205 | 63 | 1151 |
| | | 2016-17 | 406 | 123 | 68 | 231 | 13 | 0 | 841 | 103 | 28 | 13 | 52 | 3 | 0 | 199 | 58 | 6 | 2 | 30 | 1 | 0 | 97 | 841 | 199 | 97 | 1137 |
| | | 2017-18 | 456 | 138 | 70 | 247 | 11 | 0 | 922 | 112 | 28 | 13 | 60 | 0 | 0 | 213 | 91 | 9 | 2 | 36 | 1 | 0 | 139 | 922 | 213 | 139 | 1274 |
| 13 | Raipur | 2018-19 | 466 | 146 | 70 | 262 | 17 | 0 | 961 | 118 | 26 | 15 | 56 | 1 | 0 | 216 | 117 | 17 | 4 | 39 | 0 | 0 | 177 | 961 | 216 | 177 | 1354 |
| | | 2019-20 | 469 | 159 | 80 | 283 | 20 | 51 | 1062 | 110 | 33 | 10 | 63 | 6 | 13 | 235 | 66 | 16 | 4 | 33 | 0 | 1 | 120 | 1062 | 235 | 120 | 1417 |
| | | 2020-21 | 458 | 176 | 90 | 309 | 21 | 108 | 1162 | 117 | 40 | 13 | 70 | 1 | 22 | 263 | 51 | 11 | 0 | 32 | 2 | 2 | 98 | 1162 | 263 | 98 | 1523 |
| | | 2021-22 | 436 | 166 | 84 | 302 | 23 | 110 | 1121 | 117 | 38 | 14 | 52 | 1 | 19 | 241 | 0 | 0 | 0 | 0 | 0 | 0 | 0 | 1121 | 241 | 0 | 1362 |
| | | 2022-23 | 441 | 161 | 86 | 300 | 23 | 112 | 1123 | 119 | 39 | 13 | 65 | 0 | 19 | 255 | 51 | 16 | 5 | 43 | 0 | 6 | 121 | 1123 | 255 | 121 | 1499 |
| | | 2023-24 | 431 | 170 | 86 | 305 | 19 | 112 | 1123 | 132 | 45 | 19 | 68 | 2 | 24 | 290 | 120 | 34 | 11 | 98 | 0 | 14 | 277 | 1123 | 290 | 277 | 1690 |
| | Total | | 5348 | 1775 | 905 | 3208 | 209 | 493 | 11938 | 1294 | 376 | 149 | 680 | 16 | 97 | 2612 | 697 | 126 | 32 | 350 | 10 | 23 | 1238 | 11938 | 2612 | 1238 | 15788 |
| | | | | | | | | | | | | _ | _ | | | | | | | _ | | | | | | | Total of |
| SI. No. | Name of NIT | Years | 0 | sc | ST | OBC | PWD | EWS | Total | 0 | sc | ST P | OBC | PWD | EWS | Total | 0 | sc | PI | OBC | PWD | EWS | Total | UG | Total PG | PH.D | PG+UG+ |
| | | 2012-13 | Gen 1770 | 426 | 231 | 774 | 24 | 0 | 3225 | Gen 794 | 173 | 88 | 369 | 12 | 0 | 1436 | Gen 429 | 46 | ST | 119 | 2 | 0 | 609 | 3225 | 1436 | 609 | PHD 5270 |
| | | 2012-13 | 1870 | 470 | 244 | 925 | 24 | 0 | 3533 | 772 | 191 | 85 | 461 | 10 | 0 | 1519 | 498 | 44 | 14 | 154 | 2 | 0 | 712 | 3533 | 1519 | 712 | 5764 |
| | | 2013-14 | 1736 | 479 | 233 | 988 | 44 | 0 | 3480 | 637 | 156 | 75 | 359 | 29 | 0 | 1256 | 618 | 62 | 15 | 194 | 3 | 0 | 892 | 3480 | 1256 | 892 | 5628 |
| | | 2015-16 | 1745 | 479 | 244 | 996 | 55 | 0 | 3519 | 634 | 176 | 68 | 359 | 12 | 0 | 1249 | 597 | 59 | 13 | 210 | 3 | 0 | 882 | 3519 | 1249 | 882 | 5650 |
| | | 2016-17 | 1729 | 476 | 240 | 993 | 59 | 0 | 3497 | 592 | 199 | 64 | 440 | 9 | 0 | 1304 | 595 | 55 | 12 | 202 | 3 | 0 | 867 | 3497 | 1304 | 867 | 5668 |
| l | | 2017-18 | 1742 | 478 | 240 | 991 | 60 | 0 | 3511 | 530 | 175 | 60 | 405 | 7 | 0 | 1177 | 604 | 55 | 8 | 204 | 3 | 0 | 874 | 3511 | 1177 | 874 | 5562 |
| 14 | Rourkela | 2018-19 | 1754 | 473 | 252 | 1012 | 67 | 0 | 3558 | 532 | 168 | 67 | 404 | 4 | 0 | 1175 | 629 | 68 | 9 | 233 | 5 | 0 | 944 | 3558 | 1175 | 944 | 5677 |
| | | 2019-20 | 1786 | 508 | 257 | 1060 | 81 | 109 | 3801 | 533 | 189 | 64 | 447 | 6 | 50 | 1289 | 764 | 86 | 21 | 294 | 5 | 12 | 1182 | 3801 | 1289 | 1182 | 6272 |
| | | 2020-21 | 1880 | 583 | 294 | 1171 | 114 | 256 | 4298 | 546 | 201 | 77 | 492 | 8 | 146 | 1470 | 844 | 99 | 25 | 331 | 4 | 26 | 1329 | 4298 | 1470 | 1329 | 7097 |
| | | 2021-22 | 1899 | 647 | 321 | 1247 | 132 | 415 | 4661 | 642 | 230 | 81 | 536 | 6 | 205 | 1700 | 881 | 115 | 28 | 357 | 5 | 42 | 1428 | 4661 | 1700 | 1428 | 7789 |
| | | 2022-23 | 1828 | 680 | 338 | 1303 | 148 | 557 | 4854 | 554 | 220 | 65 | 503 | 2 | 187 | 1531 | 874 | 123 | 25 | 351 | 7 | 59 | 1439 | 4854 | 1531 | 1439 | 7824 |
| | Total | 2023-24 | 1755 21494 | 684 | 344 | 1314 | 153 | 619 1956 | 4869 | 535 | 219 | 70 864 | 505 5280 | 0 | 158 746 | 1487 | 834 | 125 | 24 | 332 2981 | 8 | 63 | 1386 12544 | 4869 46806 | 1487 | 1386 12544 | 7742 75943 |
| | Iotai | | 21494 | 6383 | 3238 | 12774 | 961 | 1956 | 46806 | 7301 | 2297 | 864 | 5280 | 105 | 746 | 16593 | 8167 | 937 | 207 | 2981 | 50 | 202 | 12544 | 46806 | 16593 | 12544 | 75943 |
| | | | | | L | JG | | | | | | Р | G | | | | | | Pl | HD | | | | | Total | | Total of |
| SI. No. | Name of NIT | Years | Gen | sc | ST | ОВС | PWD | EWS | Total | Gen | sc | ST | ОВС | PWD | EWS | Total | Gen | sc | ST | ОВС | PWD | EWS | Total | UG | PG | PH.D | PG+UG+ PHD |
| | | 2012-13 | 120 | 36 | 18 | 64 | 7 | 0 | 245 | 105 | 31 | 17 | 50 | 2 | 0 | 205 | 34 | 5 | 6 | 14 | | | 59 | 245 | 205 | 59 | 509 |
| | | 2013-14 | 295 | 89 | 44 | 158 | 18 | 0 | 604 | 138 | 42 | 24 | 81 | 1 | 0 | 286 | 28 | 8 | 4 | 20 | | | 60 | 604 | 286 | 60 | 950 |
| | | 2014-15 | 309 | 92 | 46 | 166 | 19 | 0 | 632 | 152 | 28 | 18 | 61 | 1 | 0 | 260 | 35 | 7 | 5 | 20 | | | 67 | 632 | 260 | 67 | 959 |
| | | 2015-16 | 309 | 92 | 46 | 166 | 19 | 0 | 632 | 177 | 46 | 23 | | 1 | 0 | | 71 | 15 | 5 | 36 | 1 | | 128 | 632 | 316 | 128 | 1076 |
| | | 2016-17 | 309 | 92 | 46 | 166 | 19 | 0 | 632 | 160 | 39 | 16 | | | 0 | 278 | 45 | 6 | 4 | 16 | | | 71 | 632 | 278 | 71 | 981 |
| | | 2017-18 | | | 46 | 166 | 19 | 0 | 632 | | 42 | 13 | | | | 277 | 60 | 17 | 5 | 15 | 1 | | 98 | 632 | 277 | 98 | 1007 |
| | | | | | | | | | | | | | | | | | | 17 | 5 | | | | | | | 90 | 1007 |
| 15 | Silchar | | 309 | 92 | | | | | | 163 | | | | | | | | 24 | _ | | | | | | | 204 | 1104 |
| 15 | Silchar | 2018-19 | 332 | 98 | 48 | 176 | 34 | 0 | 688 | 176 | 44 | 23 | 57 | 2 | 0 | 302 | 111 | 31 | 9 | 53 | _ | | 204 | 688 | 302 | 204 | 1194 |
| 15 | Silchar | 2018-19 2019-20 | 332 330 | 98 122 | 48 | 176 219 | 34 43 | 0 81 | 688 856 | 176 206 | 44 34 | 23 20 | 57 34 | 2 | 0 | 302 298 | 111 67 | 17 | 7 | 53 54 | 3 | 4 | 204 152 | 688 856 | 302 298 | 152 | 1306 |
| 15 | Silchar | 2018-19 2019-20 2020-21 | 332 330 340 | 98 122 126 | 48 61 63 | 176 219 227 | 34 43 44 | 0 81 84 | 688 856 884 | 176 206 243 | 44 34 50 | 23 20 13 | 57 34 69 | 2 0 0 | 0 4 21 | 302 298 396 | 111 67 125 | 17 16 | 7 | 53 54 78 | | 8 | 204 152 231 | 688 856 884 | 302 298 396 | 152 231 | 1306 1511 |
| 15 | Silchar | 2018-19 2019-20 2020-21 2021-22 | 332 330 340 340 | 98 122 126 126 | 48 61 63 63 | 176 219 227 227 | 34 43 44 44 | 0 81 84 84 | 688 856 884 884 | 176 206 243 196 | 44 34 50 44 | 23 20 13 18 | 57 34 69 65 | 2 0 0 | 0 4 21 17 | 302 298 396 341 | 111 67 125 109 | 17 16 21 | 7 4 14 | 53 54 78 61 | 3 | 8 | 204 152 231 210 | 688 856 884 884 | 302 298 396 341 | 152 231 210 | 1306 1511 1435 |
| 15 | Silchar | 2018-19 2019-20 2020-21 2021-22 2022-23 | 332 330 340 340 340 | 98 122 126 126 126 | 48 61 63 63 63 | 176 219 227 227 227 | 34 43 44 44 44 | 0 81 84 84 84 | 688 856 884 884 884 | 176 206 243 196 150 | 44 34 50 44 35 | 23 20 13 18 15 | 57 34 69 65 66 | 2 0 0 1 | 0 4 21 17 19 | 302 298 396 341 285 | 111 67 125 109 56 | 17 16 21 13 | 7 4 14 7 | 53 54 78 61 30 | | 8 4 5 | 204 152 231 210 111 | 688 856 884 884 884 | 302 298 396 341 285 | 152 231 210 111 | 1306 1511 1435 1280 |
| 15 | Silchar | 2018-19 2019-20 2020-21 2021-22 | 332 330 340 340 | 98 122 126 126 | 48 61 63 63 | 176 219 227 227 | 34 43 44 44 | 0 81 84 84 | 688 856 884 884 | 176 206 243 196 | 44 34 50 44 35 | 23 20 13 18 | 57 34 69 65 66 | 2 0 0 1 | 0 4 21 17 19 | 302 298 396 341 285 | 111 67 125 109 | 17 16 21 | 7 4 14 | 53 54 78 61 | | 8 | 204 152 231 210 | 688 856 884 884 | 302 298 396 341 | 152 231 210 | 1306 1511 1435 |
| | | 2018-19 2019-20 2020-21 2021-22 2022-23 | 332 330 340 340 340 | 98 122 126 126 126 | 48 61 63 63 63 63 | 176 219 227 227 227 227 232 | 34 43 44 44 44 | 0 81 84 84 84 | 688 856 884 884 884 | 176 206 243 196 150 | 44 34 50 44 35 | 23 20 13 18 15 25 | 57 34 69 65 66 74 | 2 0 0 1 | 0 4 21 17 19 | 302 298 396 341 285 | 111 67 125 109 56 | 17 16 21 13 | 7 4 14 7 8 | 53 54 78 61 30 21 | | 8 4 5 | 204 152 231 210 111 | 688 856 884 884 884 | 302 298 396 341 285 269 | 152 231 210 111 | 1306 1511 1435 1280 1269 |
| 15 SI. No. | Silchar Name of NIT | 2018-19 2019-20 2020-21 2021-22 2022-23 | 332 330 340 340 340 | 98 122 126 126 126 | 48 61 63 63 63 63 | 176 219 227 227 227 | 34 43 44 44 44 | 0 81 84 84 84 | 688 856 884 884 884 | 176 206 243 196 150 | 44 34 50 44 35 | 23 20 13 18 15 25 | 57 34 69 65 66 | 2 0 0 1 | 0 4 21 17 19 | 302 298 396 341 285 | 111 67 125 109 56 | 17 16 21 13 | 7 4 14 7 | 53 54 78 61 30 21 | | 8 4 5 | 204 152 231 210 111 | 688 856 884 884 884 | 302 298 396 341 285 | 152 231 210 111 | 1306 1511 1435 1280 1269 Total of PG+UG+ |
| | | 2018-19 2019-20 2020-21 2021-22 2022-23 2023-24 | 332 330 340 340 340 348 | 98 122 126 126 126 126 128 | 48 61 63 63 63 65 | 176 219 227 227 227 227 232 | 34 43 44 44 44 45 | 0 81 84 84 84 85 | 688 856 884 884 884 903 | 176 206 243 196 150 | 44 34 50 44 35 40 | 23 20 13 18 15 25 | 57 34 69 65 66 74 | 2 0 0 1 0 1 | 0 4 21 17 19 20 | 302 298 396 341 285 269 | 111 67 125 109 56 41 | 17 16 21 13 15 | 7 4 14 7 8 | 53 54 78 61 30 21 | 1 | 8 4 5 12 | 204 152 231 210 111 97 | 688 856 884 884 884 903 | 302 298 396 341 285 269 | 152 231 210 111 97 | 1306 1511 1435 1280 1269 |
| | | 2018-19 2019-20 2020-21 2021-22 2022-23 2023-24 Years 2012-13 2013-14 | 332 330 340 340 340 348 | 98 122 126 126 126 128 | 48 61 63 63 63 65 | 176 219 227 227 227 227 232 OBC OBC | 34 43 44 44 44 45 PWD 36 39 | 0 81 84 84 84 85 | 688 856 884 884 884 903 | 176 206 243 196 150 109 | 44 34 50 44 35 40 SC 99 | 23 20 13 18 15 25 P ST 54 51 | 57 34 69 65 66 74 G OBC 169 244 | 2 0 0 1 0 1 | 0 4 21 17 19 20 | 302 298 396 341 285 269 Total 944 906 | 111 67 125 109 56 41 Gen 345 374 | 17 16 21 13 15 | 7 4 14 7 8 | 53 54 78 61 30 21 | 1 PWD | 8 4 5 12 | 204 152 231 210 111 97 Total 420 452 | 688 856 884 884 903 UG 2827 2846 | 302 298 396 341 285 269 Total PG 944 906 | 152 231 210 111 97 | 1306 1511 1435 1280 1269 Total of PG+UG+ PHD 4191 4204 |
| | | 2018-19 2019-20 2020-21 2021-22 2022-23 2023-24 Years 2012-13 2013-14 2014-15 | 332 330 340 340 348 Gen 1574 1604 1601 | 98 122 126 126 126 128 SC 365 356 394 | 48 61 63 63 63 65 L ST 196 194 | 176 219 227 227 227 232 IG OBC 656 653 737 | 34 43 44 44 44 45 PWD 36 39 48 | 0 81 84 84 84 85 EWS 0 0 | 688 856 884 884 903 | 176 206 243 196 150 109 Gen 620 503 611 | 44 34 50 44 35 40 sc 99 105 120 | 23 20 13 18 15 25 P ST 54 51 63 | 57 34 69 65 66 74 G OBC 169 244 289 | 2 0 0 1 0 1 1 PWD 2 3 3 | 0 4 21 17 19 20 EWS 0 0 | 302 298 396 341 285 269 Total 944 906 1086 | 111 67 125 109 56 41 Gen 345 374 | 17 16 21 13 15 SC 23 22 27 | 7 4 14 7 8 PF ST 7 6 9 | 53 54 78 61 30 21 HD OBC 45 50 62 | 1 PWD 0 0 0 0 | 8 4 5 12 EWS 0 0 | 204 152 231 210 111 97 Total 420 452 539 | 884 884 884 903 UG 2827 2846 2971 | 302 298 396 341 285 269 Total PG 944 906 1086 | 152 231 210 111 97 PH.D 420 452 539 | 1306 1511 1435 1280 1269 Total of PG+UG+ PHD 4191 4204 4596 |
| | | 2018-19 2019-20 2020-21 2021-22 2022-23 2023-24 Years 2012-13 2013-14 2014-15 2015-16 | 332 330 340 340 340 348 Gen 1574 1604 1601 1686 | 98 122 126 126 126 128 SC 365 356 394 392 | 48 61 63 63 63 65 ST 196 194 191 | 176 219 227 227 227 232 IG OBC 656 653 737 725 | 34 43 44 44 44 45 PWD 36 39 48 43 | 0 81 84 84 84 85 EWS 0 0 | 688 856 884 884 903 | 176 206 243 196 150 109 Gen 620 503 611 651 | 44 34 50 44 35 40 SC 99 105 120 | 23 20 13 18 15 25 P ST 54 51 63 70 | 57 34 69 65 66 74 G OBC 169 244 289 234 | 2 0 0 0 1 1 0 0 1 1 1 1 1 1 1 1 1 1 1 1 | 0 4 21 17 19 20 EWS 0 0 0 | 302 298 396 341 285 269 Total 944 906 1086 1102 | 111 67 125 109 56 41 Gen 345 374 441 | 17 16 21 13 15 SC 23 22 27 32 | 7 4 14 7 8 PI ST 7 6 9 | 53 54 78 61 30 21 HD OBC 45 50 62 67 | 1 PWD 0 0 0 0 0 0 0 | 8 4 5 12 EWS 0 0 0 | 204 152 231 210 111 97 Total 420 452 539 558 | 688 856 884 884 903 UG 2827 2846 2971 3033 | 302 298 396 341 285 269 Total PG 944 906 1086 1102 | 152 231 210 1111 97 PH.D 420 452 539 558 | 1306 1511 1435 1280 1269 Total of PG+UG+ PHD 4191 4204 4596 4693 |
| | | 2018-19 2019-20 2020-21 2021-22 2022-23 2023-24 Years 2012-13 2013-14 2014-15 2015-16 2016-17 | 332 330 340 340 348 Gen 1574 1604 1601 1686 1634 | 98 122 126 126 126 128 SC 365 356 394 392 | 48 61 63 63 63 65 ST 196 194 191 187 | 176 219 227 227 227 232 OBC 656 653 737 725 742 | 34 43 44 44 44 45 PWD 36 39 48 43 | 0 81 84 84 84 85 EWS 0 0 0 | 688 856 884 884 884 903 Total 2827 2846 2971 3033 3021 | 176 206 243 196 150 109 Gen 620 503 611 651 562 | 44 34 50 44 35 40 SC 99 105 120 141 | 23 20 13 18 15 25 P ST 54 51 63 70 80 | 57 34 69 65 66 74 | 2 0 0 0 0 1 1 0 0 1 1 1 1 1 1 1 1 1 1 1 | 0 4 21 17 19 20 EWS 0 0 0 | 302 298 396 341 285 269 Total 944 906 1086 1102 | 111 67 125 109 56 41 Gen 345 374 441 449 | 17 16 21 13 15 SC 23 22 27 32 34 | 7 4 14 7 8 PI ST 7 6 9 10 | 53 54 78 61 30 21 HD OBC 45 50 62 67 73 | 1 PWD 0 0 0 0 0 0 0 0 0 0 0 0 0 0 0 0 0 0 0 | 8 4 5 12 EWS 0 0 0 0 0 0 0 0 0 | 204 152 231 210 111 97 Total 420 452 539 558 | 688 856 884 884 903 UG 2827 2846 2971 3033 3021 | 302 298 396 341 285 269 Total PG 944 906 1086 1102 | 152 231 210 111 97 PH.D 420 452 539 558 592 | 1306 1511 1435 1280 1269 Total of PG+UG+ PHD 4191 4204 4596 4693 4646 |
| | | 2018-19 2019-20 2020-21 2021-22 2022-23 2023-24 Years 2012-13 2013-14 2014-15 2016-17 2016-17 | 332 330 340 340 340 348 Gen 1574 1601 1686 1634 1631 | 98 122 126 126 126 128 128 SC 365 356 356 394 392 396 397 | 48 61 63 63 63 65 ST 196 194 191 187 197 201 | 176 219 227 227 227 232 OBC 656 653 737 725 742 725 | 34 43 44 44 44 45 PWD 36 39 48 43 52 51 | 0 81 84 84 84 85 0 0 0 0 | 688 856 884 884 884 903 - Total 2827 2846 2971 3033 3021 3005 | 176 206 243 196 150 109 Gen 620 503 611 651 562 595 | 44 34 50 44 35 40 SC 99 105 120 141 139 159 | 23 20 13 18 15 25 P ST 54 51 63 70 80 91 | 57 34 69 65 66 74 | 2 0 0 0 0 1 1 0 0 1 1 1 1 1 1 1 1 1 1 1 | 0 4 21 17 19 20 EWS 0 0 0 0 | 302 298 396 341 285 269 Total 944 906 1086 1102 1033 1135 | 111 67 125 109 56 41 Gen 345 374 441 449 475 481 | 17 16 21 13 15 SC 23 22 27 32 34 39 | 7 4 14 7 8 PI ST 7 6 9 10 10 | 53 54 78 61 30 21 HD OBC 45 50 62 67 73 87 | PWD 0 0 0 0 0 0 0 0 0 0 0 0 0 0 0 0 0 0 0 | 8 4 5 12 EWS 0 0 0 0 0 0 0 0 0 0 0 0 0 0 0 0 0 0 0 | 204 152 231 210 111 97 Total 420 452 539 558 592 619 | 688 856 884 884 884 903 UG 2827 2846 2971 3033 3021 3005 | 302 298 396 341 285 269 Total PG 944 906 1086 1102 1033 1135 | 152 231 210 1111 97 PH.D 420 452 539 558 592 619 | 1306 1511 1435 1280 1269 Total of PG+UG-PHD 4191 4204 4596 4693 4646 4759 |
| Sl. No. | Name of NIT | 2018-19 2019-20 2020-21 2021-22 2022-23 2023-24 Years 2012-13 2013-14 2014-15 2016-17 2017-18 2016-17 | 332 330 340 340 348 348 Gen 1574 1604 1604 1686 1634 1631 1597 | 98 122 126 126 126 128 SC 365 356 394 392 396 397 388 | 48 61 63 63 65 5 196 194 191 187 201 203 | 176 219 227 227 227 232 JG OBC 656 653 737 725 742 725 731 | 34 43 44 44 44 45 PWD 36 39 48 43 55 51 57 | 0 81 84 84 85 0 0 0 0 0 | 688 856 884 884 884 903 - Total 2827 2846 2971 3033 3021 3005 2976 | 176 206 243 196 150 109 Gen 620 503 611 651 562 595 | 44 34 50 44 35 40 SC 99 105 120 141 139 159 | 23 20 13 18 15 25 P P 54 51 63 70 80 91 98 | 57 34 69 65 66 74 G OBC 169 244 289 234 243 285 306 | 2 0 0 0 0 1 1 0 0 1 1 1 1 1 1 1 1 1 1 1 | 0 4 21 17 19 20 Ews 0 0 0 0 0 | 302 298 396 341 285 269 Total 944 906 1086 1102 1033 1135 1166 | 111 67 125 109 56 41 Gen 345 374 441 449 475 481 | 17 16 21 13 15 SC 23 22 27 32 34 39 42 | 7 4 14 7 8 8 PF ST 7 6 9 10 10 10 12 | 53 54 78 61 30 21 HD OBC 45 50 62 67 73 87 | PWD 0 0 0 0 0 0 0 0 0 0 0 0 0 0 0 0 0 0 0 | 8 4 5 12 EWS 0 0 0 0 0 0 0 0 0 0 0 0 0 0 0 0 0 0 0 | 204 152 231 210 111 97 Total 420 452 539 558 592 619 652 | 688 856 884 884 884 903 UG 2827 2846 2971 3033 3021 3005 2976 | 302 298 396 341 285 269 Total PG 944 906 1086 1102 1033 1135 | 152 231 210 1111 97 PH.D 420 452 539 558 592 619 652 | 1306 1511 1435 1280 1269 Total of PG+UG+ PHD 4191 4204 4596 4693 4693 4693 4759 |
| Sl. No. | Name of NIT | 2018-19 2019-20 2020-21 2021-22 2021-23 2023-24 Years 2012-13 2013-14 2014-15 2015-16 2016-17 2017-18 2018-19 2019-20 | 332 330 340 340 348 Gen 1574 1604 1601 1686 1631 1597 1561 | 98 122 126 126 126 128 SC 365 356 394 392 396 397 388 401 | 48 61 63 63 65 ST 196 194 191 187 201 203 205 | 176 219 227 227 227 232 IG OBC 656 653 737 725 742 725 731 762 | 34 43 44 44 44 45 PWD 36 39 48 43 52 51 57 59 | 0 81 84 84 85 EWS 0 0 0 0 0 0 0 | 688 856 884 884 884 903 Total 2827 2846 2971 3033 3021 3005 2976 3031 | 176 206 243 196 150 109 Gen 620 503 611 651 562 595 598 620 | 44 34 50 44 35 40 SC 99 105 120 141 139 160 182 | 23 20 13 18 15 25 P ST 54 51 63 70 80 91 98 88 | 57 34 69 65 66 74 G OBC 169 244 289 234 243 285 306 310 | 2 0 0 0 1 1 0 1 1 1 1 1 1 1 1 1 1 1 1 1 | 0 4 21 17 19 20 EWS 0 0 0 0 0 0 | 302 298 396 341 285 269 Total 944 906 1086 1102 1033 1135 1166 1227 | 111 67 125 109 56 41 Gen 345 374 441 449 475 481 485 515 | 17 16 21 13 15 SC 23 22 27 32 34 39 42 50 | 7 4 14 7 8 PH ST 7 6 9 10 10 12 12 20 | 53 54 78 61 30 21 HD OBC 45 50 62 67 73 87 113 146 | PWD 0 0 0 0 0 0 0 0 0 0 0 0 0 0 0 0 0 0 0 | 8 4 5 12 EWS 0 0 0 0 0 0 0 0 0 0 0 0 0 0 0 0 0 0 0 | 204 152 231 210 111 97 Total 420 452 539 558 592 619 652 731 | 688 856 884 884 884 903 UG 2827 2846 2971 3033 3021 3005 2976 | 302 298 396 341 285 269 Total PG 944 906 1086 1102 1033 1135 1166 1227 | 152 231 210 1111 97 PH.D 420 452 539 558 592 619 652 731 | 1306 1511 1435 1280 1269 1041 107 107 108 108 108 108 108 108 108 108 108 108 |
| Sl. No. | Name of NIT | 2018-19 2019-20 2020-21 2021-22 2022-23 2023-24 Years 2012-13 2013-14 2014-15 2016-17 2017-18 2018-19 2019-20 2020-21 | 332 330 340 340 348 Gen 1574 1604 1601 1686 1634 1631 1551 | 98 122 126 126 126 128 SC 365 356 394 392 396 397 388 401 440 | 48 61 63 63 63 65 ST 196 194 191 187 201 203 205 225 | 176 219 227 227 227 232 GG 656 653 737 725 742 725 731 762 814 | 34 43 44 44 45 PWD 36 39 48 43 52 51 57 59 66 | 0 81 84 84 85 EWS 0 0 0 0 0 0 0 0 0 43 | 688 856 884 884 884 903 Total 2827 2846 2971 3033 3021 3005 2976 3031 3224 | 176 206 243 196 150 109 Gen 620 503 611 651 562 595 598 620 686 | 44 34 50 44 35 40 SC 99 105 120 141 139 159 160 182 201 | 23 20 13 18 15 25 P ST 54 51 63 70 80 91 98 88 98 | 57 34 69 65 66 74 G OBC 169 244 289 234 243 285 306 310 367 | 2 0 0 1 0 1 2 3 3 6 9 5 4 4 3 3 | 0 4 21 17 19 20 EWS 0 0 0 0 0 0 0 0 24 72 | 302 298 396 341 285 269 Total 944 906 1086 1102 1033 1135 1166 1227 | 111 67 125 109 56 41 Gen 345 374 441 449 475 481 481 555 | 17 16 21 13 15 SC 23 22 27 32 34 39 42 50 86 | 7 4 14 7 8 ST 7 6 9 10 10 12 12 20 25 | 53 54 78 61 30 21 HD OBC 45 50 62 67 73 87 113 146 156 | PWD 0 0 0 0 0 0 0 0 0 0 0 0 0 0 0 0 0 0 0 | 8 4 4 5 12 EWS 0 0 0 0 0 0 0 0 0 0 0 0 0 0 0 0 0 0 0 | 204 152 231 210 1111 97 Total 420 452 539 558 592 619 652 731 860 | 688 856 884 884 884 903 UG 2827 2846 2971 3033 3021 3005 2976 3031 3224 | 302 298 396 341 285 269 Total PG 944 906 1102 1033 1135 1166 1227 | 152 231 210 1111 97 420 452 539 558 592 619 652 731 860 | 1306 1511 1435 1280 1269 Total of PG+UC+ PHD 4191 4204 4596 4693 4646 4759 4794 4989 5511 |
| Sl. No. | Name of NIT | 2018-19 2019-20 2020-21 2021-22 2022-23 2023-24 Years 2012-13 2013-14 2014-15 2016-17 2017-18 2018-19 2019-2020-21 2020-21 | 332 330 340 340 340 348 Gen 1574 1604 1601 1686 1631 1597 1561 | 98 122 126 126 126 128 SC 365 356 394 392 396 397 388 401 | 48 61 63 63 65 EL CL ST 196 194 191 187 201 203 205 225 238 | 176 219 227 227 227 232 IG OBC 656 653 737 725 742 725 731 762 | 34 43 44 44 44 45 PWD 36 39 48 43 52 51 57 59 | 0 81 84 84 85 EWS 0 0 0 0 0 0 0 | 688 856 884 884 884 903 Total 2827 2846 2971 3033 3021 3005 2976 3031 | 176 206 243 196 150 109 Gen 620 503 611 651 562 595 598 620 686 807 | 44 34 50 44 35 40 8C 99 105 120 141 139 159 160 182 201 221 | 23 20 13 18 15 25 P ST 54 51 63 70 80 91 98 88 | 57 34 69 65 66 74 G OBC 169 244 289 234 243 285 306 310 | 2 0 0 0 1 1 0 1 1 1 1 1 1 1 1 1 1 1 1 1 | 0 4 21 17 19 20 EWS 0 0 0 0 0 0 0 0 24 72 | 302 298 396 341 285 269 Total 944 906 1086 1102 1033 1135 1166 1227 | 111 67 125 109 56 41 Gen 345 374 441 449 475 481 485 515 | 17 16 21 13 15 SC 23 22 27 32 34 39 42 50 86 69 | 7 4 14 7 8 PI ST 7 6 9 10 10 12 12 20 25 25 | 53 54 78 61 30 21 HD OBC 45 50 62 67 73 87 113 146 | PWD 0 0 0 0 0 0 0 0 0 0 0 0 0 0 0 0 0 0 0 | 8 4 4 5 12 EWS 0 0 0 0 0 0 0 0 0 0 0 0 0 0 0 0 0 0 0 | 204 152 231 210 111 97 Total 420 452 539 558 592 619 652 731 | 688 856 884 884 884 903 UG 2827 2846 2971 3033 3021 3005 2976 | 302 298 396 341 285 269 Total PG 944 906 1086 1102 1033 1135 1166 1227 1427 | 152 231 210 1111 97 PH.D 420 452 539 558 592 619 652 731 860 870 | 1306 1511 1435 1280 1269 Total of PS+UG+ PS+UG+ PHD 4191 4204 4596 4693 4646 4759 4794 4989 5511 5761 |
| Sl. No. | Name of NIT | 2018-19 2019-20 2020-21 2021-22 2022-23 2023-24 Years 2012-13 2013-14 2014-15 2016-17 2017-18 2018-19 2019-20 2020-21 | 332 330 340 340 348 Gen 1574 1604 1604 1634 1631 1597 1561 1552 1494 | 98 122 126 126 126 128 128 SC 365 356 394 392 392 397 388 401 440 4475 | 48 61 63 63 63 65 ST 196 194 191 187 201 203 205 225 | 176 219 227 227 227 232 IG OBC 656 653 737 725 742 725 731 762 814 827 | 34 43 44 44 45 36 39 48 43 52 51 57 59 66 | 0 81 84 84 84 85 0 0 0 0 0 0 0 43 127 211 | 688 856 884 884 903 Total 2827 2846 2971 3033 3021 3005 2976 3031 3224 | 176 206 243 196 150 109 Gen 620 503 611 651 562 595 598 620 686 | 44 34 50 44 35 40 SC 99 105 120 141 139 159 160 182 201 | 23 20 13 18 15 25 PP ST 54 51 63 70 80 91 98 88 98 | 57 34 69 65 66 74 G OBC 169 244 289 234 243 285 306 310 367 363 | 2 0 0 1 0 1 2 3 3 6 9 5 4 4 3 3 2 | 0 4 21 17 19 20 EWS 0 0 0 0 0 0 0 0 24 72 | 302 298 396 341 285 269 Total 944 906 1086 1102 1033 1135 1166 1227 1427 | 1111 67 125 109 56 41 345 374 441 449 475 481 485 515 593 571 | 17 16 21 13 15 SC 23 22 27 32 34 39 42 50 86 | 7 4 14 7 8 ST 7 6 9 10 10 12 12 20 25 | 53 54 78 61 30 21 HD OBC 45 50 62 67 73 87 113 146 202 | PWD 0 0 0 0 0 0 0 0 0 0 0 0 0 0 0 0 0 0 0 | 8 4 4 5 12 EWS 0 0 0 0 0 0 0 0 0 0 0 0 0 0 0 0 0 0 0 | 204 152 231 210 111 97 Total 420 452 539 558 592 619 652 731 860 870 | 688 856 884 884 903 UG 2827 2846 2971 3033 3021 3005 2976 3331 3224 | 302 298 396 341 285 269 Total PG 944 906 1102 1033 1135 1166 1227 | 152 231 210 1111 97 420 452 539 558 592 619 652 731 860 | 1306 1511 1435 1280 1269 Total of PG+UC+ PHD 4191 4204 4596 4693 4646 4759 4794 4989 5511 |
| Sl. No. | Name of NIT | 2018-19 2019-20 2020-21 2021-22 2021-23 2023-24 Years 2012-13 2013-14 2013-14 2016-17 2017-18 2017-18 2019-20 2020-21 2020-21 2020-22 | 332 330 340 340 348 Gen 1574 1604 1601 1686 1631 1597 1561 1597 1494 | 98 122 126 126 126 128 SC 365 356 394 392 396 397 388 401 440 475 494 | 48 61 63 63 63 65 ST 194 191 187 201 203 205 225 238 242 | 176 219 227 227 227 232 IG OBC 656 653 737 725 742 725 731 762 814 827 869 | 34 43 44 44 45 PWD 36 39 48 43 52 51 57 59 66 76 | 0 81 84 84 84 85 0 0 0 0 0 0 0 0 2 127 211 290 | 688 856 884 884 884 903 - Total 2827 2846 2971 3033 3021 2976 3031 3224 3321 3367 | 176 206 243 196 150 109 Gen 620 503 611 651 562 598 620 686 807 788 | 44 34 50 44 35 40 8C 99 105 120 141 139 160 182 201 185 | 23 20 13 18 15 25 F ST 63 70 80 91 98 88 98 98 100 87 | 57 34 69 65 66 74 G OBC 169 244 289 234 243 285 306 310 367 363 309 | 2 0 0 0 1 1 0 0 1 1 1 1 1 1 1 1 1 1 1 1 | 0 4 21 17 19 20 EWS 0 0 0 0 0 0 0 0 0 24 77 83 | 302 298 396 341 285 269 Total 906 1086 1102 1033 1135 1166 1227 1427 1453 | 111 67 125 109 56 41 345 374 441 449 475 515 593 571 568 | 17 16 21 13 15 SC 23 22 27 27 34 39 42 50 86 69 73 | 7 4 14 7 8 PH ST 7 6 9 10 10 12 12 20 25 25 | 53 54 78 61 30 21 HD OBC 45 50 62 67 73 87 113 146 156 202 207 | PWD 0 0 0 0 0 0 0 0 0 0 0 0 0 0 0 0 0 0 0 | 8 4 5 12 EWS 0 0 0 0 0 0 0 0 0 0 0 0 0 0 0 0 14 14 | 204 152 231 210 111 97 Total 420 452 539 558 592 619 652 731 860 870 887 | 688 856 884 884 884 903 UG 2827 2846 2971 3033 3021 3005 2976 3031 3221 3367 | 302 298 396 341 285 269 Total PG 906 1086 1102 1033 1135 1166 1227 1427 1570 | 152 231 210 1111 97 420 452 539 558 592 619 652 731 860 870 | 1306 1511 1435 1280 1269 Total of PG+UG+ PHD 4191 4204 4596 4693 4646 4759 4794 4989 5511 5761 5767 |
| Sl. No. | Name of NIT Surat | 2018-19 2019-20 2020-21 2021-22 2021-23 2023-24 Years 2012-13 2013-14 2013-14 2016-17 2017-18 2017-18 2019-20 2020-21 2020-21 2020-22 | 332 330 340 340 348 348 56n 1574 1604 1601 1686 1634 1631 1597 1561 1552 1494 1398 1581 | 98 122 126 126 126 128 SC 365 356 394 392 396 397 388 401 440 475 494 | 48 61 63 63 63 65 ST 196 194 191 187 201 203 205 225 238 242 256 2535 | 176 219 227 227 232 IG OBC 656 653 737 725 742 725 731 762 814 827 869 865 9106 | 34 43 44 44 44 45 PWD 36 39 48 43 52 51 57 59 66 76 74 60 | 0 81 84 84 84 85 0 0 0 0 0 0 0 0 0 43 127 211 290 332 | 688 856 884 884 903 Total 2827 2846 2971 3033 3021 3005 2976 3031 3224 3321 3367 3618 | 176 206 243 196 109 620 620 503 611 661 562 595 598 620 686 807 788 | 44 34 50 44 35 40 99 105 120 141 139 159 160 182 201 221 185 182 | 23 20 13 18 155 25 P ST 54 51 63 70 80 91 98 88 98 88 98 100 87 85 965 | 57 34 69 65 666 74 G OBC 169 244 289 234 243 285 306 310 367 363 309 292 3411 | 2 0 0 0 1 1 2 3 3 6 9 5 4 4 3 3 3 2 1 | 0 4 21 17 19 20 EWS 0 0 0 0 0 0 24 72 77 83 74 | 302 298 396 341 285 269 Total 944 906 1086 1102 1033 1135 1166 1227 1427 1570 1453 1367 | 1111 67 125 109 56 41 345 374 441 449 475 481 481 515 593 571 568 568 521 | 17 16 21 13 15 SC 23 22 27 32 34 39 42 50 86 69 73 81 | 7 4 14 7 8 PF ST 7 6 9 10 12 12 20 25 25 28 189 | 53 54 78 61 30 21 HD OBC 45 50 62 67 73 87 113 146 156 202 207 203 | PWD 0 0 0 0 0 0 0 0 0 0 0 0 0 0 0 0 0 0 0 | 8 4 4 5 12 EWS 0 0 0 0 0 0 0 0 0 0 0 0 0 0 0 0 0 0 0 | 204 152 231 210 111 97 Total 420 452 539 619 652 731 860 870 887 856 | 688 856 884 884 903 UG 2827 2846 2971 3033 3021 3005 2976 3031 3224 3321 3367 3618 | 302 298 396 341 285 269 Total PG 944 906 1086 1102 1033 1135 1166 1227 1457 1457 1457 1453 | 152 231 210 1111 97 PH.D 420 452 539 558 592 619 662 731 860 870 887 856 | 1306 1511 1435 1280 1269 1764 of PG+UG-PHD 4191 4191 4596 4693 4646 4759 4794 4989 5511 5761 5707 5841 59692 |
| Sl. No. | Name of NIT Surat | 2018-19 2019-20 2020-21 2021-22 2021-23 2023-24 Years 2012-13 2013-14 2013-14 2016-17 2017-18 2017-18 2019-20 2020-21 2020-21 2020-22 | 332 330 340 340 348 348 Gen 1574 1604 1604 1634 1634 1634 1597 1561 1552 1494 1398 1581 | 98 122 126 126 126 128 SC 365 356 394 392 396 397 388 401 440 475 494 524 5022 | 48 61 63 63 63 65 196 194 191 187 201 203 205 226 238 242 256 | 176 219 227 227 232 0BC 656 653 737 725 742 725 731 762 814 827 869 865 9106 | 34 43 44 44 45 PWD 36 39 48 43 52 51 57 69 66 76 60 661 | 0 81 84 84 84 85 0 0 0 0 0 0 0 43 127 211 290 332 | 688 856 884 884 884 903 Total 2827 2846 2971 3005 2976 3031 3224 3321 3618 37240 | 176 206 243 196 150 109 Gen 620 503 611 562 598 620 686 807 788 733 77774 | 44 34 50 44 355 40 99 105 120 141 139 159 160 182 201 221 185 182 | 23 20 13 18 15 25 P ST 54 51 63 70 80 91 98 88 98 100 87 85 965 | 57 34 69 65 66 74 G OBC 169 244 289 234 243 285 306 310 367 363 309 292 3411 | 2 0 0 0 1 1 0 2 3 3 6 9 5 4 3 3 2 1 1 1 | 0 4 21 17 19 20 0 0 0 0 0 0 0 24 72 77 83 74 | 302 298 396 341 285 269 Total 944 906 1086 1102 1033 1135 1166 1227 1427 1570 1453 1367 14416 | 1111 67 125 109 56 41 345 374 441 449 475 481 485 515 593 571 568 521 5818 | 17 16 21 13 15 SC 23 22 27 32 34 39 42 50 86 69 73 81 578 | 7 4 14 7 8 8 FF 6 9 10 10 12 20 25 25 28 189 | 53 54 78 61 78 61 30 21 HD OBC 45 50 62 67 73 87 113 146 156 202 207 203 1411 | 1 PWD 0 0 0 0 0 0 0 0 0 0 0 0 0 0 0 0 0 0 0 | 8 4 5 12 EWS 0 0 0 0 0 0 0 0 0 0 0 0 0 0 0 0 0 0 0 | 204 152 231 210 111 97 Total 420 452 539 558 592 619 652 731 860 870 887 886 8036 | 688 856 884 884 903 UG 2827 2846 2971 3033 3021 3005 2976 3031 3224 3321 3367 3618 | 302 298 396 341 285 269 Total PG 944 906 1102 1033 1135 1166 1227 1427 1570 1453 1367 Total | 152 231 210 111 97 PH.D 420 452 539 558 592 619 860 870 887 886 8036 | 1306 1511 1435 1280 1269 Total of PB-UG- PHD 4191 4204 4596 4693 4646 4759 4794 4989 5511 5761 5707 5841 |
| Sl. No. | Name of NIT Surat | 2018-19 2019-20 2020-21 2021-22 2022-23 2023-24 Years 2012-13 2013-14 2014-15 2016-17 2017-18 2018-19 2019-20 2020-21 2021-22 2022-23 2023-24 | 332 330 340 340 340 348 Gen 1574 1604 1601 1686 1634 1631 1591 1561 1552 1494 1398 1381 1881 1881 | 98 122 126 126 126 126 128 SC 365 356 394 392 396 397 388 401 440 475 494 524 5022 | 48 61 63 63 65 65 196 194 191 187 201 203 205 225 238 242 256 2535 | 176 219 227 227 227 227 232 G 656 653 737 725 742 726 731 762 814 827 869 865 9106 | 34 43 44 44 44 45 PWD 36 39 48 43 52 51 57 59 66 76 74 60 661 | 0 81 84 84 85 0 0 0 0 0 0 0 0 43 127 211 290 332 1003 | 688 856 884 884 884 903 Total 2827 2846 2971 3005 2976 3031 3224 3321 3361 3618 37240 | 176 206 243 196 150 109 Gen 620 503 611 562 595 698 620 686 807 787 7774 | 44 34 50 44 35 40 80 99 105 120 121 139 169 160 182 201 221 185 182 189 185 185 | 23 20 13 18 15 25 PT 54 51 63 70 80 91 98 88 98 100 87 85 965 | 57 34 69 65 66 74 G OBC 189 244 289 234 243 285 306 367 363 309 292 3411 G OBC | 2 0 0 0 1 1 2 3 3 6 9 5 4 4 3 3 2 1 1 1 1 | 0 4 21 17 19 20 8 8 0 0 0 0 0 0 0 0 0 24 72 77 83 74 330 | 302 298 396 341 285 269 Total 944 906 1086 1102 1033 1135 1166 1227 1427 1457 1450 1367 14416 | 1111 67 125 109 56 41 Gen 345 374 441 449 475 481 485 515 593 571 568 521 5818 | 17 16 21 13 15 SC 23 22 27 34 39 42 50 86 69 73 81 578 | 7 4 14 7 8 8 FF 37 6 9 10 10 10 12 22 25 25 25 28 189 | 53 54 78 61 78 61 30 21 HD OBC 45 50 62 67 73 87 113 146 156 202 207 203 1411 HD OBC | PWD 0 0 0 0 0 0 0 0 0 0 0 0 0 0 0 0 0 0 0 | 8 4 5 12 EWS 0 0 0 0 0 0 0 0 0 0 0 0 0 0 0 0 0 0 0 | 204 152 231 210 111 97 Total 420 452 539 558 592 619 652 731 860 870 887 856 8036 | 688 856 884 884 884 903 UG 2827 2846 2971 3033 3021 3005 2976 3031 3224 3321 3367 3618 | 302 298 396 341 285 269 Total PG 944 906 1086 1102 1033 1135 1166 1227 1427 1457 1453 1367 14416 | 152 231 210 111 97 PH.D 420 452 539 558 592 619 652 731 860 870 887 886 8036 | 1306 1511 1435 1280 1280 1269 Total of PG+UG+PHD 4191 4204 4596 4693 4646 4759 4794 4989 5511 5761 5707 5841 59692 Total of PG+UG+PHD |
| Sl. No. | Name of NIT Surat | 2018-19 2019-20 2020-21 2021-22 2022-23 2023-24 Years 2012-13 2013-14 2014-15 2015-16 2016-17 2017-18 2018-19 2020-21 2020-21 2021-22 2022-23 2023-24 Years 2012-13 | 332 330 340 340 340 348 Gen 1574 1604 1601 1634 1631 1597 1494 1398 1581 18913 | 98 122 126 126 126 128 SC 365 356 394 392 396 397 388 401 440 475 494 5022 | 48 61 63 63 63 65 57 196 194 191 187 201 203 205 228 238 242 256 2535 | 176 219 227 227 227 227 232 G OBC 656 653 737 725 742 725 731 762 869 869 865 9106 | 34 43 44 44 44 45 PWD 36 39 48 43 52 51 57 59 66 76 74 60 661 | 0 81 84 84 84 85 0 0 0 0 0 0 0 0 0 43 127 211 290 332 1003 | 688 856 884 884 884 903 Total 2827 2846 2971 3005 2976 3031 3224 3321 3367 3618 37240 | 176 206 243 196 150 109 Gen 620 503 611 5562 595 598 620 686 807 788 733 7774 | 44 34 50 44 35 40 8C 99 105 120 141 139 159 160 182 201 221 185 182 285 187 188 189 189 180 180 180 180 180 180 180 180 | 23 20 13 18 15 25 P ST 54 51 63 70 80 91 98 88 98 1000 87 85 965 | 57 34 69 65 66 74 G OBC 169 244 289 234 285 306 310 367 363 309 292 3411 G OBC 8 | 2 0 0 0 1 1 2 3 3 6 9 5 4 4 3 3 2 1 1 1 4 2 | 0 4 21 17 19 20 8 8 8 0 0 0 0 0 0 0 0 0 0 0 0 0 2 4 77 8 77 8 8 77 8 77 8 8 77 8 77 8 7 | 302 298 396 341 285 269 Total 944 906 1086 1102 1033 1135 1166 1227 1427 1457 14416 Total | 1111 67 125 109 56 41 345 374 441 449 485 571 588 571 588 6en 3 | 17 16 21 13 15 SC 23 22 27 32 27 32 42 50 86 69 73 81 578 | 7 4 14 7 8 PH ST 7 6 9 10 10 12 22 25 25 25 25 28 189 | 53 54 78 61 30 21 HD OBC 45 50 62 67 73 87 113 146 156 202 207 203 1411 HD OBC 0 | PWD 0 0 0 0 0 0 0 0 0 0 0 0 0 0 0 0 0 0 0 | 8 4 5 12 EWS 0 0 0 0 0 0 0 0 0 0 0 0 0 0 0 0 0 0 0 | 204 152 231 210 111 97 Total 420 452 539 558 592 619 652 731 860 870 887 886 8036 | 688 856 884 884 884 903 UG 2827 2846 2971 3005 2976 3031 3224 3321 3367 3618 37240 | 302 298 396 341 285 269 Total PG 944 906 1086 1102 1033 1135 1166 1227 1427 1570 1453 1367 14416 Total PG 66 | 152 231 210 1111 97 PH.D 420 452 539 558 592 619 652 731 860 870 887 886 8036 | 1306 1511 1435 1280 1269 Total of PG+UG+PHD 4204 4596 4693 4646 4759 4794 4989 5511 5761 5707 5841 58692 Total of PG+UG+PHD 683 |
| Sl. No. | Name of NIT Surat | 2018-19 2019-20 2020-21 2021-22 2022-23 2023-24 Years 2012-13 2013-14 2015-16 2016-17 2017-18 2019-20 2020-21 2021-22 2022-23 2023-24 | 332 330 340 340 348 Gen 1574 1604 1604 1631 1597 1561 1597 1561 1592 1494 1398 1581 18913 | 98 122 126 126 128 128 SC 365 356 356 394 392 396 397 388 401 440 475 494 524 5022 | 48 61 63 63 63 65 ST 196 194 191 187 197 201 205 225 238 242 256 2535 | 176 219 227 227 232 IG OBC 656 653 737 725 742 725 742 725 814 827 869 865 9106 OBC 102 | 34 43 44 44 45 PWD 36 39 48 43 52 51 57 59 66 74 60 661 | 0 81 84 84 84 85 0 0 0 0 0 0 0 0 0 0 43 127 211 290 332 1003 | 688 856 884 884 903 Total 2827 2846 2971 3033 3021 3005 2976 3031 3224 3367 3618 37240 Total | 176 206 243 196 150 109 Gen 620 503 661 651 562 595 620 686 788 733 7774 Gen 48 | 44 34 50 44 35 40 8C 99 105 120 141 139 160 182 201 185 182 1894 | 23 20 13 18 155 25 P ST 54 51 63 70 80 91 98 88 98 98 98 70 87 85 965 | 57 34 69 65 666 74 G OBC 169 244 289 234 243 285 306 310 367 367 363 309 292 3411 G OBC 8 | 2 0 0 0 1 1 0 1 2 3 3 6 9 5 4 4 3 3 2 1 1 1 4 2 | 0 4 21 17 19 20 0 0 0 0 0 0 0 0 24 72 77 83 74 330 | 302 298 396 341 285 269 Total 944 906 1086 1102 1033 1135 1166 1227 1427 1453 1367 14416 | 1111 67 125 109 56 41 345 374 441 449 475 481 515 593 571 568 521 5818 | 17 16 21 13 15 SC 23 22 27 32 27 32 42 50 86 69 73 81 578 | 7 4 14 7 8 8 PH ST 6 9 10 12 12 20 25 25 28 189 PH ST 0 0 | 53 54 78 61 30 21 HD OBC 45 50 62 67 73 87 113 146 156 202 207 203 1411 HD OBC 0 | 1 | 8 4 5 12 EWS 0 0 0 0 0 0 0 0 0 0 0 0 0 0 0 0 0 0 0 | 204 152 231 210 111 97 Total 420 452 539 558 592 619 652 731 860 887 856 8036 | 688 856 884 884 903 UG 2827 2846 2971 3033 3021 3005 2976 3031 3224 3367 3618 37240 UG 613 | 302 298 396 341 285 269 Total PG 944 906 1102 1033 1135 1166 1227 1427 1453 1367 14416 Total PG | 152 231 210 1111 97 PH.D 420 452 539 558 592 619 652 731 887 886 8036 | 1306 1511 1435 1280 1269 176tal of PPHD 4191 4204 4596 4693 4646 4759 4794 4989 5511 5761 5707 5841 59622 Total of PG+UG+PHD 683 681 |
| Sl. No. | Name of NIT Surat | 2018-19 2019-20 2020-21 2021-22 2021-23 2023-24 Years 2012-13 2013-14 2014-15 2016-17 2017-18 2019-20 2020-21 2021-22 2021-22 2021-22 2021-22 2021-22 2021-22 2021-22 2021-22 2021-22 2021-22 2021-22 2021-22 2021-22 2021-22 2021-22 2021-22 2021-22 2021-23 2023-24 | 332 330 340 340 348 Gen 1574 1604 1604 1631 1597 1561 1552 1494 1398 1581 18913 Gen 402 210 317 | 98 122 126 126 126 128 SC 365 356 394 392 396 397 388 401 440 475 494 524 5022 | 48 61 63 63 63 65 ST 196 194 191 187 201 203 205 225 238 242 256 2535 | 176 219 227 227 232 06 656 653 737 725 742 725 744 725 966 814 827 869 865 9106 0BC 102 150 141 | 34 43 44 44 44 45 PWD 36 39 48 43 52 51 57 59 66 76 60 661 PWD 0 5 12 | 0 81 84 84 84 85 0 0 0 0 0 0 0 43 127 211 290 332 1003 | 688 856 884 884 903 Total 2827 2846 2971 3033 3021 3005 2976 3031 3224 3327 3618 37240 Total | 176 206 243 196 150 109 Gen 620 503 611 562 595 620 686 807 788 733 7774 Gen 48 67 | 44 34 50 44 35 40 99 105 120 141 139 159 169 182 201 221 185 182 1894 | 23 20 13 18 15 25 P ST 54 51 63 70 80 91 98 88 98 100 87 85 965 P ST 4 6 7 | 57 34 69 65 66 74 G OBC 169 244 289 234 243 285 306 310 367 363 309 292 3411 G OBC 8 21 23 | 2 0 0 1 1 2 3 3 3 6 9 5 4 4 3 3 2 1 1 1 4 2 | 0 4 21 17 19 20 0 0 0 0 0 0 0 0 24 72 77 73 330 EWS 0 0 | 302 298 396 341 285 269 Total 944 906 1086 1102 1033 1135 1166 1227 1427 1570 1457 1467 Total | 1111 67 125 109 56 41 Gen 345 374 441 449 475 481 485 515 593 571 5818 Gen 3 26 7 | 17 16 21 13 15 SC 23 22 27 32 34 39 42 50 86 69 73 81 578 | 7 4 14 7 8 8 FF 6 9 10 10 12 20 25 25 28 189 FF ST 0 0 | 53 54 78 61 78 61 30 21 HD OBC 45 50 62 67 73 87 1146 156 2007 203 1411 HD OBC 0 0 | 1 | 8 4 5 12 EWS 0 0 0 0 0 0 0 0 0 0 0 0 0 0 0 0 0 0 0 | 204 152 231 210 111 97 Total 420 452 539 619 652 731 860 870 887 856 8036 Total | 688 856 884 884 903 UG 2827 2846 2971 3033 3021 3005 2976 3031 3224 3327 3618 37240 UG 613 482 581 | 302 298 396 341 285 269 Total PG 944 906 1102 1033 1135 1166 1227 1427 1570 1453 1367 14416 Total PG 66 103 131 | 152 231 210 111 97 PH.D 420 452 539 558 592 619 652 731 860 870 887 856 8036 | 1306 1511 1435 1280 1269 Total of PG+UG-PHD 4191 4204 4596 4693 4646 4759 4759 4794 5561 5707 5841 59692 Total of PG+UG-PHD 683 611 719 |
| Sl. No. | Name of NIT Surat | 2018-19 2019-20 2020-21 2021-22 2022-23 2023-24 Years 2012-13 2013-14 2015-16 2016-17 2017-18 2019-20 2020-21 2021-22 2022-23 2023-24 | 332 330 340 340 348 Gen 1574 1604 1604 1631 1597 1561 1597 1561 1592 1494 1398 1581 18913 | 98 122 126 126 128 128 SC 365 356 356 394 392 396 397 388 401 440 475 494 524 5022 | 48 61 63 63 63 65 ST 196 194 191 187 197 201 205 225 238 242 256 2535 | 176 219 227 227 232 IG OBC 656 653 737 725 742 725 742 725 814 827 869 865 9106 OBC 102 | 34 43 44 44 45 PWD 36 39 48 43 52 51 57 59 66 74 60 661 | 0 81 84 84 84 85 0 0 0 0 0 0 0 0 0 0 43 127 211 290 332 1003 | 688 856 884 884 903 Total 2827 2846 2971 3033 3021 3005 2976 3031 3224 3367 3618 37240 Total | 176 206 243 196 150 109 Gen 620 503 661 651 562 595 620 686 788 733 7774 Gen 48 | 44 34 50 44 35 40 8C 99 105 120 141 139 160 182 201 185 182 1894 | 23 20 13 18 155 25 P ST 54 51 63 70 80 91 98 88 98 98 98 70 87 85 965 | 57 34 69 65 666 74 G OBC 169 244 289 234 243 285 306 310 367 367 363 309 292 3411 G OBC 8 | 2 0 0 0 1 1 0 1 2 3 3 6 9 5 4 4 3 3 2 1 1 1 4 2 | 0 4 21 17 19 20 0 0 0 0 0 0 0 0 24 72 77 83 74 330 | 302 298 396 341 285 269 Total 944 906 1086 1102 1033 1135 1166 1227 1427 1453 1367 14416 | 1111 67 125 109 56 41 345 374 441 449 475 481 515 593 571 568 521 5818 | 17 16 21 13 15 SC 23 22 27 32 27 32 42 50 86 69 73 81 578 | 7 4 14 7 8 8 PH ST 6 9 10 12 12 20 25 25 28 189 PH ST 0 0 | 53 54 78 61 30 21 HD OBC 45 50 62 67 73 87 113 146 156 202 207 203 1411 HD OBC 0 | 1 | 8 4 5 12 EWS 0 0 0 0 0 0 0 0 0 0 0 0 0 0 0 0 0 0 0 | 204 152 231 210 111 97 Total 420 452 539 558 592 619 652 731 860 887 856 8036 | 688 856 884 884 903 UG 2827 2846 2971 3033 3021 3005 2976 3031 3224 3367 3618 37240 UG 613 | 302 298 396 341 285 269 Total PG 944 906 1102 1033 1135 1166 1227 1427 1453 1367 14416 Total PG | 152 231 210 1111 97 PH.D 420 452 539 558 592 619 652 731 887 886 8036 | 1306 1511 1435 1280 1269 176tal of PPHD 4191 4204 4596 4693 4646 4759 4794 4989 5511 5761 5707 5841 59622 Total of PG+UG+PHD 683 681 |

| | 1 | | 400 | | | 100 | | | | | | | - 40 | | _ | | 400 | | - | | | | | 40.5 | | | 700 |
|----------------|---|--|---|---|--|---|---|---|--|--|---|---|--|--|--|---|--|---|---|---|---|--|--|--|---|--|---|
| 17 | Srinagar | 2017-18 | 196 | 88 | 36 | 167 | 8 | 0 | 495 | 111 | 9 | 7 | 13 | 0 | 0 | 140 | 130 | 4 | 5 | 6 | 0 | 0 | 145 | 495 | 140 | 145 | 780 |
| | | 2018-19 | 253 | 104 | 44 | 215 | 7 | 0 | 623 | 75 | 15 | 6 | 25 | 2 | 0 | 123 | 68 | 3 | 3 | 5 | 0 | 0 | 79 | 623 | 123 | 79 | 825 |
| | | 2019-20 | 266 | 107 | 57 | 179 | 9 | 71 | 689 | 99 | 10 | 9 | 27 | 3 | 0 | 148 | 126 | 7 | 10 | 37 | 1 | 3 | 184 | 689 | 148 | 184 | 1021 |
| | | 2020-21 | 274 | 131 | 80 | 225 | 9 | 106 | 825 | 175 | 12 | 14 | 17 | 3 | 12 | 233 | 6 | 1 | 3 | 0 | 3 | 0 | 13 | 825 | 233 | 13 | 1071 |
| | | 2021-22 | 281 | 125 | 79 | 220 | 2 | 108 | 815 | 165 | 8 | 11 | 21 | 1 | 7 | 213 | 73 | 2 | 3 | 4 | 0 | 1 | 83 | 815 | 213 | 83 | 1111 |
| | | 2022-23 | 249 | 118 | 70 | 255 | 15 | 107 | 814 | 194 | 6 | 12 | 15 | 1 | 3 | 231 | 131 | 8 | 14 | 18 | 4 | 2 | 177 | 814 | 231 | 177 | 1222 |
| | | 2023-24 | 207 | | | - | 9 | 147 | | | 4 | 12 | - | 2 | 1 | 194 | 71 | 4 | 3 | | 1 | 1 | | | | | 1106 |
| | | 2023-24 | 207 | 120 | 73 | 266 | 9 | 147 | 822 | 160 | | | 15 | | · · | | | | | 10 | - | | 90 | 822 | 194 | 90 | |
| | Total | | | | | | | | | 1353 | 134 | 102 | 222 | 16 | 23 | 1850 | 722 | 32 | 43 | 89 | 10 | 7 | 903 | 7704 | 1850 | 903 | 10457 |
| | | | | | | | | | | | | | | | | | | | | | | | | | | | |
| SI. No. | Name of NIT | Years | | | ι | JG | | | Total | | | P | G | | | Total | | | PI | HD | | | Total | | Total | | Total of PG+UG+ |
| 31. 140. | Name of Ni | lears | Gen | sc | ST | OBC | PWD | EWS | Iotai | Gen | sc | ST | OBC | PWD | EWS | Iotai | Gen | SC | ST | ОВС | PWD | EWS | Iotai | UG | PG | PH.D | PHD |
| | | 2012-13 | 449 | 437 | 221 | 782 | 63 | 0 | 1952 | 261 | 198 | 77 | 292 | 13 | 0 | 841 | 336 | 46 | 16 | 18 | 1 | 0 | 417 | 1952 | 841 | 417 | 3210 |
| | | 2013-14 | 1803 | 428 | 218 | 782 | 71 | 0 | 3302 | 495 | 199 | 77 | 371 | 17 | 0 | 1159 | 332 | 66 | 9 | 20 | 1 | 0 | 428 | 3302 | 1159 | 428 | 4889 |
| | | 2014-15 | 1803 | 434 | 218 | 787 | 70 | 0 | 3312 | 304 | 183 | 64 | 322 | 19 | 0 | 892 | 355 | 45 | 16 | 71 | 0 | 0 | 487 | 3312 | 892 | 487 | 4691 |
| | | 2015-16 | 1819 | 430 | 212 | 786 | 70 | 0 | 3317 | 853 | 187 | 74 | 437 | 12 | 0 | 1563 | 414 | 65 | 22 | 110 | 1 | 0 | 612 | 3317 | 1563 | 612 | 5492 |
| | | 2016-17 | 1377 | 427 | 210 | 768 | 70 | 0 | 2852 | 721 | 193 | 68 | 371 | 12 | 0 | 1365 | 495 | 73 | 22 | 132 | 1 | 0 | 723 | 2852 | 1365 | 723 | 4940 |
| | | | | | | - | | | | | | | | | | | | | | - | | | | - | | | |
| 18 | Surathkal | 2017-18 | 1720 | 423 | 211 | 738 | 70 | 0 | 3162 | 792 | 183 | 73 | 371 | 12 | 0 | 1431 | 522 | 75 | 24 | 154 | 1 | 0 | 776 | 3162 | 1431 | 776 | 5369 |
| | | 2018-19 | 1822 | 424 | 210 | 779 | 84 | 0 | 3319 | 857 | 166 | 73 | 366 | 14 | 0 | 1476 | 526 | 80 | 29 | 164 | 3 | 0 | 802 | 3319 | 1476 | 802 | 5597 |
| | | 2019-20 | 1419 | 450 | 221 | 812 | 98 | 50 | 3050 | 779 | 182 | 68 | 395 | 13 | 38 | 1475 | 569 | 83 | 31 | 172 | 3 | 25 | 883 | 3050 | 1475 | 883 | 5408 |
| | | 2020-21 | 1477 | 489 | 240 | 898 | 116 | 148 | 3368 | 823 | 211 | 77 | 453 | 17 | 126 | 1707 | 624 | 89 | 36 | 200 | 3 | 11 | 963 | 3368 | 1707 | 963 | 6038 |
| | | 2021-22 | 1481 | 520 | 249 | 936 | 137 | 237 | 3560 | 801 | 243 | 89 | 469 | 18 | 155 | 1775 | 601 | 81 | 34 | 195 | 5 | 17 | 933 | 3560 | 1775 | 933 | 6268 |
| | | 2022-23 | 1817 | 546 | 263 | 974 | 135 | 333 | 4068 | 817 | 228 | 83 | 429 | 18 | 137 | 1712 | 663 | 81 | 40 | 166 | 5 | 18 | 973 | 4068 | 1712 | 973 | 6753 |
| | | 2023-24 | 1799 | 580 | 272 | 996 | 137 | 375 | 4159 | 652 | 219 | 82 | 393 | 16 | 133 | 1495 | 573 | 87 | 33 | 181 | 4 | 21 | 899 | 4159 | 1495 | 899 | 6553 |
| | Total | 2020-24 | 18786 | 5588 | 2745 | 10038 | 1121 | 1143 | 39421 | 8155 | 2392 | 905 | 4669 | 181 | 589 | 16891 | 6010 | 871 | 312 | 1583 | 28 | 92 | 8896 | 39421 | 16891 | 8896 | 65208 |
| | IOIAI | | 10/00 | 5500 | 2/45 | 10030 | 1121 | 1143 | 39421 | 0100 | 2392 | 905 | 4009 | 101 | 509 | 10091 | 6010 | 0/1 | 312 | 1503 | 20 | 92 | 0030 | 39421 | 10091 | 0090 | 03200 |
| | | | | | | 10 | | | | | | | ^ | | | | | | - Di | ID. | | | | | T-4-1 | | Total of |
| SI. No. | Name of NIT | Years | | | | JG | T | | Total | _ | | | G | | | Total | | | | HD | | | Total | | Total | | PG+UG+ |
| | | | Gen | sc | ST | ОВС | PWD | EWS | | Gen | sc | ST | ОВС | PWD | EWS | | Gen | sc | ST | OBC | PWD | EWS | | UG | PG | PH.D | PHD |
| | | 2012-13 | 360 | 117 | 58 | 232 | 14 | 0 | 781 | 301 | 110 | 38 | 271 | 9 | 0 | 729 | 14 | 7 | 0 | 23 | 0 | 0 | 44 | 781 | 729 | 44 | 1554 |
| | | 2013-14 | 344 | 110 | 56 | 242 | 18 | 0 | 770 | 259 | 103 | 30 | 286 | 6 | 0 | 684 | 6 | 6 | 1 | 27 | 2 | 0 | 42 | 770 | 684 | 42 | 1496 |
| | | 2014-15 | 375 | 115 | 60 | 245 | 3 | 0 | 798 | 287 | 102 | 36 | 271 | 5 | 0 | 701 | 22 | 30 | 4 | 38 | 1 | 0 | 95 | 798 | 701 | 95 | 1594 |
| | | 2015-16 | 307 | 102 | 56 | 226 | 10 | 0 | 701 | 260 | 91 | 32 | 304 | 3 | 0 | 690 | 24 | 10 | 4 | 39 | 1 | 0 | 78 | 701 | 690 | 78 | 1469 |
| | | 2016-17 | 360 | 111 | 56 | 227 | 18 | 0 | 772 | 336 | 111 | 38 | 240 | 9 | 0 | 734 | 33 | 15 | 2 | 28 | 2 | 0 | 80 | 772 | 734 | 80 | 1586 |
| | | 2017-18 | 382 | 108 | 58 | | 22 | 0 | 803 | 381 | 103 | 41 | 284 | 3 | 0 | 812 | 40 | 14 | 6 | 29 | 0 | 0 | 89 | 803 | | 89 | 1704 |
| 19 | Tiruchirappalli | | | | | 233 | | | | | | | | | | | | | | | | | | | 812 | | |
| | | 2018-19 | 384 | 125 | 62 | 230 | 30 | 0 | 831 | 411 | 102 | 41 | 262 | 12 | 0 | 828 | 44 | 12 | 4 | 24 | 3 | 0 | 87 | 831 | 828 | 87 | 1746 |
| | | 2019-20 | 380 | 155 | 78 | 299 | 40 | 103 | 1055 | 439 | 120 | 49 | 246 | 7 | 17 | 878 | 55 | 21 | 3 | 36 | 0 | 5 | 120 | 1055 | 878 | 120 | 2053 |
| | | 2020-21 | 374 | 139 | 70 | 293 | 40 | 110 | 1026 | 410 | 140 | 57 | 275 | 13 | 90 | 985 | 57 | 23 | 9 | 38 | 2 | 7 | 136 | 1026 | 985 | 136 | 2147 |
| | | 2021-22 | 374 | 145 | 70 | 286 | 37 | 112 | 1024 | 367 | 144 | 54 | 293 | 6 | 116 | 980 | 55 | 18 | 4 | 41 | 0 | 8 | 126 | 1024 | 980 | 126 | 2130 |
| | | 2022-23 | 361 | 137 | 72 | 296 | 36 | 117 | 1019 | 393 | 129 | 48 | 249 | 4 | 85 | 908 | 34 | 16 | 1 | 26 | 0 | 2 | 79 | 1019 | 908 | 79 | 2006 |
| | | | | 138 | 72 | 298 | 39 | 123 | 1028 | 318 | 126 | 43 | 258 | 7 | 89 | 841 | 36 | 23 | 0 | 50 | 0 | 2 | | | 841 | 111 | 1980 |
| | | 2023-24 | 358 | | | | | | 1020 | 310 | | 43 | | | | | | | | | | | 111 | 1028 | | | |
| | Total | 2023-24 | 358 4359 | | 768 | 3107 | | 565 | | | | | | 84 | | 9770 | 420 | 195 | 38 | 399 | 11 | 24 | 111 | | | 1087 | 21465 |
| | Total | 2023-24 | | 1502 | 768 | 3107 | 307 | | 10608 | 4162 | 1381 | 507 | 3239 | 84 | 397 | 9770 | 420 | 195 | 38 | 399 | 11 | 24 | | 1028 10608 | 9770 | 1087 | 21465 |
| | | 2023-24 | | | | | | | | | | 507 | 3239 | 84 | | 9770 | 420 | 195 | | | 11 | 24 | | | 9770 | 1087 | Total of |
| SI. No. | Total Name of NIT | 2023-24 Years | 4359 | 1502 | · | JG | 307 | 565 | | 4162 | 1381 | 507 P | 3239 G | | 397 | 9770 Total | | | PI | HD | | | | 10608 | 9770 Total | | Total of PG+UG+ |
| SI. No. | | Years | 4359 Gen | 1502 SC | ST | JG OBC | 307 PWD | 565 EWS | 10608 Total | 4162 Gen | 1381 SC | 507 P ST | 3239 G OBC | PWD | 397 EWS | Total | Gen | SC | PI ST | HD OBC | PWD | EWS | 1087 Total | 10608 UG | 9770 Total PG | PH.D | Total of PG+UG+ PHD |
| SI. No. | | Years 2012-13 | 4359 Gen 342 | 1502 SC 104 | ST 54 | JG OBC 194 | 307 PWD 14 | 565 EWS 0 | 10608 - Total 708 | 4162 Gen 390 | 1381 SC 96 | 507 P ST 37 | 3239 G OBC 184 | PWD 13 | 397 EWS 0 | Total | Gen 24 | SC 3 | ST 1 | HD OBC | PWD 0 | EWS 0 | 1087 Total | 10608 UG 708 | 9770 Total PG 720 | PH.D 39 | Total of PG+UG+PHD |
| SI. No. | | Years 2012-13 2013-14 | 4359 Gen 342 321 | 1502 SC 104 103 | ST 54 50 | JG OBC 194 209 | 9WD 14 20 | 565 EWS 0 | 10608 Total 708 703 | 4162 Gen 390 392 | 1381 SC 96 88 | 507 P ST 37 37 | 3239 G OBC 184 166 | PWD 13 8 | 397 EWS 0 | Total 720 691 | Gen 24 26 | SC 3 17 | PI ST 1 5 | OBC 11 22 | PWD 0 0 | EWS 0 0 | 1087 Total 39 70 | 10608 UG 708 703 | 9770 Total PG 720 691 | PH.D 39 70 | Total of PG+UG+ PHD 1467 |
| SI. No. | | Years 2012-13 2013-14 2014-15 | 4359 Gen 342 321 321 | 1502 SC 104 103 107 | 54 50 54 | JG OBC 194 209 221 | 307 PWD 14 20 22 | 565 EWS 0 0 | 10608 Total 708 703 725 | 4162 Gen 390 392 380 | 1381 SC 96 88 97 | 507 P ST 37 37 33 | 3239 G OBC 184 166 183 | PWD 13 8 | 397 EWS 0 0 | Total 720 691 701 | Gen 24 26 44 | SC 3 17 | PI ST 1 5 4 | 11 22 22 | PWD 0 0 0 | EWS 0 0 0 | 1087 Total 39 70 81 | 10608 UG 708 703 725 | 9770 Total PG 720 691 701 | PH.D 39 70 81 | Total of PG+UG+ PHD 1467 1464 1507 |
| SI. No. | | Years 2012-13 2013-14 2014-15 2015-16 | 4359 Gen 342 321 321 381 | 1502 SC 104 103 107 115 | 54 50 54 61 | JG OBC 194 209 221 206 | 9WD 14 20 22 21 | 565 EWS 0 0 0 | 708 703 725 784 | 4162 Gen 390 392 380 356 | 1381 SC 96 88 97 94 | 507 P ST 37 37 33 35 | 3239 G OBC 184 166 183 176 | PWD 13 8 8 7 | 397 EWS 0 0 0 | 720 691 701 668 | Gen 24 26 44 14 | SC 3 17 11 9 | PI ST 1 5 4 1 | 11 22 22 15 | PWD 0 0 0 0 0 0 0 | EWS 0 0 0 0 | Total 39 70 81 39 | 10608 UG 708 703 725 784 | 9770 Total PG 720 691 701 668 | PH.D 39 70 81 39 | Total of PG+UG+ PHD 1467 1464 1507 1491 |
| SI. No. | | Years 2012-13 2013-14 2014-15 2015-16 2016-17 | 4359 Gen 342 321 321 381 351 | 1502 SC 104 103 107 115 115 | 54 50 54 61 57 | DG OBC 194 209 221 206 215 | 9WD 14 20 22 21 20 | 565 EWS 0 0 0 0 0 | Total 708 703 725 784 758 | 4162 Gen 390 392 380 356 340 | 96 88 97 94 97 | 507 P ST 37 37 33 35 41 | 3239 G OBC 184 166 183 176 184 | PWD 13 8 8 7 3 | 397 EWS 0 0 | Total 720 691 701 668 665 | Gen 24 26 44 14 28 | SC 3 17 11 9 | PI ST 1 5 4 1 5 5 | HD OBC 11 22 22 15 33 | PWD 0 0 0 | EWS 0 0 0 0 0 0 0 0 0 0 0 0 0 0 0 0 0 0 0 | Total 39 70 81 39 80 | 10608 UG 708 703 725 784 758 | 9770 Total PG 720 691 701 668 665 | PH.D 39 70 81 39 80 | Total of PG+UG+ PHD 1467 1464 1507 1491 1503 |
| | Name of NIT | Years 2012-13 2013-14 2014-15 2015-16 | 4359 Gen 342 321 321 381 | 1502 SC 104 103 107 115 | 54 50 54 61 | JG OBC 194 209 221 206 | 9WD 14 20 22 21 | 565 EWS 0 0 0 | 708 703 725 784 | 4162 Gen 390 392 380 356 | 1381 SC 96 88 97 94 | 507 P ST 37 37 33 35 | 3239 G OBC 184 166 183 176 | PWD 13 8 8 7 | 397 EWS 0 0 0 | 720 691 701 668 | Gen 24 26 44 14 | SC 3 17 11 9 | PI ST 1 5 4 1 | 11 22 22 15 | PWD 0 0 0 0 0 0 0 | EWS 0 0 0 0 | Total 39 70 81 39 | 10608 UG 708 703 725 784 | 9770 Total PG 720 691 701 668 | PH.D 39 70 81 39 | Total of PG+UG+ PHD 1467 1464 1507 1491 |
| SI. No. | | Years 2012-13 2013-14 2014-15 2015-16 2016-17 | 4359 Gen 342 321 321 381 351 | 1502 SC 104 103 107 115 115 | 54 50 54 61 57 | DG OBC 194 209 221 206 215 | 9WD 14 20 22 21 20 | 565 EWS 0 0 0 0 0 | Total 708 703 725 784 758 | 4162 Gen 390 392 380 356 340 | 96 88 97 94 97 | 507 P ST 37 37 33 35 41 | 3239 G OBC 184 166 183 176 184 | PWD 13 8 8 7 3 | 397 EWS 0 0 0 0 | Total 720 691 701 668 665 | Gen 24 26 44 14 28 | SC 3 17 11 9 | PI ST 1 5 4 1 5 5 | HD OBC 11 22 22 15 33 | PWD 0 0 0 0 0 1 1 | EWS 0 0 0 0 0 0 0 0 0 0 0 0 0 0 0 0 0 0 0 | Total 39 70 81 39 80 | 10608 UG 708 703 725 784 758 | 9770 Total PG 720 691 701 668 665 | PH.D 39 70 81 39 80 | Total of PG+UG+ PHD 1467 1464 1507 1491 1503 |
| | Name of NIT | Years 2012-13 2013-14 2014-15 2015-16 2016-17 2017-18 | 4359 Gen 342 321 321 381 351 389 | 1502 SC 104 103 107 115 115 119 | 54 50 54 61 57 59 | JG OBC 194 209 221 206 215 210 | 9WD 14 20 22 21 20 21 | 565 EWS 0 0 0 0 0 0 0 | 708 703 725 784 758 798 | 390 392 380 356 340 306 | 96 88 97 94 97 86 | 507 P ST 37 37 33 35 41 35 | 3239 G OBC 184 166 183 176 184 166 | PWD 13 8 8 7 3 6 | 397 EWS 0 0 0 0 0 0 0 | 720 691 701 668 665 599 | Gen 24 26 44 14 28 37 | SC 3 17 11 9 13 | PI ST 1 5 4 1 5 9 | HD OBC 11 22 22 15 33 21 | PWD 0 0 0 0 0 1 1 1 1 | EWS 0 0 0 0 0 0 0 0 0 0 0 0 0 0 0 0 0 0 0 | Total 39 70 81 39 80 79 | 10608 UG 708 703 725 784 758 798 | 9770 Total PG 720 691 701 668 665 599 | PH.D 39 70 81 39 80 79 | Total of PG+UG+ PHD 1467 1464 1507 1491 1503 1476 |
| | Name of NIT | Years 2012-13 2013-14 2014-15 2015-16 2016-17 2017-18 2018-19 | 342 321 321 381 351 389 392 | 1502 SC 104 103 107 115 115 119 118 | 54 50 54 61 57 59 60 | 0BC 194 209 221 206 215 210 211 | 9WD 14 20 22 21 20 21 38 | 565 EWS 0 0 0 0 0 0 0 0 | 708 703 725 784 758 798 819 | 390 392 380 356 340 306 369 | 96 88 97 94 97 86 86 | 507 P ST 37 37 33 35 41 35 39 | 3239 G OBC 184 166 183 176 184 166 188 | PWD 13 8 8 7 3 6 9 | 397 EWS 0 0 0 0 0 0 0 0 0 | Total 720 691 701 668 665 599 691 | Gen 24 26 44 14 28 37 50 | SC 3 17 11 9 13 11 | PI ST 1 5 4 1 5 9 7 | HD OBC 11 22 22 15 33 21 31 | PWD 0 0 0 0 0 1 1 1 1 1 | EWS 0 0 0 0 0 0 0 0 0 0 0 0 0 0 0 0 0 0 0 | Total 39 70 81 39 80 79 106 | 10608 UG 708 703 725 784 758 798 819 | 9770 Total PG 720 691 701 668 665 599 691 | PH.D 39 70 81 39 80 79 | Total of PG+UG+ PHD 1467 1464 1507 1491 1503 1476 1616 |
| | Name of NIT | Years 2012-13 2013-14 2014-15 2015-16 2016-17 2017-18 2018-19 2019-20 2020-21 | Gen 342 321 321 381 351 389 392 386 360 | 1502 SC 104 103 107 115 115 119 118 148 135 | 54 50 54 61 57 59 60 72 67 | DG OBC 194 209 221 206 215 210 211 256 242 | 307 PWD 14 20 22 21 20 21 38 47 42 | EWS 0 0 0 0 0 0 0 0 0 0 95 88 | Total 708 703 725 784 758 798 819 1004 934 | Gen 390 392 380 356 340 306 369 353 383 | 96 88 97 94 97 86 86 123 132 | 9 P ST 37 37 33 35 41 35 39 56 51 | 3239 G OBC 184 166 183 176 184 166 188 235 239 | PWD 13 8 8 7 3 6 9 3 8 | 997 EWS 0 0 0 0 0 0 0 0 0 0 79 | Total 720 691 701 668 665 599 691 849 895 | 24 26 44 14 28 37 50 40 | 3 17 11 9 13 11 17 32 | PI ST 1 5 4 1 5 9 7 8 12 | HD OBC 11 22 22 15 33 21 31 43 48 | PWD 0 0 0 0 1 1 1 1 0 0 0 0 | EWS 0 0 0 0 0 0 0 0 0 0 2 3 | Total 39 70 81 39 80 79 106 125 | 708 708 703 725 784 758 798 819 1004 934 | 9770 Total PG 720 691 701 668 665 599 691 849 895 | PH.D 39 70 81 39 80 79 106 125 108 | Total of PG+UG+ PHD 1467 1464 1507 1491 1503 1476 1616 1978 |
| | Name of NIT | Years 2012-13 2013-14 2014-15 2015-16 2016-17 2017-18 2018-19 2019-20 2020-21 2021-22 | Gen 342 321 321 381 351 389 392 386 360 374 | 1502 SC 104 103 107 115 115 119 118 148 135 145 | 54 50 54 61 57 59 60 72 67 73 | DG OBC 194 209 221 206 215 210 211 256 242 246 | 9WD 14 20 22 21 20 21 38 47 42 36 | 565 EWS 0 0 0 0 0 0 0 95 88 97 | Total 708 703 725 784 798 819 1004 934 971 | Gen 390 392 380 356 369 353 383 376 | 96 88 97 94 97 86 86 123 132 | 507 P ST 37 37 33 35 41 35 39 56 51 53 | 3239 G OBC 184 166 183 176 184 166 183 235 239 231 | PWD 13 8 8 7 3 6 9 3 8 7 | 397 EWS 0 0 0 0 0 79 82 97 | 720 691 701 668 665 599 691 849 895 | Gen 24 26 44 14 28 37 50 40 30 33 | SC 3 17 11 9 13 11 17 32 15 32 | PI ST 1 5 4 1 5 9 7 8 12 20 | HD OBC 111 22 22 15 33 21 31 43 48 62 | PWD 0 0 0 0 0 1 1 1 1 0 0 0 3 | EWS 0 0 0 0 0 0 0 0 0 0 0 2 3 3 9 | Total 39 70 81 39 80 79 106 125 108 | 708 708 703 725 784 758 819 1004 934 971 | 9770 Total PG 720 691 701 668 665 599 691 849 895 | PH.D 39 70 81 39 80 79 106 125 108 | Total of PG+UG+PHD 1467 1464 1507 1491 1503 1476 1616 1978 1937 2025 |
| | Name of NIT | Years 2012-13 2013-14 2014-15 2015-16 2016-17 2017-18 2018-19 2019-20 2020-21 2021-22 2022-23 | Gen 342 321 321 381 351 369 392 386 360 374 309 | 1502 SC 104 103 107 115 115 119 118 148 135 145 | 51 54 50 54 61 57 59 60 72 67 73 70 | 0BC 194 209 221 206 215 210 211 256 242 246 282 | 9WD 14 20 22 21 20 21 38 47 42 36 41 | 565 EWS 0 0 0 0 0 0 0 0 95 88 97 129 | Total 708 703 725 784 758 798 819 1004 934 971 979 | 4162 Gen 390 392 380 356 340 306 369 353 376 324 | 96 88 97 94 97 86 86 86 123 132 131 | 507 ST 37 37 33 35 41 35 39 56 51 53 40 | 3239 G OBC 184 166 183 176 184 166 188 235 239 231 226 | PWD 13 8 8 7 3 6 9 3 8 7 3 | 397 EWS 0 0 0 0 0 79 82 97 71 | 720 691 701 668 665 599 691 849 895 895 | Gen 24 26 44 14 28 37 50 40 30 33 | SC 3 17 11 9 13 11 17 32 15 32 13 | PI ST 1 5 4 1 5 9 7 8 12 20 9 | OBC 11 22 22 15 33 21 43 48 62 27 | PWD 0 0 0 0 0 1 1 1 1 0 0 0 3 1 1 | EWS 0 0 0 0 0 0 0 0 0 0 0 2 3 3 9 5 5 | Total 39 70 81 39 80 79 106 125 108 159 | 10608 UG 708 703 725 784 758 798 819 1004 934 971 | 9770 Total PG 720 691 701 668 665 599 691 849 895 895 781 | PH.D 39 70 81 39 80 79 106 125 108 159 | Total of PG+UG+ PHD 1467 1464 1507 1491 1503 1476 1616 1978 1937 2025 1863 |
| | Name of NIT Warangal | Years 2012-13 2013-14 2014-15 2015-16 2016-17 2017-18 2018-19 2019-20 2020-21 2021-22 | Gen 342 321 381 351 389 392 386 360 374 309 366 | 1502 SC 104 103 107 115 115 119 118 148 145 148 | 51 54 50 54 61 57 59 60 72 67 73 70 | 0G OBC 194 209 221 206 215 210 211 256 242 246 282 249 | 307 PWD 14 20 22 21 20 21 38 47 42 36 41 40 | 565 EWS 0 0 0 0 0 0 95 88 97 129 95 | Total 708 708 725 784 758 798 819 1004 934 971 979 965 | 4162 Gen 390 392 380 356 340 306 369 353 376 324 319 | 96 88 97 94 97 86 86 123 132 131 117 123 | ST 37 33 35 41 35 39 56 51 53 40 38 | 3239 G OBC 184 166 183 176 184 166 188 235 239 231 226 211 | PWD 13 8 8 7 3 6 9 3 8 7 7 | 397 EWS 0 0 0 0 0 0 7 9 82 97 71 60 | 720 691 701 668 665 599 691 849 895 895 781 | Gen 24 26 44 14 28 37 50 40 30 33 48 80 | 3 17 11 9 13 11 17 32 15 32 13 25 | PI ST 1 5 4 1 5 9 7 8 12 20 9 14 | HD OBC 111 22 22 15 33 21 43 48 62 27 50 | PWD 0 0 0 0 1 1 1 1 0 0 0 3 1 0 0 | EWS 0 0 0 0 0 0 0 0 0 0 2 3 3 9 5 5 3 | Total 39 70 81 39 80 79 106 125 108 159 103 | 10608 UG 708 703 725 784 758 798 819 1004 934 971 979 965 | 9770 Total PG 720 691 701 668 665 599 691 849 895 895 781 758 | PH.D 39 70 81 39 80 79 106 125 108 159 103 | Total of PG+UG+PHD 1467 1464 1507 1491 1503 1476 1616 1978 1937 2025 1863 1895 |
| | Name of NIT | Years 2012-13 2013-14 2014-15 2015-16 2016-17 2017-18 2018-19 2019-20 2020-21 2021-22 2022-23 | Gen 342 321 321 381 351 369 392 386 360 374 309 | 1502 SC 104 103 107 115 115 119 118 148 135 145 | 51 54 50 54 61 57 59 60 72 67 73 70 | 0BC 194 209 221 206 215 210 211 256 242 246 282 | 9WD 14 20 22 21 20 21 38 47 42 36 41 | 565 EWS 0 0 0 0 0 0 0 0 95 88 97 129 | Total 708 703 725 784 758 798 819 1004 934 971 979 | 4162 Gen 390 392 380 356 340 306 369 353 376 324 | 96 88 97 94 97 86 86 86 123 132 131 | 507 ST 37 37 33 35 41 35 39 56 51 53 40 | 3239 G OBC 184 166 183 176 184 166 188 235 239 231 226 | PWD 13 8 8 7 3 6 9 3 8 7 3 | 397 EWS 0 0 0 0 0 79 82 97 71 | 720 691 701 668 665 599 691 849 895 895 | Gen 24 26 44 14 28 37 50 40 30 33 | SC 3 17 11 9 13 11 17 32 15 32 13 | PI ST 1 5 4 1 5 9 7 8 12 20 9 | OBC 11 22 22 15 33 21 43 48 62 27 | PWD 0 0 0 0 0 1 1 1 1 0 0 0 3 1 1 | EWS 0 0 0 0 0 0 0 0 0 0 0 2 3 3 9 5 5 | Total 39 70 81 39 80 79 106 125 108 159 | 10608 UG 708 703 725 784 758 798 819 1004 934 971 | 9770 Total PG 720 691 701 668 665 599 691 849 895 895 781 | PH.D 39 70 81 39 80 79 106 125 108 159 | Total of PG+UG+ PHD 1467 1464 1507 1491 1503 1476 1616 1978 1937 2025 1863 |
| | Name of NIT Warangal | Years 2012-13 2013-14 2014-15 2015-16 2016-17 2017-18 2018-19 2019-20 2020-21 2021-22 2022-23 | Gen 342 321 381 351 389 392 386 360 374 309 366 | 1502 SC 104 103 107 115 115 119 118 148 145 148 | 51 54 50 54 61 57 59 60 72 67 73 70 74 | OBC 194 209 221 206 215 210 211 256 242 246 282 249 2741 | 307 PWD 14 20 22 21 20 21 38 47 42 36 41 40 | 565 EWS 0 0 0 0 0 0 95 88 97 129 95 | Total 708 708 725 784 758 798 819 1004 934 971 979 965 | 4162 Gen 390 392 380 356 340 306 369 353 376 324 319 | 96 88 97 94 97 86 86 123 132 131 117 123 | FOR P P ST 37 37 33 35 41 35 39 56 51 53 40 38 495 | 3239 G OBC 184 166 183 176 184 166 188 235 239 231 226 211 2389 | PWD 13 8 8 7 3 6 9 3 8 7 7 | 397 EWS 0 0 0 0 0 0 7 9 82 97 71 60 | 720 691 701 668 665 599 691 849 895 895 781 | Gen 24 26 44 14 28 37 50 40 30 33 48 80 | 3 17 11 9 13 11 17 32 15 32 13 25 | PI ST 1 5 4 1 5 9 7 8 8 12 20 9 14 95 | HD OBC 111 22 22 22 15 33 21 43 48 62 27 50 385 | PWD 0 0 0 0 1 1 1 1 0 0 0 3 1 0 0 | EWS 0 0 0 0 0 0 0 0 0 0 2 3 3 9 5 5 3 | Total 39 70 81 39 80 79 106 125 108 159 103 | 10608 UG 708 703 725 784 758 798 819 1004 934 971 979 965 | 9770 Total PG 691 701 668 665 599 691 849 895 895 781 758 8913 | PH.D 39 70 81 39 80 79 106 125 108 159 103 | Total of PG+UG+ PHD 1467 1467 1491 1503 1476 1616 1978 1937 2025 1863 1895 20222 |
| | Name of NIT Warangal | Years 2012-13 2013-14 2014-15 2015-16 2016-17 2017-18 2018-19 2019-20 2020-21 2021-22 2022-23 | 4359 Gen 342 321 321 381 389 392 386 360 374 309 366 4292 | 1502 SC 104 103 107 115 119 118 148 141 1498 | ST 54 50 54 61 57 59 60 72 67 73 70 74 | OBC 194 209 221 206 215 210 211 256 242 246 282 249 2741 | 9WD 14 20 22 21 20 21 38 47 42 36 41 40 362 | 565 EWS 0 0 0 0 0 0 0 95 88 97 129 95 504 | Total 708 703 725 784 758 819 1004 934 971 979 965 10148 | 390 392 380 356 340 306 369 353 383 376 324 319 | 96 88 97 94 97 86 86 123 131 117 123 1270 | 907 97 97 97 97 97 97 97 97 97 9 | 3239 G OBC 184 166 183 176 184 166 188 225 239 231 226 211 2389 | PWD 13 8 8 7 3 6 9 3 8 7 3 7 | 397 EWS 0 0 0 0 0 0 79 82 97 71 60 389 | 720 691 701 668 665 599 691 849 895 895 781 | Gen 24 26 44 14 28 37 50 40 30 33 48 80 454 | SC 3 17 11 9 13 11 17 32 15 32 13 25 198 | PI ST 1 5 4 1 1 5 9 7 7 8 12 20 9 14 95 | HD OBC 111 22 22 15 33 21 31 43 48 62 27 50 385 | PWD 0 0 0 0 0 1 1 1 1 0 0 0 3 3 1 0 7 | EWS 0 0 0 0 0 0 0 0 0 0 0 0 0 0 0 0 0 0 0 | Total 39 70 81 39 70 106 125 108 159 103 172 1161 | 708 708 703 725 784 758 819 1004 937 971 979 965 | 9770 Total PG 720 691 701 668 665 599 691 849 895 895 781 758 8913 | PH.D 39 70 81 39 80 79 106 125 108 159 103 172 1161 | Total of PG+UG+ PHD 1467 1464 1507 1491 1503 1476 1616 1978 1937 2025 1863 1895 20222 |
| 20 | Name of NIT Warangal Total | Years 2012-13 2013-14 2014-15 2015-16 2016-17 2017-18 2019-20 2020-21 2021-22 2021-22 2022-23 2023-24 | 342 321 321 381 389 392 386 360 374 309 366 4292 | 1502 SC 104 103 107 115 119 118 148 135 148 141 1498 | 54 50 54 61 57 59 60 72 67 73 70 74 751 | OBC 194 209 221 206 215 210 211 256 242 249 2741 OBC OBC | 307 PWD 14 20 22 21 20 21 38 47 42 36 41 40 | 565 EWS 0 0 0 0 0 0 0 0 95 88 97 129 95 504 | 708 708 703 725 784 758 798 819 1004 934 971 979 965 10148 | Gen 390 392 380 386 340 306 363 383 376 324 319 4288 | 1381 SC 96 88 97 94 97 86 86 123 132 131 117 123 1270 | P P ST P ST | 3239 G OBC 184 166 183 176 184 166 188 235 239 231 226 211 2389 G OBC | PWD 13 8 8 7 3 6 9 3 8 7 3 8 PWD | 397 EWS 0 0 0 0 0 0 7 9 82 97 71 60 | 720 691 701 668 665 599 691 849 895 895 781 758 | Gen 24 26 44 14 28 37 50 40 30 33 48 80 454 | SC 3 17 11 9 13 11 17 32 15 32 13 25 198 | PI ST 1 5 4 1 5 9 7 8 12 20 9 14 95 | HD OBC 111 22 22 15 33 31 43 48 62 27 50 385 | PWD 0 0 0 0 0 1 1 1 0 0 0 3 3 1 0 0 7 | EWS 0 0 0 0 0 0 0 0 2 3 9 5 3 22 | Total 39 70 81 39 80 79 106 125 108 159 103 172 1161 Total | 708 708 708 703 725 784 758 798 819 1004 934 971 979 965 10148 | 9770 Total PG 720 691 701 668 665 599 691 849 895 895 781 758 8913 | PH.D 39 70 81 39 80 79 106 125 108 159 103 172 1161 | Total of PG+UG+ PHD 1467 1464 1507 1491 1507 1476 1616 1978 1937 2025 1863 1895 20222 Total of PG+UG+ PHD |
| 20 | Name of NIT Warangal Total | Years 2012-13 2013-14 2014-15 2015-16 2016-17 2017-18 2018-19 2019-20 2020-21 2021-22 2022-23 2023-24 | Gen 342 321 321 381 389 392 386 374 309 366 4292 | 1502 SC 104 103 107 115 119 118 148 141 1498 | ST 54 50 54 61 57 59 60 72 67 73 70 74 | OBC 194 209 221 206 215 210 211 256 242 246 282 249 2741 | 9WD 14 20 22 21 20 21 38 47 42 36 41 40 362 | 565 EWS 0 0 0 0 0 0 0 95 88 97 129 95 504 | Total 708 703 725 784 758 819 1004 934 971 979 965 10148 | 390 392 380 356 340 306 369 353 383 376 324 319 | 96 88 97 94 97 86 86 123 131 117 123 1270 | 907 97 97 97 97 97 97 97 97 97 9 | 3239 G OBC 184 166 183 176 184 166 188 225 239 231 226 211 2389 | PWD 13 8 8 7 3 6 9 3 8 7 3 7 | 397 EWS 0 0 0 0 0 0 79 82 97 71 60 389 | 720 691 701 668 665 599 691 849 895 895 781 758 | Gen 24 26 44 14 28 37 50 40 30 33 48 80 454 | SC 3 17 11 9 13 11 17 32 15 32 13 25 198 | PI ST 1 5 4 1 1 5 9 7 7 8 12 20 9 14 95 | HD OBC 111 22 22 15 33 21 31 43 48 62 27 50 385 | PWD 0 0 0 0 0 1 1 1 1 0 0 0 3 3 1 0 7 | EWS 0 0 0 0 0 0 0 0 0 0 0 0 0 0 0 0 0 0 0 | Total 39 70 81 39 70 106 125 108 159 103 172 1161 | 708 708 703 725 784 758 819 1004 937 971 979 965 | 9770 Total PG 720 691 701 668 665 599 691 849 895 895 781 758 8913 | PH.D 39 70 81 39 80 79 106 125 108 159 103 172 1161 | Total of PG+UG+ PHD 1467 1464 1507 1491 1503 1476 1616 1978 2025 1863 1895 20222 Total of PG+UG+ PG+ PG+UG+ PG+ PG+UG+ PG+ PG+UG+ PG+ PG+ PG+UG+ PG+ PG+ PG+ PG+ PG+ PG+ PG+ PG+ PG+ P |
| 20 | Name of NIT Warangal Total | Years 2012-13 2013-14 2014-15 2015-16 2016-17 2017-18 2019-20 2020-21 2021-22 2021-22 2022-23 2023-24 | 342 321 321 381 389 392 386 360 374 309 366 4292 | 1502 SC 104 103 107 115 119 118 148 135 148 141 1498 | 54 50 54 61 57 59 60 72 67 73 70 74 751 | OBC 194 209 221 206 215 210 211 256 242 249 2741 OBC OBC | 9WD 14 20 22 21 20 21 38 47 42 36 41 40 362 | 565 EWS 0 0 0 0 0 0 0 0 95 88 97 129 95 504 | 708 708 703 725 784 758 798 819 1004 934 971 979 965 10148 | Gen 390 392 380 386 340 306 363 383 376 324 319 4288 | 1381 SC 96 88 97 94 97 86 86 123 132 131 117 123 1270 | P P ST P ST | 3239 G OBC 184 166 183 176 184 166 188 235 239 231 226 211 2389 G OBC | PWD 13 8 8 7 3 6 9 3 8 7 3 8 7 82 | 82 PT | 720 691 701 668 665 599 691 849 895 895 781 758 8913 | Gen 24 26 44 14 28 37 50 40 30 33 48 80 454 | SC 3 17 11 9 13 11 17 32 15 32 13 25 198 | PI ST 1 5 4 1 5 9 7 8 12 20 9 14 95 | HD OBC 111 22 22 15 33 31 43 48 62 27 50 385 | PWD 0 0 0 0 0 1 1 1 0 0 0 3 3 1 0 0 7 | EWS 0 0 0 0 0 0 0 0 2 3 9 5 3 22 | Total 39 70 81 39 80 79 106 125 108 159 103 172 1161 Total | 708 708 708 703 725 784 758 798 819 1004 934 971 979 965 10148 | 9770 Total PG 720 691 701 668 665 599 691 849 895 895 781 758 8913 | PH.D 39 70 81 39 80 79 106 125 108 159 103 172 1161 | Total of PG+UG+ PHD 1467 1464 1507 1491 1507 1476 1616 1978 1937 2025 1863 1895 20222 Total of PG+UG+ PHD |
| 20 | Name of NIT Warangal Total | Years 2012-13 2013-14 2014-15 2015-16 2016-17 2017-18 2018-19 2019-20 2020-21 2021-22 2022-23 2023-24 Years 2012-13 | Gen 342 321 321 381 351 389 392 386 360 374 309 366 4292 Gen 33 | 1502 SC 104 103 107 115 115 119 118 135 145 141 1498 SC 11 | ST 54 50 54 61 57 59 60 72 67 73 70 74 751 | OBC 194 209 221 206 215 210 211 256 242 249 2741 SG OBC 30 | 9WD 14 20 22 21 20 21 38 47 42 36 41 40 362 | 565 EWS 0 0 0 0 0 0 0 95 88 97 129 95 504 | 708 703 725 784 758 798 819 1004 934 971 979 965 10148 Total 78 | 4162 Gen 390 392 380 356 340 306 369 353 383 376 324 319 4288 | 1381 | 507 P ST 37 37 37 33 35 41 35 56 51 53 40 38 495 | 3239 G OBC 184 166 183 176 184 166 188 235 239 231 226 211 2389 G OBC 0 | PWD 13 8 8 7 3 6 9 3 8 7 7 82 | 397 EWS 0 0 0 0 0 0 0 79 82 97 71 60 389 | 720 691 701 668 665 599 691 849 895 895 895 891 758 8913 | Gen 24 26 44 14 28 37 50 40 30 30 33 48 80 454 | SC 3 17 11 9 13 11 17 32 15 32 13 25 198 | PI ST 1 1 5 4 1 1 5 9 7 8 12 20 9 14 95 | HD OBC 11 22 22 15 33 21 31 43 48 62 27 50 385 | PWD 0 0 0 0 1 1 1 1 0 0 0 3 3 1 1 0 0 7 PWD 0 | EWS 0 0 0 0 0 0 0 0 0 0 0 0 0 0 0 0 0 0 0 | Total 39 70 81 39 80 79 106 125 108 159 101 172 1161 Total | 708 708 703 725 784 758 798 819 1004 934 971 979 965 10148 | 9770 Total PG 720 691 701 668 665 599 691 849 895 781 758 8913 | PH.D 39 70 81 39 80 79 106 125 108 159 103 172 1161 | Total of PG+UG+PHD 1895 20222 Total of PG+UG+PHD 1467 1464 1507 1491 1503 1476 1616 1978 1937 2025 1863 1895 20222 Total of PG+UG+PHD 80 |
| 20 | Name of NIT Warangal Total | Years 2012-13 2013-14 2014-15 2015-16 2016-17 2017-18 2019-20 2020-21 2021-22 2022-23 2023-24 Years 2012-13 2013-14 | Gen 342 321 381 351 389 392 386 300 374 309 366 4292 Gen 33 | 1502 SC 104 103 107 115 115 119 118 135 145 148 141 1498 | ST 54 50 54 61 57 59 60 72 67 73 70 74 751 | OBC 194 209 221 206 215 210 211 256 242 246 282 249 2741 26 OBC 30 29 | PWD 14 20 22 21 20 38 47 42 36 41 40 362 PWD 0 0 0 | 565 EWS 0 0 0 0 0 0 0 95 88 97 129 95 504 | 708 708 708 708 708 725 784 758 819 1004 934 971 979 965 10148 70tal | Gen 390 392 380 356 340 309 353 363 363 376 324 319 4288 | SC 96 88 97 94 97 86 86 123 132 131 117 123 1270 SC 0 0 | 507 P ST 37 37 33 35 41 35 39 56 51 53 40 38 495 P ST 0 2 | 3239 G OBC 184 166 183 176 184 166 188 235 239 231 226 211 2389 G OBC 0 | PWD 13 8 8 7 3 6 9 3 8 7 3 7 82 | 397 EWS 0 0 0 0 0 0 0 79 82 97 71 60 389 EWS 0 0 | 720 691 701 668 668 665 599 691 849 895 895 781 758 8913 Total 0 24 | Gen 24 26 44 14 28 37 50 30 33 48 80 454 | SC 3 17 11 9 13 11 17 32 15 32 13 25 198 | Pi ST 1 5 4 1 5 9 7 8 12 20 9 14 95 | HD OBC 111 22 22 15 33 21 31 43 48 62 27 50 385 | PWD 0 0 0 0 1 1 1 1 0 7 PWD 0 0 0 0 0 0 0 0 0 0 0 0 0 0 0 0 0 0 0 | EWS 0 0 0 0 0 0 0 0 0 0 0 0 0 0 0 0 0 0 0 | Total 39 70 81 39 80 79 106 125 108 159 103 172 1161 Total 2 | 10608 UG 708 703 725 784 758 819 1004 934 971 979 965 10148 UG 78 | 9770 Total PG 720 691 701 668 665 599 691 849 895 781 758 8913 Total PG 0 | PH.D 39 70 81 39 80 79 106 125 108 159 103 172 1161 | Total of PG+UG+ PHD 1467 1464 1507 1464 1503 1476 1616 1978 1937 2025 1863 1895 20222 Total of PG+UG+ PHD 80 120 160 |
| 20 | Name of NIT Warangal Total | Years 2012-13 2013-14 2014-15 2015-16 2016-17 2017-18 2018-19 2019-20 2020-21 2021-22 2021-22 2022-23 2023-24 Years 2012-13 2013-14 2014-15 2015-16 | Gen 342 321 381 351 389 392 386 360 374 309 366 4292 Gen 33 37 39 55 | 1502 SC 104 103 107 115 115 119 118 148 135 145 148 141 1498 SC 11 16 18 21 | 54 50 54 61 57 59 60 72 67 73 70 74 751 | OBC 194 209 221 206 215 210 211 256 242 246 282 249 2741 OBC 30 29 35 51 | 307 PWD 14 20 22 21 20 21 23 38 47 42 36 41 40 362 PWD 0 0 2 9 | 565 EWS 0 0 0 0 0 0 0 95 88 97 129 95 504 | 708 708 708 708 708 708 708 725 784 758 798 819 1004 934 971 979 965 10148 Total 78 92 113 168 | 4162 Gen 390 392 380 386 340 306 369 363 376 324 319 4288 Gen 0 2 2 5 35 | 1381 | 507 P ST 37 37 37 33 35 41 35 56 51 53 40 38 495 P ST 0 2 5 6 | 3239 G OBC 184 166 183 176 184 166 188 235 239 231 226 211 2389 G OBC 0 0 7 | PWD 13 8 8 7 3 6 9 3 8 7 82 PWD 0 0 0 | 397 EWS 0 0 0 0 0 0 0 79 82 97 71 60 389 EWS 0 0 0 | 720 691 721 691 701 666 668 665 599 691 849 895 758 8913 Total 0 24 40 56 | Gen 24 26 44 14 28 37 50 40 30 33 48 80 454 | 3 17 11 19 13 11 17 32 15 32 13 25 198 | PI ST 1 5 4 1 5 9 7 8 12 20 9 14 95 PI ST 0 2 1 4 | HD OBC 111 22 22 21 53 33 21 31 43 48 62 27 50 385 | PWD 0 0 0 1 1 1 1 1 0 0 0 0 1 1 0 0 0 0 0 | EWS 0 0 0 0 0 0 0 0 2 3 9 5 3 22 EWS 0 0 0 0 | Total 39 70 81 39 80 79 106 125 108 159 103 172 1161 Total 2 4 7 16 | 708 708 708 708 708 708 708 709 725 784 758 798 819 1004 934 971 979 965 10148 UG 78 92 113 168 | 9770 Total PG 720 691 701 668 665 599 691 849 895 895 781 758 8913 Total PG 0 24 40 56 | PH.D 39 70 81 39 80 79 106 125 108 159 103 172 1161 PH.D 2 4 7 | Total of PG+UG+ PHD 1467 1464 1507 1491 1503 1476 1616 1978 1937 2025 1863 1895 20222 Total of PG+UG+ PHD 80 120 160 240 |
| 20 | Name of NIT Warangal Total | Years 2012-13 2013-14 2014-15 2015-16 2016-17 2017-18 2018-19 2019-20 2020-21 2022-23 2023-24 Years 2012-13 2013-14 2014-15 2015-16 | Gen 342 321 381 351 389 392 386 360 374 309 366 4292 Gen 33 37 39 55 30 | 1502 SC 104 103 107 115 115 119 118 148 141 149 141 1498 SC 11 16 18 18 11 11 14 14 14 14 14 14 14 14 | \$\frac{\sqrt{54}}{54}\$ \$50 \$54 \$61 \$57 \$59 \$60 72 \$67 73 70 74 751 \$\frac{\sqrt{54}}{54}\$ \$10 \$19 \$32 \$69 | OBC 194 209 221 206 215 210 211 256 242 249 2741 26 OBC 30 29 35 51 26 | 307 PWD 14 20 21 20 21 38 47 42 36 41 40 362 PWD 0 0 0 2 9 0 | 565 EWS 0 0 0 0 0 0 0 95 88 97 129 95 504 | 708 708 708 708 708 725 784 758 819 1004 934 971 979 965 10148 704 705 705 706 707 707 708 708 708 708 708 708 708 708 | 4162 Gen 390 392 380 356 340 306 369 353 383 376 324 319 4288 Gen 0 22 25 570 | 1381 | 507 P ST 37 37 37 33 35 41 35 39 56 51 40 38 495 P ST 0 2 5 6 14 | 3239 G OBC 184 166 183 176 184 186 188 235 239 231 226 211 2389 G OBC 0 0 7 11 21 | PWD 13 8 8 7 3 6 9 3 8 7 8 7 8 9 0 0 0 0 0 | 397 EWS 0 0 0 0 0 0 0 79 82 97 71 60 389 EWS 0 0 0 0 | Total 720 691 701 668 665 599 691 849 895 895 781 758 8913 Total 0 24 40 56 120 | Gen 24 26 44 14 28 37 50 30 33 48 80 454 | SC 3 17 11 9 13 11 17 72 15 32 13 125 198 SC 0 0 0 0 1 1 1 | PI ST 1 5 4 1 5 9 7 8 12 20 9 14 95 PI ST 0 2 1 4 3 | HD OBC 111 22 22 15 33 21 31 48 62 27 50 385 | PWD 0 0 0 0 1 1 1 1 0 0 7 PWD 0 0 0 0 0 0 0 0 0 0 0 0 0 0 0 0 | EWS 0 0 0 0 0 0 0 0 0 0 0 0 0 0 0 0 0 0 0 | Total 39 70 81 39 80 79 106 125 108 159 103 172 1161 Total 2 4 7 16 13 | 10608 UG 708 708 703 725 784 758 819 1004 934 971 979 965 10148 UG 78 92 113 168 138 | 9770 Total PG 720 691 701 668 665 599 691 849 895 781 788 8913 Total PG 0 24 40 56 120 | PH.D 39 70 81 39 80 79 106 125 108 159 103 172 1161 PH.D 2 4 7 16 13 | Total of PG+UG+ PHD 1467 1464 1507 1491 1503 1476 1616 1978 2025 1863 1895 20222 Total of PG+UG+ PHD 80 120 160 240 271 |
| 20 | Name of NIT Warangal Total | Years 2012-13 2013-14 2014-15 2015-16 2016-17 2017-18 2019-20 2020-21 2021-22 2022-23 2023-24 Years 2012-13 2013-14 2014-15 2015-16 2016-17 2017-18 | Gen 342 321 381 361 389 392 386 360 374 309 366 4292 Gen 33 37 39 55 | 1502 SC 104 103 107 115 115 118 148 135 148 141 1498 SC 11 16 18 21 13 20 | ST 4 50 50 72 67 73 70 74 751 10 19 32 69 59 | OBC 194 209 221 206 215 210 211 256 242 249 2741 2741 275 35 51 26 31 31 | PWD 14 20 22 21 20 21 38 47 42 36 41 40 362 PWD 0 0 0 0 0 0 0 0 0 | EWS 0 0 0 0 0 0 0 0 0 | Total 708 703 725 784 758 798 819 1004 934 971 979 965 10148 Total 78 92 113 168 138 145 | Gen 390 392 380 356 340 308 358 369 363 376 324 319 4288 Gen 0 22 25 35 70 35 | SC 96 88 97 94 97 86 123 132 131 117 123 1270 SC 0 0 3 4 15 4 | 507 P ST 37 37 37 33 35 41 35 56 51 40 38 495 P ST 0 2 5 6 14 10 | 3239 G OBC 184 166 183 176 184 166 188 235 239 231 226 211 2389 G OBC 0 7 11 21 | PWD 13 8 8 7 3 6 9 3 8 7 82 PWD 0 0 0 0 0 | 397 EWS 0 0 0 0 0 0 0 79 82 97 71 60 389 EWS 0 0 0 0 0 0 0 0 0 0 0 0 0 0 0 0 0 0 | 720 691 720 691 701 668 665 599 691 849 895 895 895 781 758 8913 Total 0 24 40 56 120 64 | Gen 24 26 44 14 28 37 50 40 30 33 48 80 454 Gen 2 6 9 7 | \$C 3 17 11 9 13 11 17 32 15 32 15 32 0 0 0 1 1 0 | PI ST 1 5 4 1 5 9 7 8 12 20 9 14 95 PI ST 0 2 1 1 4 3 12 | HD OBC 11 22 22 21 15 33 21 43 48 62 27 50 385 | PWD 0 0 0 0 1 1 1 0 0 3 1 0 7 PWD 0 0 0 0 0 0 0 0 0 0 0 0 0 | EWS 0 0 0 0 0 0 0 0 0 0 0 0 0 0 0 0 0 0 0 | Total 39 70 81 39 80 79 106 125 108 159 103 172 1161 Total 2 4 7 16 13 35 | 10608 UG 708 703 725 784 758 819 1004 934 979 965 10148 UG 78 92 113 168 138 145 | 9770 Total PG 720 691 701 668 665 599 691 849 895 781 758 8913 Total PG 0 24 40 56 120 64 | PH.D 39 70 81 39 80 79 106 125 108 159 107 172 1161 PH.D 2 4 7 16 13 35 | Total of PG+UG+ PHD 1467 1464 1507 1491 1503 1476 1616 1978 1937 2025 1883 1895 20222 Total of PG+UG+ PHD 80 120 160 240 271 244 |
| 20 Si. No. | Name of NIT Warangal Total Name of NIT | Years 2012-13 2013-14 2014-15 2015-16 2016-17 2017-18 2019-20 2020-21 2021-22 2022-23 2022-23 2022-23 2023-24 Years 2012-13 2013-14 2014-15 2015-16 2016-17 2017-18 | Gen 342 321 381 381 389 392 386 360 374 309 366 4292 Gen 33 37 39 55 30 35 29 | 1502 SC 104 103 107 115 115 119 118 148 148 141 1498 SC 11 16 18 21 13 20 15 | ST 4 50 54 61 57 59 60 72 67 73 70 74 751 ST 4 10 19 32 69 59 54 | OBC 194 209 221 206 215 210 211 256 242 248 282 249 2741 OBC 30 29 35 51 26 31 47 | PWD 14 20 22 21 20 21 36 41 40 362 PWD 0 0 2 9 0 0 0 0 | EWS 0 0 0 0 0 0 0 0 0 | 708 703 725 784 758 798 819 1004 934 971 979 965 10148 Total 78 92 113 168 138 145 | 4162 Gen 390 392 380 386 340 306 369 353 383 376 4288 Gen 0 2 2 25 35 70 35 15 | 1381 | 507 P ST 37 37 37 33 35 41 35 56 51 53 40 38 495 P ST 0 2 2 5 6 14 10 8 | 3239 G OBC 184 166 183 176 184 166 188 235 239 231 226 211 2389 G OBC 0 7 11 21 15 | PWD 13 8 8 7 3 6 9 3 8 7 82 PWD 0 0 0 0 0 0 0 | 397 EWS 0 0 0 0 0 0 0 79 82 97 71 60 389 EWS 0 0 0 0 0 0 0 0 0 0 0 0 0 0 0 0 | 720 691 701 668 668 665 599 691 849 895 895 781 758 8913 Total 0 24 40 56 120 64 41 | Gen 24 26 44 14 28 37 50 40 30 33 48 80 454 Gen 2 6 9 7 11 3 | \$C 3 17 11 19 9 13 11 17 32 15 32 15 32 19 8 \$C 0 0 1 1 1 0 0 | PI ST 1 5 4 1 1 5 9 7 8 12 20 9 14 95 ST 0 2 1 4 3 12 0 | HD OBC 111 22 22 21 15 33 21 31 43 48 62 27 50 385 | PWD 0 0 0 0 1 1 1 1 0 0 3 1 1 0 7 PWD 0 0 0 0 0 0 0 0 0 0 0 0 0 | EWS 0 0 0 0 0 0 0 0 0 0 0 0 0 0 0 0 0 0 0 | Total 39 70 81 39 80 79 106 125 108 159 107 172 1161 Total 2 4 7 16 13 35 4 | 10608 UG 708 703 725 784 758 798 819 1004 934 971 979 965 10148 UG 78 92 113 168 138 145 | 9770 Total PG 720 691 701 668 665 599 691 849 895 781 758 8913 Total PG 0 24 40 56 120 64 | PH.D 39 70 81 39 80 79 106 125 108 159 1109 172 1161 PH.D 2 4 7 16 13 35 4 | Total of PG+UG+ PHD 1467 1464 1507 1464 1503 1476 1616 1616 1616 1616 1616 1616 1616 |
| 20 Sl. No. | Name of NIT Warangal Total Name of NIT | Years 2012-13 2013-14 2014-15 2015-16 2016-17 2017-18 2019-20 2020-21 2021-22 2022-23 2023-24 Years 2012-13 2013-14 2014-15 2015-16 2016-17 2017-18 | Gen 342 321 381 361 389 392 386 360 374 309 366 4292 Gen 33 37 39 55 | 1502 SC 104 103 107 115 115 118 148 135 148 141 1498 SC 11 16 18 21 13 20 | ST 4 50 50 72 67 73 70 74 751 10 19 32 69 59 | OBC 194 209 221 206 215 210 211 256 242 249 2741 2741 275 35 51 26 31 31 | PWD 14 20 22 21 20 21 38 47 42 36 41 40 362 PWD 0 0 0 0 0 0 0 0 0 | EWS 0 0 0 0 0 0 0 0 0 | Total 708 703 725 784 758 798 819 1004 934 971 979 965 10148 Total 78 92 113 168 138 145 | Gen 390 392 380 356 340 308 358 369 363 376 324 319 4288 Gen 0 22 25 35 70 35 | SC 96 88 97 94 97 86 123 132 131 117 123 1270 SC 0 0 3 4 15 4 | 507 P ST 37 37 37 33 35 41 35 56 51 40 38 495 P ST 0 2 5 6 14 10 | 3239 G OBC 184 166 183 176 184 166 188 235 239 231 226 211 2389 G OBC 0 7 11 21 | PWD 13 8 8 7 3 6 9 3 8 7 82 PWD 0 0 0 0 0 | 397 EWS 0 0 0 0 0 0 0 79 82 97 71 60 389 EWS 0 0 0 0 0 0 0 0 0 0 0 0 0 0 0 0 0 0 | 720 691 720 691 701 668 665 599 691 849 895 895 895 781 758 8913 Total 0 24 40 56 120 64 | Gen 24 26 44 14 28 37 50 40 30 33 48 80 454 Gen 2 6 9 7 | \$C 3 17 11 9 13 11 17 32 15 32 15 32 0 0 0 1 1 0 | PI ST 1 5 4 1 5 9 7 8 12 20 9 14 95 PI ST 0 2 1 1 4 3 12 | HD OBC 11 22 22 21 15 33 21 43 48 62 27 50 385 | PWD 0 0 0 0 1 1 1 0 0 3 1 0 7 PWD 0 0 0 0 0 0 0 0 0 0 0 0 0 | EWS 0 0 0 0 0 0 0 0 0 0 0 0 0 0 0 0 0 0 0 | Total 39 70 81 39 80 79 106 125 108 159 103 172 1161 Total 2 4 7 16 13 35 | 10608 UG 708 703 725 784 758 819 1004 934 979 965 10148 UG 78 92 113 168 138 145 | 9770 Total PG 720 691 701 668 665 599 691 849 895 781 758 8913 Total PG 0 24 40 56 120 64 | PH.D 39 70 81 39 80 79 106 125 108 159 172 1161 PH.D 2 4 7 16 13 35 | Total of PG+UG+ PHD 1467 1464 1507 1491 1503 1476 1616 1978 1937 2025 1883 1895 20222 Total of PG+UG+ PHD 80 120 160 240 271 244 |

| 1 | | 2020-21 | 39 | 16 | 64 | 40 | 0 | 0 | 159 | 25 | 8 | 8 | 15 | 0 | 0 | 56 | 59 | 5 | 20 | 22 | 0 | 0 | 106 | 159 | 56 | 106 | 321 |
|---------------|-----------------------------|--|---|---|---|--|---|--|---|---|--|---|--|---|---|--|--|---|---|---|---|---|---|--|--|--|--|
| | | 2021-22 | 33 | 21 | 136 | 60 | 0 | 88 | 338 | 6 | 2 | 11 | 6 | 0 | 0 | 25 | 14 | 1 | 6 | 7 | 0 | 0 | 28 | 338 | 25 | 28 | 391 |
| | | 2022-23 | 15 | 15 | 72 | 34 | 1 | 26 | 163 | 2 | 1 | 6 | 3 | 0 | 0 | 12 | 13 | 3 | 4 | 7 | 0 | 0 | 27 | 163 | 12 | 27 | 202 |
| | = | 2023-24 | 14 | 8 | 56 | 31 | 0 | 17 | 126 | 2 | 0 | 5 | 1 | 0 | 0 | 8 | 15 | 3 | 5 | 3 | 0 | 0 | 26 | 126 | 8 | 26 | 160 |
| | Total | | 386 | 189 | 642 | 450 | 12 | 131 | 1810 | 251 | 48 | 80 | 98 | 0 | 0 | 477 | 154 | 15 | 64 | 62 | 0 | 0 | 295 | 1810 | 477 | 295 | 2582 |
| | | | | | ı | JG | | | | | | P | G | | | | | | PI | HD | | | | | Total | | Total of |
| SI. No. | Name of NIT | Years | Gen | sc | ST | ОВС | PWD | EWS | Total | Gen | sc | ST | ОВС | PWD | EWS | Total | Gen | sc | ST | ОВС | PWD | EWS | Total | UG | PG | PH.D | PG+UG+ PHD |
| | | 2012-13 | | | | | | | 0 | | | | | | | 0 | | | | | | | 0 | 0 | 0 | 0 | 0 |
| | | 2013-14 | | | | | | | 0 | | | | | | | 0 | | | | | | | 0 | 0 | 0 | 0 | 0 |
| | | 2014-15 | | | | | | | 0 | | | | | | | 0 | | | | | | | 0 | 0 | 0 | 0 | 0 |
| | | 2015-16 | | | | | | | 0 | | | | | | | 0 | | | | | | | 0 | 0 | 0 | 0 | 0 |
| | | 2016-17 | | | | | - | | 0 | | | | | | | 0 | | | | | | | 0 | 0 | 0 | 0 | 0 |
| 22 | Delhi | 2017-18 | | | | | | | 0 | | | | | | | 0 | | | | | | | 0 | 0 | 0 | 0 | 0 |
| | | 2019-20 | | | | | | | 0 | | | | | | | 0 | | | | | | | 0 | 0 | 0 | 0 | 0 |
| | | 2020-21 | | | | | | | 0 | | | | | | | 0 | | | | | | | 0 | 0 | 0 | 0 | 0 |
| | | 2021-22 | | | | | | | 0 | | | | | | | 0 | | | | | | | 0 | 0 | 0 | 0 | 0 |
| | | 2022-23 | | | | | | | 0 | | | | | | | 0 | | | | | | | 0 | 0 | 0 | 0 | 0 |
| | | 2023-24 | | | | | | | 0 | | | | | | | 0 | | | | | | | 0 | 0 | 0 | 0 | 0 |
| | Total | | 0 | 0 | 0 | 0 | 0 | 0 | 0 | 0 | 0 | 0 | 0 | 0 | 0 | 0 | 0 | 0 | 0 | 0 | 0 | 0 | 0 | 0 | 0 | 0 | 0 |
| | | | | | - 1 | JG | | | | | | P | G | | | | | | PI | HD | | | | | Total | | Total of |
| SI. No. | Name of NIT | Years | Gen | sc | ST | ОВС | PWD | EWS | Total | Gen | sc | ST | ОВС | PWD | EWS | Total | Gen | sc | ST | ОВС | PWD | EWS | Total | UG | PG | PH.D | PG+UG+ PHD |
| | | 2012-13 | 41 | 12 | 5 | 25 | 0 | 0 | 83 | 0 | 0 | 0 | 0 | 0 | 0 | 0 | 0 | 0 | 0 | 0 | 0 | 0 | 0 | 83 | 0 | 0 | 83 |
| | | 2013-14 | 49 | 10 | 1 | 18 | 0 | 0 | 78 | 0 | 0 | 0 | 0 | 0 | 0 | 0 | 0 | 0 | 0 | 0 | 0 | 0 | 0 | 78 | 0 | 0 | 78 |
| | | 2014-15 | 43 | 13 | 8 | 26 | 0 | 0 | 90 | 25 | 8 | 2 | 17 | 0 | 0 | 52 | 6 | 1 | 0 | 0 | 0 | 0 | 7 | 90 | 52 | 7 | 149 |
| | | 2015-16 | 48 | 14 | 7 | 27 | 0 | 0 | 96 | 13 | 8 | 3 | 25 | 0 | 0 | 49 | 11 | 0 | 0 | 0 | 0 | 0 | 11 | 96 | 49 | 11 | 156 |
| | | 2016-17 | 40 41 | 11 12 | 7 | 22 | 0 | 0 | 79 86 | 16 15 | 12 | 4 | 18 15 | 0 | 0 | 50 45 | 17 17 | 3 1 | 0 | 1 | 0 | 0 | 20 20 | 79 86 | 50 45 | 20 | 149 |
| 23 | Goa | 2017-18 | 70 | 24 | 11 | 46 | 3 | 0 | 154 | 12 | 11 | 2 | 18 | 0 | 0 | 42 | 20 | 1 | 0 | 1 | 0 | 0 | 22 | 154 | 42 | 22 | 151 218 |
| | | 2019-20 | 72 | 22 | 12 | 40 | 3 | 0 | 149 | 23 | 9 | 3 | 18 | 0 | 6 | 59 | 19 | 1 | 0 | 0 | 0 | 0 | 20 | 149 | 59 | 20 | 228 |
| | | 2020-21 | 72 | 27 | 14 | 49 | 4 | 18 | 184 | 28 | 10 | 4 | 18 | 0 | 6 | 66 | 0 | 0 | 0 | 0 | 0 | 0 | 0 | 184 | 66 | 0 | 250 |
| | | 2021-22 | 74 | 26 | 15 | 47 | 3 | 18 | 183 | 24 | 10 | 2 | 18 | 0 | 4 | 58 | 27 | 2 | 1 | 12 | 0 | 0 | 42 | 183 | 58 | 42 | 283 |
| | | 2022-23 | 65 | 25 | 14 | 53 | 6 | 21 | 184 | 12 | 5 | 1 | 12 | 0 | 2 | 32 | 20 | 4 | 0 | 8 | 0 | 4 | 36 | 184 | 32 | 36 | 252 |
| | | | 00 | | | | _ | | _ | | | | | _ | | | | | | _ | _ | | | | | | |
| | | 2023-24 | 66 | 26 | 13 | 54 | 3 | 20 | 182 | 15 | 7 | 0 | 8 | 0 | 2 | 32 | 18 | 7 | 1 | 4 | 0 | 0 | 30 | 182 | 32 | 30 | 244 |
| | Total | | | | 13 113 | | 3 22 | | 182 1548 | | 7 | 0 25 | | _ | 2 20 | | | 7 20 | | 4 26 | _ | | | | | 30 208 | 244 2241 |
| | | 2023-24 | 66 | 26 | 113 | 54 | | 20 | 1548 | 15 | | 25 | 8 | 0 | | 32 485 | 18 | | 3 | | 0 | 0 | 30 208 | 182 | 32 | | 2241 Total of |
| SI. No. | Total Name of NIT | | 66 | 26 | 113 | 54 433 | | 20 | | 15 | | 25 | 8 167 | 0 | | 32 | 18 | | 3 | 26 | 0 | 0 | 30 | 182 | 32 485 | | 2241 |
| SI. No. | | 2023-24 Years 2012-13 | 66 681 Gen 25 | 26 222 SC 14 | 113 L ST 5 | 54 433 JG OBC 21 | 22 | 20 77 EWS | 1548 | 15 183 | 90 | 25 P | 8 167 | 0 | 20 | 32 485 | 18 155 Gen 0 | SC 0 | 1 3 | 26 HD | 0 | 0 4 | 30 208 | 182 1548 | 32 485 Total | 208 PH.D | Total of PG+UG+PHD |
| SI. No. | | 2023-24 Years 2012-13 2013-14 | 66 681 Gen 25 24 | 26 222 SC 14 16 | 113 ST 5 16 | 54 433 JG OBC 21 50 | PWD 0 0 | 20 77 EWS 0 0 | 1548 Total 65 106 | 15 183 Gen 0 | 90 SC 0 | 25 F ST 0 0 | 8 167 0 0 0 | 0 0 0 PWD 0 | EWS 0 0 | 32 485 Total 0 0 | 18 155 Gen 0 4 | SC 0 0 | 1 3 PI ST 0 1 | 26 HD OBC 0 2 | 0 0 0 PWD 0 0 | 0 4 EWS 0 | 30 208 Total 0 7 | 182 1548 UG 65 106 | 32 485 Total PG 0 | PH.D 0 7 | 2241 Total of PG+UG+PHD 65 113 |
| SI. No. | | Years 2012-13 2013-14 2014-15 | 66 681 Gen 25 24 30 | 26 222 SC 14 16 27 | 113 ST 5 16 11 | 54 433 JG OBC 21 50 62 | PWD 0 0 0 0 | 20 77 EWS 0 0 | 1548 Total 65 106 130 | 15 183 Gen 0 0 77 | 90 SC 0 0 | 25 ST 0 0 | 8 167 OBC 0 0 1 | 0 0 0 0 0 0 | 20 EWS 0 0 | 32 485 Total 0 0 78 | 18 155 Gen 0 4 11 | 20 SC 0 0 2 | 1 3 PI ST 0 1 | 26 OBC 0 2 10 | 0 0 0 0 0 0 0 | 0 4 EWS 0 0 | 30 208 Total 0 7 23 | 182 1548 UG 65 106 130 | 32 485 Total PG 0 0 78 | PH.D 0 7 23 | 2241 Total of PG+UG+PHD 65 113 231 |
| SI. No. | | Years 2012-13 2013-14 2014-15 2015-16 | 66 681 Gen 25 24 30 26 | 26 222 SC 14 16 27 31 | 113 ST 5 16 11 19 | 54 433 JG OBC 21 50 62 56 | PWD 0 0 0 0 0 0 0 0 0 0 0 0 0 0 0 0 0 0 0 | 20 77 EWS 0 0 0 | 1548 Total 65 106 130 132 | 15 183 Gen 0 0 77 37 | 90 SC 0 0 0 | 25 F ST 0 0 0 | 8 167 OBC 0 0 1 43 | 0 0 0 0 0 0 0 0 | 20 EWS 0 0 0 | 32 485 Total 0 0 78 95 | 18 155 Gen 0 4 11 6 | 20 SC 0 0 2 21 | 1 3 ST 0 1 0 12 | 26 HD OBC 0 2 10 0 | 0 0 0 0 0 0 0 | 0 4 EWS 0 0 0 21 | 30 208 Total 0 7 23 60 | 182 1548 UG 65 106 130 132 | 32 485 Total PG 0 0 78 95 | PH.D 0 7 23 60 | Total of PG+UG+PHD 65 113 231 287 |
| | Name of NIT | Years 2012-13 2013-14 2014-15 2015-16 2016-17 | 66 681 Gen 25 24 30 26 27 | 26 222 SC 14 16 27 31 | 113 ST 5 16 11 19 32 | 54 433 JG OBC 21 50 62 56 39 | PWD 0 0 0 0 0 0 0 0 0 0 0 0 0 0 0 0 0 0 0 | 20 77 EWS 0 0 0 0 | 1548 Total 65 106 130 132 117 | 15 183 Gen 0 0 77 37 35 | 90 SC 0 0 0 9 | 25 F ST 0 0 0 6 8 | 8 167 OBC 0 0 0 1 43 35 | 0 0 0 0 0 0 0 0 | 20 EWS 0 0 0 0 | 32 485 Total 0 0 78 95 | 18 155 Gen 0 4 11 6 | 20 SC 0 0 2 21 1 | 1 3 ST 0 1 0 12 0 | 26 HD OBC 0 2 10 0 7 | 0 0 0 0 0 0 0 0 | EWS 0 0 0 21 0 | 30 208 Total 0 7 23 60 | 182 1548 UG 65 106 130 132 117 | 32 485 Total PG 0 0 78 95 91 | PH.D 0 7 23 60 19 | Total of PG+UG+ PHD 65 113 231 287 227 |
| SI. No. | | Years 2012-13 2013-14 2014-15 2015-16 | 66 681 Gen 25 24 30 26 | 26 222 SC 14 16 27 31 | 113 ST 5 16 11 19 | 54 433 JG OBC 21 50 62 56 | PWD 0 0 0 0 0 0 0 0 0 0 0 0 0 0 0 0 0 0 0 | 20 77 EWS 0 0 0 | 1548 Total 65 106 130 132 | 15 183 Gen 0 0 77 37 | 90 SC 0 0 0 | 25 F ST 0 0 0 | 8 167 OBC 0 0 1 43 | 0 0 0 0 0 0 0 0 | 20 EWS 0 0 0 | 32 485 Total 0 0 78 95 | 18 155 Gen 0 4 11 6 | 20 SC 0 0 2 21 | 1 3 ST 0 1 0 12 | 26 HD OBC 0 2 10 0 | 0 0 0 0 0 0 0 | 0 4 EWS 0 0 0 21 | 30 208 Total 0 7 23 60 | 182 1548 UG 65 106 130 132 | 32 485 Total PG 0 0 78 95 | PH.D 0 7 23 60 | Total of PG+UG+PHD 65 113 231 287 |
| | Name of NIT | Years 2012-13 2013-14 2014-15 2015-16 2016-17 2017-18 | 66 681 25 24 30 26 27 | 26 222 5C 14 16 27 31 19 21 | 113 ST 5 16 11 19 32 36 | 54 433 JG OBC 21 50 62 56 39 56 | PWD 0 0 0 0 0 0 0 0 0 0 0 0 0 0 0 0 0 0 0 | 20 77 0 0 0 0 0 | 1548 Total 65 106 130 132 117 146 | 15 183 Gen 0 0 77 37 35 40 | 90 0 0 0 9 13 | 25 ST 0 0 0 0 6 8 5 | 8 167 OBC 0 0 1 43 35 44 | 0 0 0 0 0 0 0 0 0 | EWS 0 0 0 0 0 0 0 0 0 0 0 0 0 0 0 0 0 0 0 | 32 485 Total 0 0 78 95 91 | 18 155 Gen 0 4 11 6 11 | 20 SC 0 0 2 21 1 3 | 1 3 ST 0 1 0 12 0 4 | 26 OBC 0 2 10 0 7 12 | 0 0 0 0 0 0 0 0 | 0 4 EWS 0 0 0 21 0 | 30 208 Total 0 7 23 60 19 | 182 1548 UG 65 106 130 132 117 146 | 32 485 Total PG 0 0 78 95 91 99 | PH.D 0 7 23 60 19 | Total of PG+UG+ PHD 65 113 231 287 227 277 |
| | Name of NIT | Years 2012-13 2013-14 2014-15 2015-16 2016-17 2017-18 2018-19 2019-20 2020-21 | Gen 25 24 30 26 27 33 35 43 44 | 26 222 14 16 27 31 19 21 26 20 18 | 113 ST 5 16 11 19 32 36 37 38 40 | 54 433 JG OBC 21 50 62 56 39 56 73 59 63 | PWD 0 0 0 0 0 0 0 0 0 0 0 0 0 0 0 0 0 0 0 | 20 77 0 0 0 0 0 0 0 0 | 1548 Total 65 106 130 132 117 146 171 160 165 | 15 183 Gen 0 0 7 77 35 40 38 32 26 | 90 SC 0 0 0 9 13 10 15 9 18 | 25 ST 0 0 0 6 8 5 7 5 6 | 8 167 OBC 0 0 1 43 35 44 39 25 50 | 0 0 0 0 0 0 0 0 0 0 0 | EWS 0 0 0 0 0 0 0 0 0 0 0 0 0 0 0 0 0 0 0 | 32 485 Total 0 0 0 78 95 91 99 99 71 | 18 155 Gen 0 4 11 6 11 13 12 6 12 | 20 0 0 2 21 1 3 5 4 | 1 3 PI ST 0 1 0 12 0 4 6 2 2 | 26 OBC 0 2 10 0 7 12 26 15 17 | PWD 0 0 0 0 0 0 0 0 0 0 0 0 0 0 0 0 0 0 0 | 0 4 4 0 0 0 21 0 0 0 0 | 30 208 Total 0 7 23 60 19 32 49 27 37 | 182 1548 UG 65 106 130 132 117 146 171 160 | 32 485 Total PG 0 0 78 95 91 99 99 71 100 | PH.D 0 7 23 60 19 32 49 27 37 | Total of PG+UG+PHD 65 113 231 287 227 277 319 258 302 |
| | Name of NIT | Years 2012-13 2013-14 2014-15 2015-16 2016-17 2017-18 2018-19 2019-20 2020-21 2021-22 | Gen 25 24 30 26 27 33 35 43 44 23 | 26 222 SC 14 16 27 31 19 21 26 20 18 26 | 113 ST 5 16 11 19 32 36 37 38 40 63 | 54 433 JG OBC 21 50 62 56 39 56 73 59 63 72 | PWD 0 0 0 0 0 0 0 0 0 0 0 0 0 0 0 0 0 2 | 20 77 0 0 0 0 0 0 0 0 0 0 0 0 0 0 0 0 0 | 1548 Total 65 106 130 132 117 146 171 160 165 209 | 15 183 Gen 0 0 77 37 35 40 38 32 26 41 | 90 SC 0 0 0 9 13 10 15 9 18 17 | 25 P ST 0 0 0 6 8 5 7 5 6 8 | 8 167 G OBC 0 0 1 43 35 44 39 25 50 25 | 0 0 0 0 0 0 0 0 0 0 0 0 | EWS 0 0 0 0 0 0 0 0 0 0 0 0 0 0 0 0 0 0 0 | 32 485 Total 0 0 0 78 95 91 99 99 71 100 91 | 18 155 Gen 0 4 11 6 11 13 12 6 12 | 20 0 0 2 21 1 3 5 4 6 6 | 1 3 PI ST 0 1 0 12 0 4 6 2 2 3 | 26 OBC 0 2 10 0 7 12 26 15 17 18 | PWD 0 0 0 0 0 0 0 0 0 0 0 0 0 0 0 0 0 0 0 | 0 4 4 0 0 0 21 0 0 0 0 0 | 30 208 Total 0 7 23 60 19 32 49 27 37 41 | 182 1548 UG 65 106 130 132 117 146 171 160 165 209 | 32 485 Total PG 0 0 78 95 91 99 99 71 100 91 | PH.D 0 7 23 60 19 32 49 27 37 41 | 2241 Total of PG+UG+PHD 65 113 231 287 227 277 319 258 302 341 |
| | Name of NIT | 2023-24 Years 2012-13 2013-14 2014-15 2015-16 2016-17 2017-18 2018-19 2019-20 2020-21 2021-22 | Gen 25 24 30 26 27 33 35 44 44 23 29 | 26 222 14 16 27 31 19 21 26 20 18 26 19 | 113 5 16 11 19 32 36 37 38 40 63 52 | 54 433 JG OBC 21 50 62 56 39 56 73 59 63 72 81 | PWD 0 0 0 0 0 0 0 0 0 0 0 0 0 0 0 0 0 0 0 | 20 77 0 0 0 0 0 0 0 0 0 0 0 0 0 0 0 0 0 | 1548 Total 65 106 130 132 117 146 171 160 165 209 215 | 15 183 Gen 0 0 77 37 35 40 38 22 6 41 23 | 90 SC 0 0 0 9 13 10 15 9 18 17 | 25 ST 0 0 0 6 8 5 7 5 6 8 8 | 8 167 OBC 0 0 1 43 35 44 39 25 50 25 37 | 0 0 0 0 0 0 0 0 0 0 0 0 0 0 0 0 0 0 0 | EWS 0 0 0 0 0 0 0 0 0 0 0 0 0 0 0 0 0 0 0 | 32 485 Total 0 0 78 95 91 99 99 97 71 100 91 79 | 18 155 Gen 0 4 11 6 11 13 12 6 12 13 6 | 20 0 0 2 21 1 3 5 4 6 6 6 | 1 3 ST 0 1 0 12 0 4 6 2 2 2 3 | 26 OBC 0 2 10 0 7 12 26 15 17 18 8 | PWD 0 0 0 0 0 0 0 0 0 0 0 0 0 0 0 0 0 0 0 | EWS 0 0 0 0 0 0 0 0 0 0 1 1 2 | 30 208 Total 0 7 23 60 19 32 49 27 37 41 23 | 182 1548 UG 65 106 130 132 117 146 171 160 165 209 215 | 32 485 Total PG 0 0 78 95 91 99 99 71 100 91 79 | PH.D 0 7 23 60 19 32 49 27 37 41 23 | 2241 Total of PG+UG+PHD 65 1113 231 287 227 277 319 258 302 341 317 |
| | Name of NIT Manipur | Years 2012-13 2013-14 2014-15 2015-16 2016-17 2017-18 2018-19 2019-20 2020-21 2021-22 | Gen 25 24 30 26 27 33 35 43 44 23 29 18 | 26 222 35 14 16 27 31 19 21 26 20 18 26 19 26 | 113 ST 5 16 11 19 32 36 37 38 40 63 52 43 | 54 433 JG OBC 21 50 62 56 62 56 73 59 63 77 72 81 81 | PWD 0 0 0 0 0 0 0 0 0 0 0 0 0 0 0 0 0 0 0 | 20 77 0 0 0 0 0 0 0 0 0 0 0 0 0 2 3 3 3 3 3 3 | 1548 Total 65 106 130 132 117 146 171 160 165 209 215 | 15 183 Gen 0 0 77 37 35 40 38 32 26 41 23 | 90 SC 0 0 0 9 13 10 15 9 18 17 14 12 | 25 ST 0 0 6 8 5 7 6 8 5 4 | 8 167 OBC 0 0 1 1 43 35 44 39 25 50 25 37 53 | 0 0 0 0 0 0 0 0 0 0 0 0 0 0 0 0 0 0 0 | EWS 0 0 0 0 0 0 0 0 0 0 0 0 0 0 0 0 0 0 0 | 32 485 Total 0 0 78 95 91 99 99 71 100 91 79 | 18 155 Gen 0 4 11 6 11 13 12 6 12 13 6 7 | 20 SC 0 0 2 21 1 3 5 4 6 6 6 5 9 | 1 3 ST 0 1 0 12 0 4 6 2 2 2 2 3 3 2 | 26 HD OBC 0 2 10 0 7 12 26 15 17 18 8 | PWD 0 0 0 0 0 0 0 0 0 0 0 0 0 0 0 0 0 0 0 | EWS 0 0 0 0 0 0 0 0 0 0 0 0 0 0 0 0 0 0 0 | 30 208 Total 0 7 23 60 19 32 49 27 37 41 23 42 | 182 1548 06 65 106 130 132 117 146 171 160 165 209 215 | 32 485 Total PG 0 0 78 95 91 99 99 71 100 91 79 80 | PH.D 0 7 23 60 19 32 49 27 37 41 23 42 | 70tal of PG+UG+ PHD 65 113 231 287 227 319 258 302 341 317 324 |
| | Name of NIT | 2023-24 Years 2012-13 2013-14 2014-15 2015-16 2016-17 2017-18 2018-19 2019-20 2020-21 2021-22 | Gen 25 24 30 26 27 33 35 44 44 23 29 | 26 222 14 16 27 31 19 21 26 20 18 26 19 | 113 5 16 11 19 32 36 37 38 40 63 52 | 54 433 JG OBC 21 50 62 56 39 56 73 59 63 72 81 | PWD 0 0 0 0 0 0 0 0 0 0 0 0 0 0 0 0 0 0 0 | 20 77 0 0 0 0 0 0 0 0 0 0 0 0 0 0 0 0 0 | 1548 Total 65 106 130 132 117 146 171 160 165 209 215 | 15 183 Gen 0 0 77 37 35 40 38 2 26 41 23 | 90 SC 0 0 0 9 13 10 15 9 18 17 | 25 ST 0 0 0 6 8 5 7 5 6 8 8 | 8 167 OBC 0 0 1 43 35 44 39 25 50 25 37 | 0 0 0 0 0 0 0 0 0 0 0 0 0 0 0 0 0 0 0 | EWS 0 0 0 0 0 0 0 0 0 0 0 0 0 0 0 0 0 0 0 | 32 485 Total 0 0 78 95 91 99 99 97 71 100 91 79 | 18 155 Gen 0 4 11 6 11 13 12 6 12 13 6 | 20 0 0 2 21 1 3 5 4 6 6 6 | 1 3 ST 0 1 0 12 0 4 6 2 2 2 3 | 26 OBC 0 2 10 0 7 12 26 15 17 18 8 | PWD 0 0 0 0 0 0 0 0 0 0 0 0 0 0 0 0 0 0 0 | EWS 0 0 0 0 0 0 0 0 0 0 1 1 2 | 30 208 Total 0 7 23 60 19 32 49 27 37 41 23 | 182 1548 UG 65 106 130 132 117 146 171 160 165 209 215 | 32 485 Total PG 0 0 78 95 91 99 99 71 100 91 79 | PH.D 0 7 23 60 19 32 49 27 37 41 23 | 70tal of PG+UG+ PHD 65 1113 231 287 277 277 319 258 302 341 317 324 3061 |
| 24 | Name of NIT Manipur Total | 2023-24 Years 2012-13 2013-14 2014-15 2015-16 2016-17 2017-18 2018-19 2019-20 2020-21 2021-22 2022-23 2023-24 | Gen 25 24 30 26 27 33 35 43 29 18 357 | 26 222 SC 14 16 27 31 19 21 26 20 18 26 19 26 26 26 26 26 | 113 ST 5 16 11 19 32 36 37 38 40 63 52 43 392 | 54 433 JG OBC 21 50 62 56 39 59 63 73 59 63 72 81 81 713 | PWD 0 0 0 0 0 0 0 0 0 0 0 2 3 1 6 | 20 77 0 0 0 0 0 0 0 0 0 0 23 31 33 87 | 1548 Total 65 106 130 132 117 146 171 160 165 209 215 202 1818 | 15 183 Gen 0 0 77 35 40 38 32 26 41 23 11 360 | 90 SC 0 0 0 9 13 10 15 9 18 17 14 12 117 | 25 F ST 0 0 0 6 8 5 7 5 6 8 5 4 54 | 8 167 G OBC 0 0 1 1 43 35 44 39 25 50 25 37 53 352 | 0 0 0 0 0 0 0 0 0 0 0 0 0 0 0 0 0 0 0 | EWS 0 0 0 0 0 0 0 0 0 0 0 0 0 0 0 0 0 0 0 | 32 485 Total 0 0 78 95 91 99 99 71 100 91 79 80 883 | 18 155 Gen 0 4 11 6 11 13 12 6 12 13 6 7 | 20 SC 0 0 2 21 1 3 5 4 6 6 5 9 62 | 1 3 PI ST 0 1 0 12 0 4 6 2 2 2 3 2 4 3 6 | 26 OBC 0 2 10 0 7 12 26 15 17 18 8 21 136 | 0 0 0 0 0 0 0 0 0 0 0 0 0 0 0 0 0 0 0 | EWS 0 0 0 0 0 0 0 0 0 0 1 2 1 2 5 | 30 208 Total 0 7 23 60 19 32 49 27 37 41 23 42 360 | 182 1548 UG 65 106 130 132 117 146 165 209 215 202 1818 | 32 485 Total PG 0 0 78 95 91 99 99 71 100 91 79 80 883 | PH.D 0 7 23 60 19 32 49 27 37 41 23 42 360 | 2241 Total of PG+UG+PHD 65 113 231 227 277 319 258 302 341 317 324 3061 |
| | Name of NIT Manipur | 2023-24 Years 2012-13 2013-14 2014-15 2016-17 2017-18 2019-20 2020-21 2021-22 2022-23 2023-24 | Gen 25 24 30 26 27 33 44 44 23 29 18 357 | 26 222 SC 14 16 27 31 19 21 26 20 18 26 29 18 26 26 28 SC | 113 ST 5 16 11 19 32 36 37 38 40 63 52 43 392 | 54 433 JG OBC 21 50 62 56 39 56 73 59 63 72 81 81 713 JG OBC | PWD 0 0 0 0 0 0 0 0 0 0 0 0 0 1 0 0 0 0 0 | 20 77 0 0 0 0 0 0 0 0 0 0 0 23 31 33 87 | 1548 - Total 65 106 130 132 117 146 171 160 165 209 215 202 1818 | 15 183 Gen 0 0 77 37 35 40 38 32 26 41 23 11 360 | 90 SC 0 0 0 9 13 10 15 9 18 17 14 12 117 | 25 ST 0 0 0 6 8 5 7 5 6 8 5 4 54 | 8 167 GG OBC 0 1 43 35 44 39 25 50 25 37 53 352 | 0 0 0 0 0 0 0 0 0 0 0 0 0 0 0 0 0 0 0 | EWS 0 0 0 0 0 0 0 0 0 0 0 0 0 0 0 0 0 0 0 | 32 485 Total 0 0 78 95 91 99 71 100 91 79 80 883 | 18 155 Gen 0 4 11 6 11 13 12 6 12 13 6 7 101 | 20 SC 0 0 2 21 1 3 5 4 6 6 6 5 9 62 | 1 3 PI ST 0 1 0 12 0 4 6 2 2 2 3 2 4 36 | 26 OBC OBC OCC OCC OCC OCC OCC OC | PWD 0 0 0 0 0 0 0 0 0 0 0 0 0 0 0 0 0 0 0 | 0 4 4 EWS 0 0 0 0 0 0 0 0 0 0 1 1 2 2 1 25 EWS | 30 208 7 Total 0 7 23 60 19 32 27 37 41 23 42 360 7 Total | 182 1548 UG 65 106 130 132 117 146 160 165 209 215 202 1818 | 32 485 Total PG 0 0 0 7 8 95 91 99 71 100 91 79 80 883 Total PG | PH.D 0 7 23 60 19 32 49 27 37 41 23 42 360 PH.D | 2241 Total of - PG+UG+ PHD 65 1113 231 287 227 277 319 258 302 341 317 324 3061 Total of - PG+UG+ PHD 7 115 7 11 |
| 24 | Name of NIT Manipur Total | 2023-24 Vears 2012-13 2013-14 2014-15 2015-16 2016-19 2019-20 2020-21 2020-21 2021-22 2022-23 2023-24 Vears 2012-13 | Gen 66 681 Gen 662 Gen 662 | 26 222 SC 14 16 27 31 19 26 20 18 26 20 19 26 26 3 SC 27 | 113 ST 5 16 11 19 32 36 37 38 40 63 52 43 392 | 54 433 JG OBC 21 50 62 56 73 59 63 72 81 81 713 OBC 45 | PWD 0 0 0 0 0 0 0 0 0 0 0 0 0 1 1 6 | 20 77 0 0 0 0 0 0 0 0 0 0 0 0 0 | 1548 Total 65 106 130 132 117 146 171 160 165 209 215 202 1818 | 15 183 Gen 0 0 77 37 35 40 38 32 26 41 23 11 360 | 90 SC 0 0 0 9 13 10 15 9 18 17 14 12 117 | 25 F ST 0 0 0 6 8 5 7 5 6 8 5 4 54 54 57 0 0 0 0 0 0 0 0 0 0 0 0 0 0 0 0 0 0 | 8 167 OBC 0 0 1 43 35 44 39 25 50 25 37 53 365 OBC 0 0 0 0 0 0 0 0 0 0 0 0 0 0 0 0 0 0 | 0 0 0 0 0 0 0 0 0 0 0 0 0 0 0 0 0 0 0 | EWS 0 0 0 0 0 0 0 0 0 0 0 0 0 0 0 0 0 0 0 | 32 485 Total 0 0 7 8 95 91 99 99 91 100 91 79 80 883 | 18 155 Gen 0 4 11 6 11 13 12 6 7 101 | 20 SC 0 0 2 21 1 3 5 4 6 6 5 9 62 | 1 3 PI ST 0 1 1 0 12 0 4 6 2 2 3 2 4 36 PI ST 0 1 1 1 1 1 1 1 1 1 1 1 1 1 | 26 HD OBC 0 2 10 0 7 12 26 15 17 18 8 21 136 HD OBC 0 | PWD 0 0 0 0 0 0 0 0 0 0 0 0 0 0 0 0 0 0 0 | 0 4 EWS 0 0 0 0 0 0 0 0 0 1 1 2 2 1 25 EWS 0 0 | 30 208 Total 0 7 23 60 19 32 41 23 42 360 Total 0 | 182 1548 UG 65 106 130 132 117 146 171 160 165 209 215 209 218 1818 | 32 485 Total PG 0 0 78 95 91 100 91 79 80 Total PG 0 0 78 95 91 70 90 91 79 80 883 | PH.D 0 7 23 60 19 32 49 27 37 41 23 40 28 40 PH.D 0 | 70tal of PG+UG+ PHD 65 1113 231 287 227 277 319 258 302 341 317 324 3061 70tal of PG+UG+ PHD 158 |
| 24 | Name of NIT Manipur Total | 2023-24 Years 2012-13 2013-14 2014-15 2015-16 2016-19 2019-20 2020-21 2021-22 2022-23 2023-24 Years 2012-13 2013-14 | Gen 25 24 30 26 27 33 35 43 44 23 29 18 357 | 26 222 SC 14 16 27 31 19 26 20 18 26 29 26 19 26 263 | 113 ST 5 16 11 19 32 36 37 38 40 63 52 43 392 | 54 433 JG OBC 21 50 62 56 39 58 73 59 63 72 81 81 713 JG OBC 45 64 | PWD 0 0 0 0 0 0 0 0 0 0 0 0 1 1 6 | 20 77 EWS 0 0 0 0 0 0 0 0 0 23 31 33 87 | 1548 - Total - 65 - 106 - 130 - 132 - 117 - 146 - 165 - 209 - 215 - 202 - 1818 - Total - 158 - 217 | 15 183 Gen 0 0 77 37 35 40 38 32 26 41 23 11 360 Gen 0 | 90 SC 0 0 0 9 13 10 15 9 18 17 14 12 117 | 25 ST 0 0 0 6 8 5 7 5 6 8 5 4 54 ST 0 0 0 0 0 0 0 0 0 0 0 0 0 0 0 0 0 0 | 8 167 G OBC 0 0 1 43 35 44 39 25 50 25 37 53 352 G OBC 0 | 0 0 0 0 0 0 0 0 0 0 0 0 0 0 0 0 0 0 0 | EWS 0 0 0 0 0 0 0 0 0 0 0 0 0 0 0 0 0 0 0 | 32 485 Total 0 0 78 95 91 99 99 71 100 883 Total 0 0 | 18 155 Gen 0 4 11 6 11 13 12 6 7 101 Gen 0 0 | 20 SC 0 0 2 21 1 3 5 4 6 6 5 9 62 SC 0 0 | 1 3 PI ST 0 1 0 12 0 4 6 2 2 2 4 3 2 4 36 PI ST 0 0 1 0 1 0 1 0 1 0 0 0 0 0 0 0 0 0 0 0 0 0 | 26 OBC 0 2 10 0 7 12 26 15 17 18 8 21 136 OBC 0 0 0 | 0 0 0 0 0 0 0 0 0 0 0 0 0 0 0 0 0 0 0 | 0 4 4 EWS 0 0 0 0 0 0 0 0 1 1 2 1 5 EWS 0 0 0 0 0 0 0 0 0 0 0 0 0 0 0 0 0 0 0 | 30 208 Total 0 7 23 60 19 32 49 27 37 41 23 42 360 Total 0 0 | 182 1548 UG 65 106 130 132 117 146 171 160 165 209 215 202 1818 UG 158 217 | 32 485 Total PG 0 78 95 91 99 99 71 100 883 Total PG 0 0 0 0 | PH.D 0 7 23 60 19 32 49 27 37 41 23 42 360 | 2241 Total of PG+UG+PHD 65 113 231 287 227 277 319 258 302 341 317 324 3061 Total of PG+UG+PHD 158 |
| 24 | Name of NIT Manipur Total | Vears 2012-13 2013-14 2014-15 2015-16 2016-17 2019-20 2020-21 2020-22 2022-23 2023-24 Vears 2012-13 2013-14 2014-15 | Gen 25 24 30 26 27 33 35 43 44 44 23 29 18 357 Gen 62 84 77 | 26 222 SC 14 16 27 31 19 26 20 18 26 29 56 29 38 37 | 113 ST 5 16 11 19 32 36 37 38 40 63 392 ST 20 27 23 | 54 433 JG OBC 21 50 62 56 39 63 72 81 81 713 JG OBC 45 64 76 | PWD 0 0 0 0 0 0 0 0 0 | 20 77 0 0 0 0 0 0 0 0 0 0 0 0 0 | 1548 Total 65 106 130 132 117 146 171 160 165 209 1818 Total 158 217 218 | 15 183 Gen 0 0 77 37 35 40 38 32 26 11 23 11 360 Gen 0 0 | 90 SC 0 0 0 9 13 10 15 9 18 17 14 12 117 | 25 F ST 0 0 0 6 8 5 7 5 6 8 5 4 54 54 54 0 0 0 0 0 | 8 167 G OBC 0 0 1 1 43 35 44 39 25 50 25 37 53 352 G OBC OBC 0 0 0 0 0 0 | PWD 0 0 0 0 0 0 0 0 0 | EWS 0 0 0 0 0 0 0 0 0 0 0 0 0 0 0 0 0 0 0 | 32 485 Total 0 0 78 95 91 99 71 100 883 Total 0 0 | 18 155 Gen 0 4 11 6 11 13 12 6 7 101 Gen 0 0 0 | 20 SC 0 0 2 21 1 3 5 4 6 6 5 9 62 SC 0 0 0 | 1 3 PI 0 1 0 12 0 4 6 2 2 2 4 36 PI ST 0 0 1 0 1 0 1 0 0 1 0 0 0 0 0 0 0 0 0 0 0 0 0 | 26 OBC 0 2 10 0 7 12 26 15 17 18 8 21 136 OBC 0 0 1 | PWD 0 0 0 0 0 0 0 0 0 | EWS 0 0 0 21 0 0 0 1 1 25 EWS 0 0 0 0 0 0 0 0 0 0 0 0 0 0 0 0 0 0 0 | 30 208 Total 0 7 23 60 19 32 49 27 37 41 23 42 360 Total 0 0 2 | 182 1548 UG 65 106 130 132 117 146 165 209 215 202 1818 UG 158 217 2217 2218 | 32 485 Total PG 0 0 78 95 91 99 99 71 100 91 79 80 883 Total PG 0 0 0 | PH.D 0 7 23 60 19 32 49 27 37 41 23 40 28 40 PH.D 0 | 2241 Total of PG+UG+PHD 65 113 287 227 277 277 319 258 302 341 317 324 3061 Total of PG+UG+PHD 158 217 220 |
| 24 | Name of NIT Manipur Total | 2023-24 Years 2012-13 2013-14 2014-15 2015-16 2016-19 2019-20 2020-21 2021-22 2022-23 2023-24 Years 2012-13 2013-14 | Gen 25 24 30 26 27 33 35 43 44 23 29 18 357 | 26 222 SC 14 16 27 31 19 26 20 18 26 29 26 19 26 263 | 113 ST 5 16 11 19 32 36 37 38 40 63 52 43 392 | 54 433 JG OBC 21 50 62 56 39 58 73 59 63 72 81 81 713 JG OBC 45 64 | PWD 0 0 0 0 0 0 0 0 0 0 0 0 1 1 6 | 20 77 EWS 0 0 0 0 0 0 0 0 0 23 31 33 87 | 1548 - Total - 65 - 106 - 130 - 132 - 117 - 146 - 165 - 209 - 215 - 202 - 1818 - Total - 158 - 217 | 15 183 Gen 0 0 77 37 35 40 38 32 26 41 23 11 360 Gen 0 | 90 SC 0 0 0 9 13 10 15 9 18 17 14 12 117 | 25 ST 0 0 0 6 8 5 7 5 6 8 5 4 54 ST 0 0 0 0 0 0 0 0 0 0 0 0 0 0 0 0 0 0 | 8 167 G OBC 0 0 1 43 35 44 39 25 50 25 37 53 352 G OBC 0 | 0 0 0 0 0 0 0 0 0 0 0 0 0 0 0 0 0 0 0 | EWS 0 0 0 0 0 0 0 0 0 0 0 0 0 0 0 0 0 0 0 | 32 485 Total 0 0 78 95 91 99 99 71 100 883 Total 0 0 | 18 155 Gen 0 4 11 6 11 13 12 6 7 101 Gen 0 0 | 20 SC 0 0 2 21 1 3 5 4 6 6 5 9 62 SC 0 0 | 1 3 PI ST 0 1 0 12 0 4 6 2 2 2 4 3 2 4 36 PI ST 0 0 1 0 1 0 1 0 1 0 0 0 0 0 0 0 0 0 0 0 0 0 | 26 OBC 0 2 10 0 7 12 26 15 17 18 8 21 136 OBC 0 0 0 | 0 0 0 0 0 0 0 0 0 0 0 0 0 0 0 0 0 0 0 | 0 4 4 EWS 0 0 0 0 0 0 0 0 1 1 2 1 5 EWS 0 0 0 0 0 0 0 0 0 0 0 0 0 0 0 0 0 0 0 | 30 208 Total 0 7 23 60 19 32 49 27 37 41 23 42 360 Total 0 0 | 182 1548 UG 65 106 130 132 117 146 171 160 165 209 215 202 1818 UG 158 217 | 32 485 Total PG 0 78 95 91 99 99 71 100 883 Total PG 0 0 0 0 | PH.D 0 7 23 60 19 32 49 27 37 41 23 42 360 PH.D 0 0 | 2241 Total of PG+UG+PHD 65 113 231 287 227 277 319 258 302 341 317 324 3061 Total of PG+UG+PHD 158 |
| 24 Sl. No. | Manipur Total Name of NIT | 2023-24 Years 2012-13 2013-14 2014-15 2015-16 2016-17 2017-18 2018-19 2019-20 2020-21 2021-22 2022-23 2023-24 Years 2012-13 2013-14 2013-14 2013-16 | 66 681 Gen 25 24 30 26 27 33 35 44 23 29 18 357 Gen 62 84 77 83 | 26 222 SC 14 16 27 31 19 21 26 20 18 26 19 26 27 38 SC 27 38 37 44 | 113 ST 5 16 11 19 32 36 37 38 40 63 392 ST 20 27 23 40 | 54 433 JG OBC 21 50 62 56 39 56 73 59 63 72 81 713 JG OBC 45 64 76 88 | PWD 0 0 0 0 0 0 0 0 0 | 20 77 EWS 0 0 0 0 0 0 0 0 0 23 31 33 87 EWS 0 0 0 0 0 0 0 0 0 0 0 0 0 0 0 0 0 0 0 | 1548 - Total 65 106 130 132 117 146 171 160 165 209 218 202 1818 - Total 158 217 218 258 | 15 183 Gen 0 0 77 37 37 38 32 26 41 23 11 360 Gen 0 0 0 0 0 | 90 SC 0 0 0 9 13 10 15 9 18 17 14 12 117 SC 0 0 0 0 | 25 F ST 0 0 0 6 8 5 7 5 6 8 5 4 54 54 54 0 0 0 0 0 0 0 0 | 8 167 OBC 0 0 0 1 1 43 39 25 50 25 37 53 352 OBC 0 0 0 0 0 0 0 0 0 0 0 | PWD 0 0 0 0 0 0 0 0 0 0 0 0 0 0 0 0 0 0 0 | EWS 0 0 0 0 0 0 0 0 0 | 32 485 Total 0 0 78 95 91 99 99 71 100 91 79 80 883 Total 0 0 0 | 18 155 Gen 0 4 11 6 11 13 12 6 7 101 Gen 0 0 0 0 | 20 SC 0 0 2 21 1 3 5 4 6 6 5 9 62 SC 0 0 0 0 | 1 3 PI ST 0 1 1 0 4 6 2 2 3 2 4 36 PI ST 0 0 1 0 1 0 0 1 0 0 0 0 0 0 0 0 0 0 0 0 0 | 26 OBC 0 2 10 0 7 12 26 15 17 18 8 21 136 OBC 0 0 1 1 1 1 | PWD 0 0 0 0 0 0 0 0 0 0 0 0 0 0 0 0 0 0 0 | EWS 0 0 0 0 0 0 0 0 0 1 1 2 5 EWS 0 0 0 0 0 0 0 0 0 0 0 0 0 0 0 0 0 0 0 | 30 208 Total 0 7 23 60 19 32 49 27 41 23 360 Total 0 0 0 2 1 | 182 1548 UG 65 106 130 132 117 146 171 160 209 215 202 1818 UG 158 217 218 | 32 485 Total PG 0 78 95 91 99 99 71 100 91 79 80 883 Total PG 0 0 0 | PH.D 0 7 23 60 19 32 49 27 37 41 23 42 360 PH.D 0 0 2 1 | 2241 Total of PG+UG+PHD 65 113 287 227 277 379 308 302 341 317 324 3061 Total of PG+UG+PHD 158 217 220 259 |
| 24 | Name of NIT Manipur Total | Years 2012-13 2013-14 2014-15 2015-16 2016-17 2017-18 2018-19 2019-20 2020-21 2021-22 2022-23 2023-24 Years 2014-15 2015-16 2016-17 2017-18 2018-19 | Gen 25 24 30 26 27 33 35 43 44 23 29 18 357 Gen 62 84 77 83 89 103 112 | 26 222 SC 14 16 27 31 19 21 26 20 18 26 19 26 27 38 SC 27 38 37 44 44 45 52 60 | 113 ST 5 16 11 19 32 36 40 63 37 38 40 63 392 ST 20 27 23 40 47 59 80 | 54 433 JG OBC 21 50 62 56 39 56 73 59 63 72 81 713 JG OBC 45 64 88 90 106 123 | PWD 0 0 0 0 0 0 0 0 0 0 0 0 0 0 0 0 0 0 0 | 20 77 EWS 0 0 0 0 0 0 0 0 0 0 23 31 33 87 EWS 0 0 0 0 0 0 0 0 0 0 0 0 0 0 0 0 0 0 0 | 1548 - Total 65 106 130 132 117 146 165 209 1818 - Total 158 217 218 258 272 323 378 | 15 183 Gen 0 0 77 37 35 40 38 32 26 41 23 111 360 Gen 0 0 0 4 9 9 | 90 SC 0 0 0 9 13 10 15 9 18 17 14 12 117 | 25 F ST 0 0 0 6 8 5 7 5 6 8 5 4 54 54 54 0 0 0 0 0 0 0 0 6 6 6 | 8 167 OBC 0 0 1 1 43 39 25 50 25 37 352 GOBC 0 0 0 0 0 0 0 0 0 0 0 0 0 0 0 0 0 0 0 | PWD 0 0 0 0 0 0 0 0 0 0 0 0 0 0 0 0 0 0 0 | EWS 0 0 0 0 0 0 0 0 0 0 0 0 0 0 0 0 0 0 0 | 32 485 Total 0 0 78 95 91 99 71 100 91 79 80 883 Total 0 0 0 0 7 8 9 7 8 9 7 8 9 9 7 8 9 9 9 9 9 9 9 9 9 9 9 9 9 | 18 155 Gen 0 4 111 6 11 13 12 6 7 101 Gen 0 0 4 11 12 13 13 13 13 14 15 15 16 17 101 11 11 11 11 11 11 11 11 11 11 11 11 | 20 SC 0 0 2 21 1 3 5 4 6 6 5 9 62 SC 0 0 0 0 1 2 | 1 3 PI ST 0 0 1 1 0 0 1 1 0 0 1 1 0 0 1 1 0 0 1 1 0 0 1 1 0 0 1 1 0 0 1 1 0 0 1 1 0 0 1 1 0 1 | 26 OBC 0 2 10 0 7 12 26 15 17 18 8 21 136 OBC 0 0 1 1 1 5 9 9 | PWD 0 0 0 0 0 0 0 0 0 0 0 0 0 0 0 0 0 0 0 | EWS 0 0 0 21 0 0 0 0 1 1 25 EWS 0 0 0 0 0 0 0 0 0 0 0 0 0 0 0 0 0 0 0 | 30 208 Total 0 7 23 60 19 32 49 27 37 41 23 42 360 Total 0 0 2 1 1 13 24 26 | 182 1548 UG 65 106 65 130 132 117 146 165 209 215 202 1818 UG 158 217 218 258 272 323 378 | 32 485 Total PG 0 0 78 95 91 100 99 71 100 91 80 883 Total PG 0 0 0 7 20 20 | PH.D 0 7 33 60 19 32 49 27 37 41 23 42 360 PH.D 0 0 2 1 1 13 24 26 | 70tal of PG+UG+PHD 65 1113 231 287 227 277 319 258 302 341 317 324 3061 75tal of PG+UG+PHD 158 217 220 259 292 367 424 |
| 24 Sl. No. | Manipur Total Name of NIT | Vears 2012-13 2013-14 2014-15 2015-16 2016-17 2017-18 2018-19 2019-20 2020-21 2020-21 2020-21 2020-22 2020-24 Vears 2012-13 2013-14 2014-15 2015-16 2016-17 2017-18 2018-19 2019-20 | Gen Gen 25 24 30 26 27 33 35 43 44 23 29 18 357 Gen 62 84 77 83 89 103 | 26 222 SC 14 16 27 31 19 21 26 20 18 26 27 38 37 44 44 52 60 57 | 113 ST 5 16 11 19 32 36 37 38 40 63 52 43 392 ST 20 27 20 47 59 80 102 | 54 433 JG OBC 21 50 62 56 39 56 73 59 63 72 81 713 JG OBC 45 64 76 88 90 106 88 90 106 123 | PWD 0 0 0 0 0 0 0 0 0 0 0 0 0 0 0 0 0 0 0 | 20 77 EWS 0 0 0 0 0 0 0 0 0 0 23 31 33 87 EWS 0 0 0 0 0 0 0 0 0 0 0 0 0 0 0 0 0 0 0 | 1548 - Total 65 106 130 132 117 146 171 160 165 209 218 202 1818 - Total 158 217 218 258 272 323 378 417 | 15 183 Gen 0 0 77 37 35 40 38 32 26 41 23 11 360 Gen 0 0 0 4 9 9 | 90 SC 0 0 0 9 13 10 15 9 18 17 14 12 117 SC 0 0 0 1 1 1 1 | 25 F ST 0 0 0 6 8 5 7 5 6 8 5 4 54 54 0 0 0 0 0 0 0 6 6 6 6 6 | 8 167 OBC 0 0 0 1 1 43 39 25 50 25 37 53 352 OBC 0 0 0 0 0 0 0 0 0 0 0 0 0 0 0 0 0 0 0 | PWD 0 0 0 0 0 0 0 0 0 0 0 0 0 0 0 0 0 0 0 | EWS 0 0 0 0 0 0 0 0 0 0 0 0 0 0 0 0 0 0 0 | 32 485 Total 0 0 78 95 91 100 91 79 80 883 Total 0 0 0 7 20 20 15 | 18 155 Gen 0 4 11 6 11 13 12 6 7 101 Gen 0 0 4 11 13 13 12 13 13 13 14 15 15 16 17 101 11 11 11 11 11 11 11 11 11 11 11 11 | 20 SC 0 0 2 21 1 3 5 4 6 6 5 9 62 SC 0 0 0 0 1 2 3 | 1 3 PI ST 0 12 0 14 6 6 2 2 3 3 2 4 36 ST 0 0 1 1 0 4 4 3 3 3 3 3 | 26 OBC OCC OCC OCC OCC OCC OCC OC | PWD 0 0 0 0 0 0 0 0 0 0 0 0 0 0 0 0 0 0 0 | EWS 0 0 0 0 0 0 0 0 1 2 1 1 2 5 EWS 0 0 0 0 0 0 0 0 0 0 0 0 0 0 0 0 0 0 0 | 30 208 Total 0 7 23 60 19 32 49 27 37 41 23 360 Total 0 0 1 13 24 26 35 | 182 1548 UG 65 106 130 132 117 146 171 160 165 209 215 202 1818 UG 158 217 218 258 272 323 378 417 | 32 485 Total PG 0 0 78 95 91 100 91 79 80 883 Total PG 0 0 0 7 20 20 | PH.D 0 7 23 60 19 32 49 27 37 41 23 42 360 PH.D 0 0 2 1 13 24 26 35 | 70tal of PG+UG+PHD 65 113 231 227 227 277 3302 341 3317 324 3061 70tal of PG+UG+PHD 158 217 220 259 292 367 424 467 |
| 24 Sl. No. | Manipur Total Name of NIT | Vears 2012-13 2013-14 2014-15 2015-16 2016-17 2017-18 2018-19 2019-20 2020-21 2022-23 2023-24 Vears 2012-13 2013-14 2014-15 2016-16 2016-17 2017-18 2018-19 2019-20 2020-21 | Gen 25 24 30 26 27 33 35 43 44 44 23 29 18 357 Gen 62 84 77 83 89 103 1123 | 26 222 SC 14 16 27 31 19 26 20 20 18 26 26 19 26 263 SC 27 38 37 44 44 52 60 57 68 | 113 ST 5 16 11 19 32 36 37 38 40 63 52 43 392 ST 20 27 23 40 47 59 80 102 125 | 54 433 JG OBC 21 50 62 56 73 59 63 72 81 81 81 713 JG OBC 45 64 76 88 90 106 123 122 131 | PWD 0 0 0 0 0 0 0 0 0 0 0 0 0 0 0 0 0 0 0 | EWS 0 0 0 0 0 0 0 0 0 0 0 0 0 0 0 0 0 0 0 | 1548 - Total 65 106 130 132 117 146 165 209 215 202 1818 - Total 158 217 218 258 272 323 378 417 476 | 15 183 Gen 0 0 77 37 35 40 38 32 26 41 23 11 360 Gen 0 0 0 4 9 9 9 9 4 10 | 90 SC 0 0 0 9 13 10 15 9 18 17 14 12 117 SC 0 0 0 1 1 1 1 6 | 25 F ST 0 0 0 6 8 5 7 5 6 8 5 4 54 54 54 0 0 0 0 0 6 6 6 6 6 12 | 8 167 G OBC 0 0 1 43 35 44 39 25 53 37 53 53 60 0 0 0 0 2 4 4 4 9 | PWD 0 0 0 0 0 0 0 0 0 0 0 0 0 0 0 0 0 0 0 | EWS 0 0 0 0 0 0 0 0 0 0 0 0 0 0 0 0 0 0 0 | 32 485 Total 0 0 78 95 91 100 99 99 71 100 0 883 Total 0 0 0 7 20 20 20 15 37 | 18 155 Gen 0 4 11 6 11 13 12 6 7 101 Gen 0 0 4 11 12 13 13 14 15 15 17 18 18 20 | 20 SC 0 0 2 21 1 3 5 4 6 6 5 9 62 SC 0 0 0 1 2 3 4 | 1 3 PI ST 0 1 1 0 0 1 1 2 0 0 1 1 0 0 1 1 0 1 0 1 | 26 OBC 0 2 10 0 7 12 26 15 17 18 8 21 136 OBC 0 0 1 1 15 9 9 11 13 | PWD 0 0 0 0 0 0 0 0 0 0 0 0 0 0 0 0 0 0 0 | EWS 0 0 0 0 0 0 0 0 1 2 1 2 1 25 EWS 0 0 0 0 0 0 0 0 0 0 0 0 0 0 0 0 0 0 0 | 30 208 Total 0 7 23 60 19 32 49 27 37 41 23 42 360 Total 0 0 2 1 13 24 26 35 43 | 182 1548 UG 65 106 130 132 117 146 171 160 209 215 202 1818 UG 158 217 218 258 272 323 378 447 476 | 32 485 Total PG 0 78 95 91 71 199 99 99 71 79 80 883 Total PG 0 0 7 20 20 20 15 37 | PH.D 0 7 23 60 19 37 41 23 42 360 PH.D 0 0 1 13 24 26 26 43 | 2241 Total of PG+UG+PHD 65 113 231 287 227 277 319 258 302 341 317 324 3061 Total of PG+UG+PHD 158 217 220 259 367 424 4467 556 |
| 24 Sl. No. | Manipur Total Name of NIT | Vears 2012-13 2013-14 2014-15 2015-16 2016-17 2017-18 2018-19 2019-20 2020-21 2020-21 2020-21 2020-22 2020-24 Vears 2012-13 2013-14 2014-15 2015-16 2016-17 2017-18 2018-19 2019-20 | Gen Gen 25 24 30 26 27 33 35 43 44 23 29 18 357 Gen 62 84 77 83 89 103 | 26 222 SC 14 16 27 31 19 21 26 20 18 26 27 38 37 44 44 52 60 57 | 113 ST 5 16 11 19 32 36 37 38 40 63 52 43 392 ST 20 27 20 47 59 80 102 | 54 433 JG OBC 21 50 62 56 39 56 73 59 63 72 81 713 JG OBC 45 64 76 88 90 106 88 90 106 123 | PWD 0 0 0 0 0 0 0 0 0 0 0 0 0 0 0 0 0 0 0 | 20 77 EWS 0 0 0 0 0 0 0 0 0 0 23 31 33 87 EWS 0 0 0 0 0 0 0 0 0 0 0 0 0 0 0 0 0 0 0 | 1548 - Total 65 106 130 132 117 146 171 160 165 209 218 202 1818 - Total 158 217 218 258 272 323 378 417 | 15 183 Gen 0 0 77 37 35 40 38 32 26 41 23 11 360 Gen 0 0 0 4 9 9 | 90 SC 0 0 0 9 13 10 15 9 18 17 14 12 117 SC 0 0 0 1 1 1 1 | 25 F ST 0 0 0 6 8 5 7 5 6 8 5 4 54 54 0 0 0 0 0 0 0 6 6 6 6 6 | 8 167 OBC 0 0 0 1 1 43 39 25 50 25 37 53 352 OBC 0 0 0 0 0 0 0 0 0 0 0 0 0 0 0 0 0 0 0 | PWD 0 0 0 0 0 0 0 0 0 0 0 0 0 0 0 0 0 0 0 | EWS 0 0 0 0 0 0 0 0 0 0 0 0 0 0 0 0 0 0 0 | 32 485 Total 0 0 78 95 91 100 91 79 80 883 Total 0 0 0 7 20 20 15 | 18 155 Gen 0 4 11 6 11 13 12 6 7 101 Gen 0 0 4 11 13 13 12 13 13 13 14 15 15 16 17 101 11 11 11 11 11 11 11 11 11 11 11 11 | 20 SC 0 0 2 21 1 3 5 4 6 6 5 9 62 SC 0 0 0 0 1 2 3 | 1 3 PI ST 0 12 0 14 6 6 2 2 3 3 2 4 36 ST 0 0 1 1 0 4 4 3 3 3 3 3 | 26 OBC OCC OCC OCC OCC OCC OCC OC | PWD 0 0 0 0 0 0 0 0 0 0 0 0 0 0 0 0 0 0 0 | EWS 0 0 0 0 0 0 0 0 1 2 1 1 2 5 EWS 0 0 0 0 0 0 0 0 0 0 0 0 0 0 0 0 0 0 0 | 30 208 Total 0 7 23 60 19 32 49 27 37 41 23 360 Total 0 0 1 13 24 26 35 | 182 1548 UG 65 106 130 132 117 146 171 160 165 209 215 202 1818 UG 158 217 218 258 272 323 378 417 | 32 485 Total PG 0 0 78 95 91 100 91 79 80 883 Total PG 0 0 0 7 20 20 | PH.D 0 7 23 60 19 32 49 27 37 41 23 42 360 PH.D 0 0 2 1 13 24 26 35 | 70tal of PG+UG+PHD 65 113 231 227 227 277 3302 341 3317 324 3061 70tal of PG+UG+PHD 158 217 220 259 292 367 424 467 |

| Total Tota | | ı | | | | | | | | | | | | | | | | | | | | | | | | | | |
|--|---------------|---|--|--|---|--|---|--|---|---|--|--|--|--|---|---|---|--|--|---|---|---|---|---|---|---|---|---|
| Parish P | | Total | 2023-24 | 117 | 87 673 | 127 | 177 | 40 | 53 93 | 565 4362 | 7 59 | 2 17 | 12 56 | 34 | 0 | 0 | 166 | 35 140 | 4 19 | 18 57 | 23 | 0 | 0 | 80 318 | 565 4362 | 22 166 | 80 318 | 667 4846 |
| Table 1 fine proper plane in the proper plane | | Total | | 1010 | 0/0 | 340 | 1230 | 40 | 35 | 4002 | - 55 | | 50 | - 54 | | | 100 | 140 | 10 | - 01 | 102 | | U | 310 | 4302 | 100 | 010 | 4040 |
| Part | SI. No. | Name of NIT | Years | | | | | | | Total | | , | | | | | Total | | | | | | | Total | | | | |
| Part | | | 2042.42 | | | | | | | 222 | | | | | | | | | | | | | | • | | | | PHD |
| A PROPER MATERIAL PROPER MATER | | | | | | | | | | | | _ | | | _ | | | | | | | | | | | | | |
| Part | | | - | | | | | | _ | | | | | | | | | | | | | | | | | | | |
| Part | | | | | | | | | | | | | | | | | | | | - | _ | | | | | | | |
| March Marc | | | | | | _ | | | | | - | | | | _ | | | | | | | _ | | | | | | |
| Part | 26 | Meghalaya | | | | | | - | - | | | | | - | | - | | | | | | - | - | | | | | |
| Part | | | - | | | | | | | | | | | | | | | | | | | - | | | | | | |
| Page 14 Page 15 Page | | | | | | | | | | | | _ | | | | | | | | | | | | | | | | |
| Trial Tria | | | | | | | + | | | | | <u> </u> | | • | | | | | | • | | | | | | | | |
| Trans. T | | | | | | | | | | | | | | | _ | | | | | | _ | | | | | | | |
| | | Total | 2020 21 | | | | | 59 | | | | | | | - | _ | | | | | | _ | | | | | | |
| | | | | | | | | | | | | | | | | | | | | | | | | | | | | T-4-1 -6 |
| Part | SI. No. | Name of NIT | Years | Gen | sc | | | PWD | EWS | Total | Gen | sc | | | PWD | FWS | Total | Gen | sr. | | | PWD | FWS | Total | lic | | PH D | PG+UG+ |
| Part | | | 2012-13 | | | | | | | 231 | | | | | _ | | 0 | | | | | | | 0 | | | | |
| Part | | | $\overline{}$ | | | - | | | _ | | | | _ | | _ | | | | | | _ | | | | - | | | |
| Part | | | | | | | | | | | | | | | _ | | | | | 1 | 1 | | | | | | | |
| 2 | | | | | | _ | | | | | - | | | | + | 1 1 | | | | | | | | | | | | |
| Minorial Part | | | | | | | | | _ | | | | _ | | _ | | | | | | | | | | | | | - |
| 2 1 2 2 2 2 2 2 2 2 2 2 2 2 2 2 2 2 2 2 | 27 | NIT NAGALAND | 2018-19 | | | | | 0 | 0 | 394 | | | 18 | 8 | 0 | | 55 | | | - | 10 | - | 0 | | 394 | 55 | | |
| Part | | | | | | | | | | - | | | | | _ | | | | | | | _ | | | - | | | |
| Part | | | | | | | | <u> </u> | | | | | | _ | _ | | | | | • | <u> </u> | | | | | | | |
| Name of Name | | | | | | | | | | | | | | | _ | | | | | | _ | | | | | | | |
| Si, No. Name of NIT | | | | | | | + | + | + | | | | | | _ | | | | | | - | | | | - | | | - |
| Same of Nile Name | | Total | | 1010 | | | | | | | | | | | | | | | | | | | | | | | | |
| Note Color | | - Total | | 1246 | 540 | 2211 | 1190 | 5 | 188 | 5380 | 179 | 58 | 242 | 55 | 0 | 0 | 534 | 102 | 40 | 92 | 56 | 0 | 0 | 290 | 5380 | 534 | 290 | 6204 |
| Particular Par | | | | 1246 | 540 | | | 5 | 188 | | 179 | 58 | | | 0 | 0 | | 102 | 40 | | | 0 | 0 | | 5380 | | 290 | Iotal of |
| Puttcherny | Sl. No. | | | Gen | SC | ST | JG OBC | | | | | | P | G | | | | Gen | | PI | HD | | | | UG | Total PG | PH.D | Iotal of PG+UG |
| Pulucherry | Sl. No. | | 2012-13 | Gen 40 | SC 14 | ST 3 | JG OBC 23 | PWD 1 | EWS 0 | - Total | Gen 0 | SC 0 | ST 0 | OBC 0 | PWD 0 | EWS 0 | Total 0 | Gen 0 | SC 0 | ST 0 | HD OBC | PWD 0 | EWS 0 | Total 0 | UG 81 | Total PG | PH.D 0 | Iotal of PG+UG +PHD 81 |
| Pulcherny | S1. No. | | 2012-13 2013-14 | Gen 40 30 | SC 14 12 | ST 3 5 | JG OBC 23 29 | PWD 1 2 | 0 0 | - Total 81 78 | Gen 0 | SC 0 0 | ST 0 0 | OBC 0 | PWD 0 0 | EWS 0 0 | Total 0 0 | Gen 0 2 | SC 0 | PI ST 0 0 | HD OBC 0 | PWD 0 0 | EWS 0 0 | Total 0 3 | UG 81 78 | Total PG 0 0 | PH.D 0 3 | PG+UG +PHD 81 |
| 28 Puduchery 2018-19 118 54 17 669 1 0 0 239 15 4 2 6 0 0 0 27 17 8 11 20 0 0 0 46 239 27 46 312 2019-20 127 35 17 59 4 0 0 242 20 4 0 0 7 0 0 1 21 114 9 0 0 24 0 0 0 47 248 21 47 316 2019-20 113 18 36 62 6 13 248 6 5 0 9 0 1 1 21 114 9 0 0 24 0 0 0 47 248 21 47 316 2019-20 113 18 36 62 6 13 248 6 5 0 0 9 0 1 1 21 114 9 0 0 24 0 0 0 47 248 21 47 316 2019-20 114 19 35 18 64 5 24 258 9 4 0 0 7 0 1 1 21 114 9 0 0 24 0 0 0 47 248 21 47 316 21 11 11 1 1 1 1 1 1 1 1 1 1 1 1 1 1 | Sl. No. | | 2012-13 2013-14 2014-15 | Gen 40 30 57 | SC 14 12 17 | 3 5 5 | JG OBC 23 29 35 | PWD 1 2 2 2 | 0 0 0 | - Total 81 78 116 | Gen 0 0 4 | SC 0 0 1 | P ST 0 0 1 | OBC 0 0 4 | PWD 0 0 0 | 0 0 0 | Total 0 0 10 | Gen 0 2 0 | SC 0 0 | PI ST 0 0 0 0 | OBC 0 1 0 | PWD 0 0 0 0 | 0 0 0 | Total 0 3 0 | UG 81 78 116 | Total PG 0 0 10 | PH.D 0 3 0 | 10tal of PG+UG +PHD 81 81 126 |
| 2018-19 118 34 17 69 1 0 239 15 4 2 6 0 0 27 17 8 1 20 0 0 0 46 239 27 46 312 | Sl. No. | | 2012-13 2013-14 2014-15 2015-16 | Gen 40 30 57 56 | SC 14 12 17 14 | ST 3 5 5 7 | JG OBC 23 29 35 27 | PWD 1 2 2 0 | 0 0 0 0 | - Total 81 78 116 104 | Gen 0 0 4 4 | SC 0 0 1 2 | 9 ST 0 0 1 1 0 | OBC 0 0 4 3 | PWD 0 0 0 0 0 | 0 0 0 0 | Total 0 0 10 9 | Gen 0 2 0 4 | SC 0 0 0 0 0 | PI ST 0 0 0 0 0 0 0 | HD OBC 0 1 0 2 | PWD 0 0 0 0 0 0 | EWS 0 0 0 0 0 0 | Total 0 3 0 6 | UG 81 78 116 104 | Total PG 0 0 10 9 | PH.D 0 3 0 6 | Iotal of PG+UG +PHD 81 81 126 119 |
| Parish P | | Name of NIT | 2012-13 2013-14 2014-15 2015-16 2016-17 | Gen 40 30 57 56 54 | SC 14 12 17 14 15 | ST 3 5 5 7 5 5 | JG OBC 23 29 35 27 20 | PWD 1 2 2 0 0 0 | 0 0 0 0 0 | - Total 81 78 116 104 94 | Gen 0 0 4 4 4 4 | SC 0 0 1 1 2 2 2 | 9 ST 0 0 1 0 0 0 0 0 0 0 0 0 0 0 0 0 0 0 0 | OBC 0 0 4 3 3 3 | PWD 0 0 0 0 0 0 0 0 0 | 0 0 0 0 0 | Total 0 0 10 9 | Gen 0 2 0 4 6 | SC 0 0 0 0 0 0 0 0 0 | PI ST 0 0 0 0 0 0 0 0 0 0 0 0 0 0 0 0 0 0 | HD OBC 0 1 0 2 3 | PWD 0 0 0 0 0 0 0 0 0 0 0 0 0 0 0 0 0 0 0 | EWS 0 0 0 0 0 0 0 0 0 0 0 0 0 0 0 0 0 0 0 | Total 0 3 0 6 9 | UG 81 78 116 104 94 | Total PG 0 0 10 9 9 | PH.D 0 3 0 6 | 10tal of PG+UG +PHD 81 81 126 119 |
| 201-22 82 39 22 86 5 24 258 9 4 0 7 0 1 21 12 6 0 22 0 2 42 258 21 42 331 202-24 119 35 18 64 5 22 263 21 6 0 10 0 2 39 25 5 1 26 0 0 57 263 39 57 359 Total Total Total Total Yeas Gen SC ST OBC PWD EWS Gen SC ST OBC PWD EWS 201-13 36 14 4 22 0 0 0 61 0 0 0 0 0 0 0 0 0 0 0 0 0 0 0 | | Name of NIT | 2012-13 2013-14 2014-15 2015-16 2016-17 2017-18 2018-19 | Gen 40 30 57 56 54 117 118 | SC 14 12 17 14 15 27 34 | 5 3 5 5 7 5 18 17 | JG OBC 23 29 35 27 20 58 69 | PWD 1 2 2 0 0 1 1 1 | 0 0 0 0 0 0 0 0 | - Total 81 78 116 104 94 221 239 | Gen 0 0 4 4 4 6 15 | SC 0 0 1 2 2 1 4 | P ST 0 0 1 0 0 0 0 0 2 | OBC 0 0 4 3 3 1 6 | PWD 0 0 0 0 0 0 0 0 0 0 0 0 0 0 0 0 0 0 0 | EWS 0 0 0 0 0 0 0 0 0 0 0 0 0 0 0 0 0 0 0 | Total 0 0 10 9 8 27 | Gen 0 2 0 4 6 1 17 | SC 0 0 0 0 0 0 0 3 8 | PI ST 0 0 0 0 0 0 0 0 0 0 0 0 0 0 0 0 0 0 | HD OBC 0 1 0 2 3 0 20 | PWD 0 0 0 0 0 0 0 0 0 0 0 0 0 0 0 0 0 0 0 | EWS 0 0 0 0 0 0 0 0 0 0 0 0 0 0 0 0 0 0 0 | Total 0 3 0 6 9 4 46 | UG 81 78 116 104 94 221 239 | Total PG 0 0 10 9 8 27 | PH.D 0 3 0 6 9 4 46 | 10tal of PG+UG +PHD 81 81 126 119 112 233 312 |
| 202-23 119 35 18 64 5 22 263 21 66 0 10 0 2 39 25 5 1 26 0 0 0 57 263 39 57 359 20 20 20 5 0 9 0 1 35 25 11 0 25 11 1 63 290 35 63 388 20 109 34 3 59 0 5 210 117 44 3 134 1 3 302 224 210 302 2746 2746 2746 2746 2746 2746 2746 274 | | Name of NIT | 2012-13 2013-14 2014-15 2015-16 2016-17 2017-18 2018-19 2019-20 | Gen 40 30 57 56 54 117 118 127 | SC 14 12 17 14 15 27 34 35 | 5 5 5 7 5 18 17 | JG OBC 23 29 35 27 20 58 69 59 | PWD 1 2 2 0 1 1 4 | 0 0 0 0 0 0 0 0 | - Total 81 78 116 104 94 221 239 242 | Gen 0 0 4 4 4 1 5 20 | SC 0 0 1 2 2 1 4 4 4 | P ST 0 0 1 0 0 0 0 0 0 2 0 0 0 | OBC 0 0 0 4 3 3 1 6 7 | PWD 0 0 0 0 0 0 0 0 0 0 0 0 0 0 0 0 0 0 0 | EWS 0 0 0 0 0 0 0 0 0 0 0 0 0 0 0 0 0 0 0 | Total 0 10 9 8 27 31 | Gen 0 2 0 4 6 1 17 11 | SC 0 0 0 0 0 0 3 8 2 | PI ST 0 0 0 0 0 0 0 0 1 1 1 | HD OBC 0 1 0 2 3 0 20 11 | PWD 0 0 0 0 0 0 0 0 0 0 0 0 0 0 0 0 0 0 0 | EWS 0 0 0 0 0 0 0 0 0 0 0 0 0 0 0 0 0 0 0 | Total 0 3 0 6 9 4 46 25 | UG 81 78 116 104 94 221 239 242 | Total PG 0 10 9 8 27 31 | PH.D 0 3 0 6 9 4 46 25 | 10tal of PG+UG +PHD 81 81 126 119 112 233 312 298 |
| Total Tota | | Name of NIT | 2012-13 2013-14 2014-15 2015-16 2016-17 2017-18 2018-19 2019-20 2020-21 | Gen 40 30 57 56 54 117 118 127 | SC 14 12 17 14 15 27 34 35 18 | 5T 3 5 5 7 7 5 18 17 17 36 | JG OBC 23 29 35 27 20 58 69 59 62 | PWD 1 2 2 0 0 1 1 1 4 6 | 0 0 0 0 0 0 0 0 0 0 | Total 81 78 116 104 94 221 239 242 248 | Gen 0 0 4 4 4 6 15 20 6 | SC 0 0 1 2 2 1 4 4 5 5 | P ST 0 0 0 1 1 0 0 0 0 0 2 0 0 0 0 0 | OBC 0 0 0 4 3 3 1 6 6 7 9 | PWD 0 0 0 0 0 0 0 0 0 0 0 0 0 0 0 0 0 0 0 | EWS 0 0 0 0 0 0 0 0 0 0 0 0 0 0 0 0 0 0 0 | Total 0 0 10 9 8 27 31 21 | Gen 0 2 0 4 6 1 17 11 14 | SC 0 0 0 0 0 0 3 8 2 9 | PI ST 0 0 0 0 0 0 0 1 1 0 0 0 0 0 0 0 0 0 0 | HD OBC 0 1 1 0 2 3 0 0 20 11 24 | PWD 0 0 0 0 0 0 0 0 0 0 0 0 0 0 0 0 0 0 0 | EWS 0 0 0 0 0 0 0 0 0 0 0 0 0 0 0 0 0 0 0 | Total 0 3 0 6 9 4 46 25 47 | UG 81 78 116 104 94 221 239 242 248 | Total PG 0 0 10 9 8 27 31 21 | PH.D 0 3 0 6 9 4 46 25 47 | Iotal of PG+UG +PHD 81 81 126 119 112 233 312 298 316 |
| Si. No. Name of NIT Years Total Gen SC ST OBC PWD EWS Total Gen SC ST OBC PWD EWS Total OBC PWD EWS Total OBC PWD EWS Total OBC PWD EWS OBC OBC | | Name of NIT | 2012-13 2013-14 2014-15 2015-16 2016-17 2017-18 2018-19 2019-20 2020-21 2021-22 | Gen 40 30 57 56 54 117 118 127 113 82 | SC 14 12 17 14 15 27 34 35 18 39 | ST 3 5 5 7 5 18 17 17 36 22 | JG OBC 23 29 35 27 20 58 69 59 62 86 | PWD 1 2 2 0 0 1 1 4 6 5 | EWS 0 0 0 0 0 0 0 0 0 13 24 | - Total 81 78 116 104 94 221 239 242 248 258 | Gen 0 0 4 4 4 6 15 20 6 9 | SC 0 0 1 2 2 1 4 4 5 4 | P ST 0 0 1 1 0 0 0 0 0 2 0 0 0 0 0 0 0 | OBC 0 0 4 3 3 3 1 6 6 7 9 7 | PWD 0 0 0 0 0 0 0 0 0 | EWS 0 0 0 0 0 0 0 0 0 0 1 1 1 | Total 0 0 10 9 8 27 31 21 | Gen 0 2 0 4 6 1 17 11 14 12 | SC 0 0 0 0 0 0 3 8 2 9 6 | PI ST 0 0 0 0 0 0 0 1 1 0 0 0 0 0 0 0 0 0 0 | HD OBC 0 1 0 2 3 0 20 11 24 22 | PWD 0 0 0 0 0 0 0 0 0 0 0 0 0 0 0 0 0 0 0 | EWS 0 0 0 0 0 0 0 0 0 0 0 0 0 2 | Total 0 3 0 6 9 4 46 25 47 42 | UG 81 78 116 104 94 221 239 242 248 258 | Total PG 0 0 10 9 8 27 31 21 21 | PH.D 0 3 0 6 9 4 46 25 47 | 10tal of PG+UG +PHD 81 81 126 119 112 233 312 298 316 321 |
| Sikkin Name of NIT Vers Gen SC ST OBC PWD EWS | | Name of NIT | 2012-13 2013-14 2014-15 2015-16 2016-17 2017-18 2018-19 2019-20 2020-21 2021-22 2022-23 | Gen 40 30 57 56 54 117 118 127 113 82 119 | SC 14 12 17 14 15 27 34 35 18 39 35 41 | ST 3 5 5 7 7 5 18 17 17 36 22 18 22 | JG OBC 23 29 35 27 20 58 69 59 62 86 64 70 | PWD 1 2 0 0 1 1 4 6 5 5 5 | 0 0 0 0 0 0 0 0 0 0 0 13 24 22 30 | Total 81 78 116 104 94 221 239 242 248 258 263 290 | Gen 0 0 4 4 4 6 15 20 6 9 21 20 | SC 0 0 1 1 2 2 1 4 4 4 5 4 6 5 5 | P ST 0 0 0 1 1 0 0 0 0 0 0 0 0 0 0 0 0 0 0 | OBC 0 0 0 4 3 3 1 1 6 7 9 7 10 9 | PWD 0 0 0 0 0 0 0 0 0 | EWS 0 0 0 0 0 0 0 0 0 1 1 2 1 1 | Total 0 0 10 9 8 8 27 31 21 21 39 35 | Gen 0 2 0 4 6 1 17 11 14 12 25 25 | SC 0 0 0 0 0 0 0 3 8 2 9 6 5 111 | PI ST 0 0 0 0 0 0 0 1 1 0 0 0 1 0 0 0 0 0 0 | HD OBC 0 1 0 2 3 3 0 20 11 24 22 26 25 | PWD 0 0 0 0 0 0 0 0 0 0 0 0 0 0 0 0 0 0 0 | EWS 0 0 0 0 0 0 0 0 0 0 0 0 0 0 0 0 1 1 0 | Total 0 3 0 6 9 4 46 25 47 42 57 63 | UG 81 78 116 104 94 221 239 242 248 258 263 290 | Total PG 0 0 10 9 9 8 27 31 21 21 39 35 | PH.D 0 3 0 6 9 4 46 25 47 42 57 63 | PG+UG +PHD 81 81 126 119 112 233 312 298 316 321 359 388 |
| Sikkin Name of NIT Years Gen SC ST OBC PWD EWS Total Gen SC ST OBC PWD SC ST OBC ST OBC ST OBC ST OBC PWD ST OBC ST | | Name of NIT | 2012-13 2013-14 2014-15 2015-16 2016-17 2017-18 2018-19 2019-20 2020-21 2021-22 2022-23 | Gen 40 30 57 56 54 117 118 127 113 82 119 | SC 14 12 17 14 15 27 34 35 18 39 35 41 | ST 3 5 5 7 7 5 18 17 17 36 22 18 22 | JG OBC 23 29 35 27 20 58 69 59 62 86 64 70 | PWD 1 2 0 0 1 1 4 6 5 5 5 | 0 0 0 0 0 0 0 0 0 0 0 13 24 22 30 | Total 81 78 116 104 94 221 239 242 248 258 263 290 | Gen 0 0 4 4 4 6 15 20 6 9 21 20 | SC 0 0 1 1 2 2 1 4 4 4 5 4 6 5 5 | P ST 0 0 0 1 1 0 0 0 0 0 0 0 0 0 0 0 0 0 0 | OBC 0 0 0 4 3 3 1 1 6 7 9 7 10 9 | PWD 0 0 0 0 0 0 0 0 0 | EWS 0 0 0 0 0 0 0 0 0 1 1 2 1 1 | Total 0 0 10 9 8 8 27 31 21 21 39 35 | Gen 0 2 0 4 6 1 17 11 14 12 25 25 | SC 0 0 0 0 0 0 0 3 8 2 9 6 5 111 | PI ST 0 0 0 0 0 0 0 1 1 0 0 0 1 0 0 0 0 0 0 | HD OBC 0 1 0 2 3 3 0 20 11 24 22 26 25 | PWD 0 0 0 0 0 0 0 0 0 0 0 0 0 1 | EWS 0 0 0 0 0 0 0 0 0 0 0 0 0 0 0 0 1 1 0 | Total 0 3 0 6 9 4 46 25 47 42 57 63 | UG 81 78 116 104 94 221 239 242 248 258 263 290 | Total PG 0 0 10 9 9 8 27 31 21 21 39 35 | PH.D 0 3 0 6 9 4 46 25 47 42 57 63 | PG+UG +PHD 81 81 126 119 112 233 312 298 316 321 359 388 |
| Property of the control of the contr | 28 | Name of NIT Puducherry Total | 2012-13 2013-14 2013-15 2015-16 2016-17 2017-18 2018-19 2019-20 2020-21 2020-21 2021-22 2022-23 2023-24 | Gen 40 30 57 56 54 117 118 127 113 82 119 | SC 14 12 17 14 15 27 34 35 18 39 35 41 | 5T 3 5 5 7 7 5 18 17 17 36 22 18 22 175 | OBC 23 29 35 27 20 58 69 59 62 86 64 70 602 | PWD 1 2 0 0 1 1 4 6 5 5 5 | 0 0 0 0 0 0 0 0 0 0 0 13 24 22 30 | Total 81 78 116 104 94 221 239 242 248 258 263 290 2234 | Gen 0 0 4 4 4 6 15 20 6 9 21 20 | SC 0 0 1 1 2 2 1 4 4 4 5 4 6 5 5 | P ST 0 0 1 1 0 0 0 0 0 0 0 0 0 0 0 0 0 0 0 | OBC 0 0 4 3 3 1 6 6 7 9 7 10 9 59 | PWD 0 0 0 0 0 0 0 0 0 | EWS 0 0 0 0 0 0 0 0 0 1 1 2 1 1 | Total 0 0 10 9 8 27 31 21 21 39 35 210 | Gen 0 2 0 4 6 1 17 11 14 12 25 25 | SC 0 0 0 0 0 0 0 3 8 2 9 6 5 111 | PI ST 0 0 0 0 0 0 0 1 1 0 0 0 1 1 0 0 3 | HD OBC 0 1 0 2 3 0 20 11 24 22 26 25 134 | PWD 0 0 0 0 0 0 0 0 0 0 0 0 0 1 | EWS 0 0 0 0 0 0 0 0 0 0 0 0 0 0 0 0 1 1 | Total 0 3 0 6 9 4 46 25 47 42 57 63 302 | UG 81 78 116 104 94 221 239 242 248 258 263 290 | Total PG 0 10 9 9 8 27 31 21 21 39 35 210 | PH.D 0 3 0 6 9 4 46 25 47 42 57 63 | 10tal of PG+UG +PHD 81 81 126 119 112 233 312 298 316 321 359 388 2746 |
| Page 1 | 28 | Name of NIT Puducherry Total | 2012-13 2013-14 2013-15 2015-16 2016-17 2017-18 2018-19 2019-20 2020-21 2020-21 2021-22 2022-23 2023-24 | Gen 40 30 57 56 54 117 118 127 113 82 119 122 1035 | SC 14 12 17 14 15 27 34 35 18 39 35 41 301 | 5T 3 5 5 7 7 5 18 17 17 17 36 22 18 22 175 | OBC 23 29 35 27 20 58 69 69 62 86 64 70 602 | PWD 1 2 2 0 0 1 1 4 6 5 5 32 | 0 0 0 0 0 0 0 0 13 24 22 30 89 | Total 81 78 116 104 94 221 239 242 248 258 263 290 2234 | Gen 0 0 4 4 4 5 15 20 6 9 21 20 109 | SC 0 0 1 2 2 1 4 4 4 5 4 6 6 5 34 | P ST 0 0 1 1 0 0 0 0 0 0 0 0 0 0 0 0 0 0 0 | OBC 0 4 3 3 1 6 7 9 7 10 9 59 | PWD 0 0 0 0 0 0 0 0 0 0 0 0 0 0 0 0 0 0 0 | EWS 0 0 0 0 0 0 0 0 1 1 1 2 1 5 5 | Total 0 0 10 9 8 27 31 21 21 39 35 210 | Gen 0 2 0 4 6 1 17 11 14 12 25 25 117 | SC 0 0 0 0 0 0 3 8 2 2 9 6 5 5 11 44 | PI ST 0 0 0 0 0 0 0 1 1 0 0 0 1 1 0 0 3 3 | OBC 0 1 0 2 3 0 20 11 24 22 26 25 134 | PWD 0 0 0 0 0 0 0 0 0 0 0 0 0 1 1 1 1 | EWS 0 0 0 0 0 0 0 0 0 0 0 0 0 0 1 1 3 3 | Total 0 3 0 6 9 4 46 25 47 42 57 63 302 | UG 81 78 116 104 94 221 239 242 248 258 263 290 2234 | Total PG 0 10 9 9 8 27 31 21 21 39 35 210 | PH.D 0 3 0 6 9 4 46 25 47 42 57 63 302 | 10tal of PG+UG +PHD 81 126 119 112 233 312 298 316 321 359 388 2746 Total of PG+UG+ |
| Sikkin Fig. 1. Sikkin | 28 | Name of NIT Puducherry Total | 2012-13 2013-14 2013-16 2015-16 2015-16 2017-18 2018-19 2019-20 2020-21 2022-23 2022-24 Years 2012-13 | Gen 40 30 57 56 54 117 118 127 113 82 119 122 1035 | SC 14 12 17 14 15 27 34 35 18 39 35 41 301 SC 14 | ST 3 5 5 7 7 5 18 17 17 36 22 175 ST 4 | OBC 23 29 35 27 20 58 69 59 62 86 64 70 602 | PWD 1 2 2 0 0 1 1 4 6 5 5 5 32 | 0 0 0 0 0 0 0 0 13 24 22 30 89 | Total 81 78 116 104 94 221 239 242 248 258 263 290 2234 Total | Gen 0 0 4 4 4 6 15 20 6 9 109 | SC 0 0 1 2 2 1 4 4 5 5 4 6 5 34 SC 0 | P ST 0 0 0 1 1 0 0 0 0 0 0 0 0 0 0 0 0 0 0 | OBC 0 0 0 4 3 3 3 1 6 7 9 9 7 10 9 59 OBC 0 OBC 0 | PWD 0 0 0 0 0 0 0 0 0 | EWS 0 0 0 0 0 0 0 0 1 1 1 2 1 5 5 | Total 0 0 10 9 8 27 31 21 21 21 7 Total 0 | Gen 0 2 0 4 6 1 17 11 14 12 25 25 117 Gen 0 | SC 0 0 0 0 0 0 0 0 0 0 0 0 0 0 0 0 0 0 0 | PI ST 0 0 0 0 0 0 1 1 0 0 0 1 1 0 0 3 ST 0 ST 0 0 0 0 0 0 0 0 0 0 0 0 0 0 0 0 | HD OBC 0 1 0 2 3 0 20 11 24 22 26 25 134 | PWD 0 0 0 0 0 0 0 0 0 0 0 0 1 1 1 PWD | EWS 0 0 0 0 0 0 0 0 0 0 0 0 0 1 1 3 S | Total 0 3 0 6 9 4 46 25 47 42 57 63 302 | UG 81 78 116 104 94 221 239 242 248 258 290 2234 | Total PG 0 0 10 9 9 8 27 31 21 21 21 21 17 7 7 7 7 7 7 7 7 7 7 7 7 | PH.D 0 3 0 6 9 4 46 25 47 42 57 63 302 | 10tal of PG+UG+PHD 81 126 119 112 233 312 298 316 321 359 388 2746 119 110 110 110 110 110 110 110 110 110 |
| Sikkim 2016-17 65 44 14 17 0 0 140 10 4 1 4 0 0 19 23 2 0 1 0 0 0 26 140 19 26 185 | 28 | Name of NIT Puducherry Total | 2012-13 2013-14 2013-14 2014-15 2015-16 2016-17 2017-18 2018-19 2019-20 2020-21 2021-22 2022-23 2023-24 Years 2012-13 2013-14 | Gen 40 30 57 56 54 117 118 127 113 82 119 122 1035 | SC 14 12 17 14 15 27 34 35 18 39 35 41 301 SC 14 10 | ST 4 5 | OBC 23 29 35 27 20 58 69 59 62 86 64 70 602 OBC 22 18 | PWD 1 2 2 0 0 1 1 4 6 5 5 32 | EWS 0 0 0 0 0 0 0 0 0 13 24 22 30 89 | Total 81 78 116 104 94 221 239 244 248 258 263 290 2234 Total 76 61 | Gen 0 0 4 4 4 6 15 20 6 9 21 20 109 | SC 0 0 1 1 2 2 1 4 4 4 5 5 4 6 6 5 34 SC 0 0 0 | P ST 0 0 0 1 1 0 0 0 0 0 0 0 0 0 0 0 0 0 0 | OBC 0 0 0 4 4 3 3 3 1 1 6 6 7 7 10 9 59 CG OBC 0 0 0 | PWD | EWS 0 0 0 0 0 0 0 0 1 1 2 1 5 | Total 0 0 10 9 8 27 31 21 21 21 7 Total 0 0 | Gen 0 2 0 4 6 1 17 11 12 25 25 117 Gen 0 0 | SC 0 0 0 0 0 0 0 0 0 0 0 0 0 0 0 0 0 0 0 | PI ST 0 0 0 0 0 0 0 0 0 0 0 0 0 0 0 0 0 0 | HD OBC 0 1 0 2 3 0 20 11 24 22 26 25 134 HD OBC 0 0 | PWD 0 0 0 0 0 0 0 0 0 0 0 1 1 1 PWD 0 0 0 0 0 0 0 0 0 0 0 0 0 0 0 0 0 0 0 | EWS 0 0 0 0 0 0 0 0 0 0 0 1 1 3 | Total 0 3 0 6 9 4 46 25 47 42 57 63 302 Total 0 0 | UG 81 78 116 104 94 221 239 242 248 258 263 290 2234 | Total PG 0 0 10 9 9 8 27 31 21 21 21 39 35 210 Total PG 0 0 | PH.D 0 3 0 6 9 4 46 25 47 42 57 63 302 | 10tal of PG+UG +PHD 81 81 126 1112 233 312 298 316 321 359 388 2746 Total of PG+UG+PHD 76 61 |
| Sikkim 2018-19 102 31 18 47 0 0 198 20 5 1 12 0 0 38 2 0 1 2 0 0 0 5 198 38 5 241 2019-20 62 23 18 48 0 0 151 13 4 1 8 0 0 0 26 5 0 0 0 4 0 0 0 9 151 26 9 186 2020-21 69 28 17 41 2 0 157 31 13 3 16 0 0 63 0 0 0 0 0 0 0 0 0 157 63 0 220 2021-22 61 24 15 49 1 0 150 33 12 1 8 0 0 0 54 11 5 1 2 0 0 1 9 150 54 19 223 2022-23 51 28 17 55 1 0 152 5 2 2 2 2 0 0 11 1 9 4 2 6 0 0 3 31 152 11 31 194 2023-24 45 23 18 53 2 0 141 9 4 3 8 0 0 0 24 24 3 0 11 0 0 3 8 141 24 38 203 | 28 | Name of NIT Puducherry Total | 2012-13 2013-14 2013-14 2014-15 2015-16 2016-17 2017-18 2018-19 2019-20 2020-21 2021-22 2022-23 2023-24 Years 2012-13 2013-14 2014-15 | Gen 40 30 57 56 54 117 118 127 113 82 119 122 1035 Gen 36 28 32 | SC 14 12 17 14 15 27 34 35 18 39 35 41 301 SC 14 10 16 | ST 3 5 5 7 5 18 17 17 22 18 22 175 ST 4 5 10 | OBC 23 29 35 27 20 58 69 59 62 86 64 70 602 DG OBC 22 18 30 30 | PWD 1 2 2 0 0 1 1 4 6 5 5 5 32 PWD 0 0 0 0 | EWS 0 0 0 0 0 0 0 0 0 13 24 22 30 89 EWS 0 0 0 | Total 81 78 116 104 94 221 239 242 248 258 263 290 2234 Total 76 61 87 | Gen 0 0 4 4 4 6 15 20 21 20 109 | SC 0 0 1 2 2 1 4 4 4 5 5 4 6 6 5 34 SC 0 0 0 0 0 0 | P ST 0 0 0 0 0 0 0 0 0 0 0 0 0 0 0 0 0 0 | OBC 0 0 4 3 3 1 6 7 10 9 7 10 9 59 OBC 0 0 0 0 0 | PWD 0 0 0 0 0 0 0 0 0 | EWS 0 0 0 0 0 0 0 1 1 2 1 5 5 EWS 0 0 0 0 0 0 0 0 0 0 0 0 0 0 0 0 0 0 0 | Total 0 0 10 9 8 27 31 21 21 39 35 210 Total 0 0 | Gen 0 2 0 4 6 1 17 11 14 12 25 25 117 Gen 0 7 | SC 0 0 0 0 0 3 8 8 2 9 9 6 5 5 111 44 44 SC 0 0 5 5 | PI ST 0 0 0 1 1 | HD OBC 0 1 0 2 3 0 20 11 22 26 25 134 HD OBC 0 0 1 | PWD 0 0 0 0 0 0 0 0 0 0 0 1 1 1 PWD 0 0 0 0 0 0 0 0 0 0 0 0 0 0 0 0 0 0 0 | EWS 0 0 0 0 0 0 0 0 0 0 1 3 3 EWS 0 0 0 0 0 0 0 0 0 0 0 0 0 0 0 0 0 0 0 | Total 0 3 0 6 9 4 46 25 47 42 57 63 302 Total 0 0 14 | UG 81 78 116 104 94 221 239 242 248 258 263 290 2234 UG 76 61 87 | Total PG 0 0 10 9 8 27 31 21 21 21 39 35 210 Total PG 0 0 | PH.D 0 3 0 6 9 4 46 25 47 42 57 63 302 PH.D 0 0 | Total of |
| 2018-19 102 31 18 47 0 0 198 20 5 1 12 0 0 38 2 0 1 2 0 0 5 198 38 5 241 2019-20 62 23 18 48 0 0 151 13 4 1 8 0 0 0 26 5 0 0 4 0 0 9 151 26 9 186 2020-21 69 28 17 41 2 0 157 31 13 3 16 0 0 63 0 0 0 0 0 0 0 0 157 63 0 220 2021-22 61 24 15 49 1 0 150 33 12 1 8 0 0 0 54 11 5 1 2 0 0 1 17 63 0 220 2021-23 51 28 17 55 1 0 152 5 2 2 2 2 0 0 11 1 19 4 2 6 0 0 31 152 11 31 194 2023-24 45 23 18 53 2 0 141 9 4 3 8 0 0 0 24 24 3 0 11 0 0 0 38 141 24 38 203 | 28 | Name of NIT Puducherry Total | 2012-13 2013-14 2013-16 2015-16 2016-17 2017-18 2019-20 2020-21 2021-22 2021-22 2022-23 2023-24 Years 2013-14 2014-15 2014-15 2015-16 | Gen 40 30 57 56 54 117 118 82 119 122 1035 Gen 36 28 32 44 | SC 14 12 17 14 15 27 34 18 39 35 18 39 35 41 301 SC 14 10 15 17 | ST 3 5 5 5 7 7 5 18 17 36 22 18 22 175 ST 4 5 5 10 9 | OBC 23 29 35 27 20 58 69 59 62 86 64 70 602 DG OBC 22 18 30 35 35 | PWD 1 2 2 0 0 1 1 4 6 5 5 5 32 PWD 0 0 0 0 0 | EWS 0 0 0 0 0 0 0 0 13 24 22 30 89 | Total 81 78 116 94 221 239 242 248 258 263 290 2234 Total 76 61 87 105 | Gen 0 0 4 4 4 6 15 20 6 9 21 109 | SC 0 0 1 2 2 1 4 4 5 4 6 5 5 34 SC 0 0 0 0 0 0 | P ST 0 0 0 0 0 0 0 0 0 0 0 0 0 0 0 0 0 0 | OBC 0 0 4 3 3 1 6 7 7 10 9 59 OBC 0 0 0 0 0 0 0 0 0 0 0 0 | PWD | EWS 0 0 0 0 0 0 0 0 1 1 2 1 5 | Total 0 0 10 9 9 8 27 31 21 21 21 39 35 210 Total 0 0 0 | Gen 0 2 0 4 6 1 17 11 14 12 25 117 Gen 0 0 4 | SC 0 0 0 0 0 0 3 3 8 2 9 9 6 6 5 111 44 44 5 C 0 0 0 5 5 0 0 | PI ST 0 0 0 0 1 1 0 0 0 0 1 1 0 0 0 0 1 1 0 0 0 0 1 1 0 0 0 1 1 0 0 0 1 1 0 0 0 1 1 0 0 0 1 1 0 0 0 1 1 0 0 0 1 1 0 0 0 1 1 0 0 0 1 1 0 0 0 0 1 1 0 0 0 0 0 1 1 0 | HD OBC 0 1 0 2 3 0 20 11 24 22 26 25 134 HD OBC 0 0 1 5 | PWD | EWS 0 0 0 0 0 0 0 0 0 0 0 0 0 0 0 0 0 0 0 | Total 0 3 0 6 9 4 4 46 25 47 42 57 63 302 Total 0 0 14 | UG 81 78 116 104 94 221 239 242 248 258 263 290 2234 UG 76 61 87 | Total PG 0 0 0 10 9 9 8 27 31 21 21 21 39 35 210 Total PG 0 0 0 | PH.D 0 3 0 6 9 4 4 46 25 47 42 57 63 302 PH.D 0 0 14 | Iotal of |
| 2020-21 69 28 17 41 2 0 157 31 13 3 16 0 0 63 0 15 4 19 223 2023-22 23 18 53 2 0 141 9 4 < | 28 SI. No. | Name of NIT Puducherry Total Name of NIT | 2012-13 2013-14 2014-15 2015-16 2016-17 2017-18 2018-19 2019-20 2020-21 2021-22 2022-23 2023-24 Years 2014-15 2015-16 2015-16 2015-16 2015-16 2015-16 | Gen 40 30 57 56 54 117 118 127 113 82 119 122 1035 Gen 36 28 32 44 65 69 | SC 14 12 17 14 15 27 34 35 41 301 SC 14 10 15 17 14 44 46 | ST 3 5 5 7 5 18 17 17 17 22 18 22 175 ST 4 5 10 9 14 20 | OBC 23 29 35 27 20 58 69 59 59 62 86 64 70 602 OBC 22 18 30 35 17 55 | PWD 1 2 2 0 0 1 1 4 6 5 5 5 32 PWD 0 0 0 0 0 0 | EWS 0 0 0 0 0 0 0 0 0 13 24 22 30 89 EWS 0 0 0 0 0 0 0 0 0 0 0 0 0 0 0 0 0 0 0 | Total 81 78 116 104 94 221 239 242 248 258 263 290 2234 Total 76 61 87 105 140 | Gen 0 0 4 4 4 6 15 20 6 9 21 20 109 | SC 0 0 1 2 2 2 1 4 4 4 5 5 4 6 6 5 34 SC 0 0 0 0 0 4 4 | P ST 0 0 0 0 0 0 0 0 0 0 0 0 0 0 0 0 0 0 | OBC 0 0 4 3 3 1 6 7 10 9 59 0 0 0 0 0 0 0 0 0 0 0 0 0 0 0 0 0 | PWD | EWS 0 0 0 0 0 0 0 0 1 1 2 1 5 | Total 0 0 10 9 8 8 27 31 21 21 21 21 0 0 0 10 0 10 0 0 0 0 19 | Gen 0 2 0 4 6 1 17 11 12 25 25 117 Gen 0 0 7 4 23 9 | SC 0 0 0 0 0 3 8 8 2 9 6 5 111 44 | PI ST 0 0 0 0 1 1 0 0 0 0 0 0 0 0 0 0 0 0 0 | HD OBC 0 1 0 2 3 0 20 11 24 22 26 25 134 HD OBC 0 0 1 1 2 1 2 2 2 2 2 2 2 2 2 2 2 2 2 2 | PWD 0 0 0 0 0 0 0 0 0 0 1 1 1 PWD 0 0 0 0 0 0 0 0 0 0 0 0 0 0 0 0 0 0 0 | EWS 0 0 0 0 0 0 0 0 0 0 1 1 3 EWS 0 0 0 0 0 0 0 0 0 0 0 0 0 0 0 0 0 0 0 | Total 0 3 0 6 9 4 46 25 47 42 57 63 302 Total 0 0 14 9 26 | UG 81 78 116 104 94 221 239 242 248 258 263 290 2234 UG 61 87 105 140 190 | Total PG 0 0 10 9 8 8 27 31 21 21 39 35 210 Total PG 0 0 0 19 36 | PH.D 0 3 0 6 9 4 46 25 47 42 57 63 302 PH.D 0 0 14 9 26 15 | Total of |
| 2021-22 61 24 15 49 1 0 150 33 12 1 8 0 0 54 11 5 1 2 0 0 19 150 54 19 223 2022-23 51 28 17 55 1 0 152 5 2 2 2 2 0 0 11 19 4 2 6 0 0 31 152 11 31 194 2023-24 45 23 18 53 2 0 141 9 4 3 8 0 0 24 24 3 0 11 0 0 38 141 24 38 203 | 28 SI. No. | Name of NIT Puducherry Total Name of NIT | 2012-13 2013-14 2014-15 2015-16 2016-17 2017-18 2018-19 2019-20 2020-21 2021-22 2022-23 2023-24 Years 2014-15 2015-16 2016-17 2017-18 2016-17 2017-18 | Gen 40 30 57 56 54 117 118 127 113 82 119 122 1035 Gen 36 28 32 44 65 69 | SC 14 12 17 14 15 27 34 35 18 39 35 41 301 SC 14 10 15 17 44 46 31 | ST 3 5 5 7 5 18 17 17 36 22 18 22 175 ST 4 5 10 9 14 20 18 | OBC 23 29 35 27 20 58 69 59 62 86 64 70 602 18 18 30 35 17 55 47 | PWD 1 2 2 0 0 1 1 4 6 5 5 5 32 PWD 0 0 0 0 0 0 0 0 | EWS 0 0 0 0 0 0 0 0 13 24 22 30 89 EWS 0 0 0 0 0 0 0 0 0 0 0 0 0 0 0 0 0 0 0 | Total 81 78 116 104 94 221 239 242 248 258 263 290 2234 Total 76 81 87 105 140 198 | Gen 0 0 4 4 4 6 15 20 6 9 21 20 109 Gen 0 0 0 21 20 21 20 | SC 0 0 1 2 2 1 4 4 4 5 5 4 6 6 5 5 34 SC 0 0 0 0 0 4 5 5 5 5 | P ST 0 0 0 0 1 1 0 0 0 0 1 1 0 0 0 0 1 1 0 0 0 0 1 1 0 0 0 0 1 1 0 | OBC 0 0 4 3 3 1 6 7 10 9 7 10 9 OBC 0 0 0 10 12 | PWD 0 0 0 0 0 0 0 0 0 | EWS 0 0 0 0 0 1 1 2 1 5 5 EWS 0 0 0 0 0 0 0 0 0 0 0 0 0 0 0 0 0 0 0 | Total 0 0 10 9 8 27 31 21 21 39 35 210 Total 0 0 0 36 38 | Gen 0 2 0 4 6 1 17 11 14 12 25 25 117 Gen 0 7 4 23 9 2 | SC 0 0 0 0 3 8 2 9 9 6 5 5 111 44 44 SC 0 0 0 5 5 0 0 2 2 3 3 0 0 | PI ST 0 0 0 1 1 0 0 0 1 1 0 0 0 1 1 1 0 0 0 1 1 1 0 0 0 1 1 1 0 | HD OBC 0 1 0 2 3 0 20 11 24 22 26 25 134 HD OBC 0 0 1 5 1 2 2 2 2 2 2 2 2 2 2 2 2 2 2 2 2 2 | PWD 0 0 0 0 1 1 PWD 0 0 0 0 0 0 0 0 0 | EWS 0 0 0 0 0 0 0 0 0 0 0 0 0 0 0 0 0 0 0 | Total 0 3 0 6 9 4 46 25 47 42 57 63 302 Total 0 0 14 9 26 15 5 | UG 81 78 116 104 94 221 239 242 248 258 263 290 2234 UG 76 61 87 105 140 198 | Total PG 0 0 10 9 8 27 31 21 21 39 35 210 Total PG 0 0 0 0 36 38 | PH.D 0 3 0 6 9 4 46 25 47 42 57 63 302 PH.D 0 14 9 26 15 5 | Total of |
| 2022-23 51 28 17 55 1 0 152 5 2 2 2 0 0 11 19 4 2 6 0 0 31 152 11 31 194 2023-24 45 23 18 53 2 0 141 9 4 3 8 0 0 24 24 3 0 11 0 0 38 141 24 38 203 | 28 SI. No. | Name of NIT Puducherry Total Name of NIT | 2012-13 2013-14 2014-15 2015-16 2016-17 2017-18 2019-20 2020-21 2021-23 2023-24 Years 2014-15 2016-17 2017-18 2016-17 2017-18 2018-19 2018-19 2018-19 2018-19 2018-19 2018-19 2018-19 2018-19 2018-19 | Gen 40 30 57 56 54 117 118 82 119 122 1035 Gen 36 28 32 44 65 69 102 62 | SC 14 12 17 14 15 27 34 35 18 39 35 14 301 SC 14 10 15 17 44 44 46 31 23 | ST 3 5 5 7 7 5 18 17 36 22 18 22 175 ST 4 5 10 9 14 20 18 18 | OBC 23 29 35 20 58 69 59 62 86 64 70 602 18 30 35 17 55 47 48 | PWD 1 2 2 0 0 1 1 1 4 6 5 5 5 32 PWD 0 0 0 0 0 0 0 0 0 0 0 0 0 | EWS 0 0 0 0 0 0 0 0 13 24 22 30 89 EWS 0 0 0 0 0 0 0 0 0 0 0 0 0 0 0 0 0 0 0 | Total 81 78 116 104 94 221 239 242 248 258 263 290 2234 Total 76 61 87 105 140 199 198 151 | Gen 0 0 4 4 4 6 15 5 6 9 21 20 109 Gen 0 0 0 10 21 20 13 | SC 0 0 1 1 2 2 1 1 4 4 5 5 4 6 6 5 34 5 5 6 0 0 0 0 0 0 4 5 5 5 4 4 6 6 5 6 6 6 6 6 6 6 6 6 6 6 | P ST 0 0 0 0 0 0 0 0 0 0 0 0 0 0 0 0 0 0 | OBC 0 0 4 3 3 1 6 7 9 7 10 9 59 OBC 0 0 0 4 10 12 8 | PWD | EWS 0 0 0 0 0 0 0 1 1 1 2 1 5 | Total 0 0 10 9 8 27 31 21 21 23 9 35 210 Total 0 0 19 36 38 38 | Gen 0 2 0 4 6 1 17 17 11 14 12 25 117 Gen 0 0 7 4 23 9 2 5 | SC 0 0 0 0 0 3 3 8 5 5 11 44 44 44 44 44 44 44 44 44 44 44 44 | PI ST 0 0 0 1 1 0 0 0 1 1 0 0 0 1 1 0 0 0 1 1 0 0 0 1 1 0 0 0 1 1 0 0 0 1 1 0 0 0 1 1 1 0 0 0 0 1 1 1 0 0 0 0 1 1 1 0 0 0 0 1 1 1 0 0 0 0 0 1 1 1 0 | HD OBC 0 1 0 2 3 0 20 11 24 22 26 134 HD OBC 0 0 1 1 24 22 26 4 | PWD 0 0 0 0 0 1 1 PWD 0 0 0 0 0 0 0 0 0 | EWS 0 0 0 0 0 0 0 0 0 0 0 1 3 EWS 0 0 0 0 0 0 0 0 0 0 0 0 0 0 0 0 0 0 0 | Total 0 3 0 6 9 4 46 25 47 42 57 63 302 Total 0 0 14 9 26 15 5 | UG 81 78 116 104 94 221 239 242 248 258 263 290 2234 UG 76 61 87 105 140 199 198 | Total PG 0 0 10 10 9 8 27 21 21 39 35 210 Total PG 0 0 0 19 36 38 26 | PH.D 0 3 0 6 9 4 46 25 47 42 57 63 302 PH.D 0 0 1 14 9 26 15 9 | Iotal of |
| | 28 SI. No. | Name of NIT Puducherry Total Name of NIT | 2012-13 2013-14 2014-15 2015-16 2016-17 2017-18 2018-19 2019-20 2020-21 2021-22 2022-23 2023-24 Years 2014-13 2013-14 2014-15 2015-16 2016-17 2017-18 2018-19 2019-20 2019-20 | Gen 40 30 57 56 54 117 118 127 113 82 119 122 1035 Gen 36 28 32 44 65 69 102 62 69 | SC 14 12 17 14 15 27 34 35 18 39 35 41 301 SC 14 46 31 22 28 | ST 3 5 5 5 7 7 5 18 17 17 17 36 22 18 22 175 ST 4 5 10 9 9 14 20 18 18 18 17 | OBC 23 29 35 27 20 58 69 62 86 64 70 602 OBC 22 18 30 35 17 55 47 48 41 | PWD 1 2 0 0 1 1 4 6 5 5 32 PWD 0 0 0 0 0 0 0 0 0 2 | EWS 0 0 0 0 0 0 0 0 0 0 13 24 22 30 89 EWS 0 0 0 0 0 0 0 0 0 0 0 0 0 0 0 0 0 0 0 | Total 81 78 116 104 94 221 239 242 248 258 263 290 2234 Total 76 61 87 105 140 190 198 151 157 | Gen 0 0 4 4 4 6 15 20 6 9 21 20 109 Gen 0 0 0 11 21 20 13 31 | SC 0 0 1 1 2 2 1 1 4 4 4 5 5 4 6 6 5 34 SC 0 0 0 0 0 4 4 5 5 5 4 1 1 3 | P ST 0 0 0 0 0 0 0 0 0 0 0 0 0 0 0 0 0 0 | OBC 0 0 4 3 3 1 6 7 10 9 59 0 0 0 0 4 10 10 12 8 16 | PWD 0 0 0 0 0 0 0 0 0 | EWS 0 0 0 0 0 0 0 1 1 2 1 5 | Total 0 0 10 9 8 8 27 31 21 21 21 39 35 210 Total 0 0 0 19 36 38 26 63 | Gen 0 2 0 4 6 1 17 11 12 25 25 117 Gen 0 0 7 4 23 9 2 5 0 | SC 0 0 0 0 0 3 3 8 8 2 9 6 5 5 111 44 SC 0 0 0 5 5 0 2 2 3 3 0 0 0 0 | PI ST 0 0 0 1 1 0 0 0 1 1 0 0 0 1 1 0 0 0 1 1 0 0 0 1 1 0 0 0 1 1 0 0 0 1 1 0 0 0 1 1 1 0 0 0 0 1 1 1 0 0 0 0 1 1 1 0 0 0 0 1 1 1 0 0 0 0 0 1 1 1 0 | HD OBC 0 1 0 2 3 0 20 11 24 22 26 25 134 HD OBC 0 0 1 1 5 1 2 2 4 0 | PWD 0 0 0 0 0 0 0 0 0 0 0 1 1 1 0 0 0 0 0 | EWS 0 0 0 0 0 0 0 0 0 0 0 1 1 3 EWS 0 0 0 0 0 0 0 0 0 0 0 0 0 0 0 0 0 0 0 | Total 0 3 0 6 9 4 46 25 47 42 57 63 302 Total 0 0 14 9 26 15 5 9 0 | UG 81 78 116 104 94 221 239 242 248 258 263 290 2234 UG 76 61 87 109 190 199 198 151 167 | Total PG 0 0 10 9 9 8 27 31 21 21 21 39 35 210 Total PG 0 0 0 19 36 38 38 63 | PH.D 0 3 0 6 9 4 46 25 47 42 57 63 302 PH.D 0 0 14 9 26 15 5 9 0 | Total of PG+UG+PHD 81 81 126 1112 233 312 298 386 2746 Total of PG-UG+PHD 76 61 101 114 185 241 241 186 220 |
| 10tal 064 3U3 165 4/U 6 U 16U6 142 49 12 68 0 0 271 104 22 6 34 0 0 166 1608 271 166 2045 | 28 SI. No. | Name of NIT Puducherry Total Name of NIT | 2012-13 2013-14 2014-15 2015-16 2016-17 2017-18 2018-19 2019-20 2020-21 2022-23 2023-24 Years 2014-15 2016-16 2016-17 2017-18 2018-19 2019-20 2020-21 2020-22 2022-23 | Gen 40 30 57 56 54 117 118 82 119 122 1035 Gen 36 28 32 44 65 69 61 102 62 69 61 51 | SC 14 12 17 14 15 27 34 18 39 35 18 39 35 11 10 10 15 17 44 44 46 31 23 28 24 28 | ST 3 5 5 7 7 5 18 17 36 22 18 22 175 ST 4 5 5 10 9 14 20 18 18 18 17 15 17 15 17 | OBC 23 29 35 27 20 58 69 62 86 64 70 602 JG OBC 22 18 30 35 17 55 47 48 41 49 55 | PWD 1 2 2 0 0 1 1 4 6 5 5 5 32 PWD 0 0 0 0 0 0 1 1 1 1 1 1 1 1 1 1 1 1 1 | EWS 0 0 0 0 0 0 0 0 13 24 22 30 89 EWS 0 0 0 0 0 0 0 0 0 0 0 0 0 0 0 0 0 0 0 | Total 81 78 116 104 94 221 239 242 248 258 263 290 2234 Total 76 61 87 105 140 190 198 151 157 150 152 | Gen 0 0 4 4 4 6 15 20 6 9 21 20 109 Gen 0 0 110 21 20 13 31 31 33 5 | SC 0 0 1 1 2 2 2 1 1 4 4 5 5 4 6 6 5 5 34 SC 0 0 0 0 0 4 4 5 5 5 4 1 13 2 2 | P ST 0 0 0 0 0 0 0 0 0 0 0 0 0 0 0 0 0 0 | OBC 0 0 4 3 3 1 6 7 7 10 9 59 OBC 0 0 0 4 110 12 8 16 8 | PWD | EWS 0 0 0 0 0 0 0 1 1 1 2 1 5 | Total 0 0 10 9 8 27 31 21 21 39 35 210 Total 0 0 0 19 36 38 26 63 411 | Gen 0 2 0 4 6 1 17 11 14 12 25 117 Gen 0 0 7 4 23 9 2 5 0 11 19 | SC 0 0 0 0 0 3 3 8 2 9 9 6 6 5 111 44 4 4 4 4 4 4 4 4 4 4 4 4 4 4 4 | PI ST 0 0 0 0 1 1 0 0 0 0 1 1 0 0 0 1 1 0 0 0 1 1 1 0 0 0 0 1 1 1 1 0 0 0 0 1 1 1 1 1 0 0 0 0 1 | HD OBC 0 1 0 2 3 0 20 111 24 22 26 134 HD OBC 0 0 1 1 5 1 2 4 0 2 6 | PWD 0 0 0 0 0 1 1 PWD 0 0 0 0 0 0 0 0 0 | EWS 0 0 0 0 0 0 0 0 0 0 0 0 0 0 0 0 0 0 0 | Total 0 3 0 6 9 4 4 46 25 47 42 57 63 302 Total 0 0 1 4 9 26 15 5 9 0 19 | UG 81 78 116 104 94 221 239 242 248 258 263 290 2234 UG 76 61 87 105 140 190 198 151 157 150 152 | Total PG 0 0 10 10 9 9 8 27 31 21 21 21 39 35 210 Total PG 0 0 0 0 19 36 38 26 63 38 26 63 | PH.D 0 3 0 6 9 4 446 25 47 42 57 63 302 PH.D 0 0 1 1 9 26 15 9 0 1 19 31 | Iotal of |
| | 28 SI. No. | Name of NIT Puducherry Total Name of NIT | 2012-13 2013-14 2014-15 2015-16 2016-17 2017-18 2018-19 2019-20 2020-21 2022-23 2023-24 Years 2014-15 2016-16 2016-17 2017-18 2018-19 2019-20 2020-21 2020-22 2022-23 | Gen 40 30 57 56 54 117 118 127 113 82 119 122 1035 | SC 14 12 17 14 15 27 34 35 18 39 35 41 301 SC 14 46 31 22 8 24 28 23 23 | ST 3 5 5 5 7 7 5 18 17 17 17 36 22 18 22 175 ST 4 5 10 9 14 20 18 18 17 17 18 | OBC 23 29 35 20 58 69 62 86 64 70 OBC 22 18 30 35 17 55 47 48 41 49 55 53 | PWD 1 2 2 0 0 1 1 4 6 5 5 5 32 PWD 0 0 0 0 0 0 0 1 1 1 1 2 1 1 1 2 | EWS 0 0 0 0 0 0 0 0 13 24 22 30 89 EWS 0 0 0 0 0 0 0 0 0 0 0 0 0 0 0 0 0 0 0 | Total 81 78 116 104 94 221 239 242 248 258 263 290 2234 Total 76 61 87 105 140 190 198 151 157 150 152 141 | Gen 0 0 4 4 4 6 15 20 6 9 21 20 109 | SC 0 0 1 1 2 2 2 1 4 4 4 5 5 4 6 6 5 5 5 5 4 1 1 3 1 2 2 4 4 4 4 1 3 1 2 2 4 4 4 4 4 4 4 4 5 5 5 5 5 5 5 5 5 5 | P ST 0 0 0 0 0 0 0 0 0 0 0 0 0 0 0 0 0 0 | OBC 0 0 4 3 3 1 6 7 10 9 59 CB OBC 0 0 0 10 12 16 8 16 8 2 8 | PWD | EWS 0 0 0 0 0 0 0 1 1 1 2 1 5 | Total 0 0 10 9 8 8 27 31 21 21 21 39 35 210 Total 0 0 0 19 36 38 38 63 54 11 | Gen 0 2 0 4 6 1 17 11 14 12 25 25 117 Gen 0 0 7 4 23 9 2 5 0 11 11 19 24 | SC 0 0 0 0 0 3 3 8 2 9 9 6 5 5 111 44 4 4 4 4 4 4 4 4 4 4 4 4 4 4 | PI ST 0 0 0 1 1 0 0 0 1 1 0 0 0 1 1 0 0 0 1 1 0 0 0 1 1 0 0 0 1 1 0 0 0 1 1 0 0 0 1 1 0 0 0 1 1 0 0 0 1 1 0 0 0 1 1 0 0 0 1 1 0 0 0 1 1 0 0 0 1 1 0 0 0 1 1 0 0 0 1 1 0 0 0 1 1 0 0 0 0 1 1 0 0 0 0 1 1 0 0 0 0 1 1 0 0 0 0 1 1 0 0 0 0 1 1 0 0 0 0 1 1 0 | HD OBC 0 1 0 2 3 0 20 11 24 22 26 25 134 HD OBC 0 0 1 1 5 1 2 2 4 0 2 6 6 111 | PWD 0 0 0 0 0 0 0 0 0 0 1 1 1 PWD 0 0 0 0 0 0 0 0 0 0 0 0 0 0 0 0 0 0 0 | EWS 0 0 0 0 0 0 0 0 0 0 0 1 1 3 | Total 0 3 0 6 9 4 46 25 47 42 57 63 302 Total 0 0 14 9 26 15 5 9 0 19 31 38 | UG 81 78 116 104 94 221 239 242 248 258 263 290 2234 UG 76 61 87 105 140 190 191 195 157 150 150 150 150 150 150 150 150 150 150 | Total PG 0 0 10 9 8 27 31 21 21 21 39 35 210 Total PG 0 0 0 19 36 38 38 63 54 11 24 | PH.D 0 3 0 6 9 4 46 25 47 42 57 63 302 PH.D 0 0 14 9 26 15 9 0 19 31 38 | Total of PG+UG+PHD 81 81 126 119 233 312 298 386 2746 61 101 114 185 241 241 241 186 220 223 196 1976 1976 1976 1976 1976 1976 1976 |

| | | | | | ı | JG | | | | | | | PG | | | | | | P | HD | | | | | Total | | Total of |
|---------|-------------------|--------------------|-------------|------------|------------|------------|----------|-------|--------------|------------|------------|------------|-------|------|------|------------|------------|------------|------|----------|--------------|-----|------------|--------------|------------|------------|-----------------|
| SI. No. | Name of NIT | Years | Gen | sc | ST | ОВС | PWD | EWS | Total | Gen | sc | ST | ОВС | PWD | EWS | Total | Gen | sc | ST | ОВС | PWD | EWS | Total | UG | PG | PH.D | PG+UG+ PHD |
| | | 2012-13 | | | | | | | 0 | | | | | | | 0 | | | | | | | 0 | 0 | 0 | 0 | 0 |
| | | 2013-14 | | | | | | | 0 | | | | | | | 0 | | | | | | | 0 | 0 | 0 | 0 | 0 |
| | | 2014-15 | | | | | | | 0 | | | | | | | 0 | | | | | | | 0 | 0 | 0 | 0 | 0 |
| | | 2015-16 | | | | | | | 0 | | | | | | | 0 | | | | | | | 0 | 0 | 0 | 0 | 0 |
| | | 2016-17 | | | | | | | 0 | | | | | | | 0 | | | | | | | 0 | 0 | 0 | 0 | 0 |
| 30 | Uttarakhand | 2017-18 | | | | | | | 0 | | | | | | | 0 | | | | | | | 0 | 0 | 0 | 0 | 0 |
| 50 | Ottarakriana | 2018-19 | | | | | | | 0 | | | | | | | 0 | | | | | | | 0 | 0 | 0 | 0 | 0 |
| | | 2019-20 | 295 | 103 | 53 | 251 | 0 | 14 | 716 | 36 | 14 | 2 | 27 | 0 | 0 | 79 | 58 | 7 | 1 | 5 | 1 | 0 | 72 | 716 | 79 | 72 | 867 |
| | | 2020-21 | 233 | 85 | 45 | 205 | 15 | 11 | 594 | 45 | 11 | 1 | 24 | 0 | 4 | 85 | 79 | 10 | 2 | 10 | 2 | 2 | 105 | 594 | 85 | 105 | 784 |
| | | 2021-22 | 183 | 76 | 41 | 156 | 23 | 10 | 489 | 35 | 8 | 0 | 20 | 0 | 5 | 68 | 42 | 7 | 2 | 11 | 2 | 5 | 69 | 489 | 68 | 69 | 626 |
| | | 2022-23 | 168 | 82 | 43 | 152 | 51 | 9 | 505 | 16 | 3 | 0 | 12 | 0 | 3 | 34 | 43 | 7 | 3 | 12 | 2 | 4 | 71 | 505 | 34 | 71 | 610 |
| | | 2023-24 | 168 | 81 | 42 | 149 | 51 | 9 | 500 | 13 | 1 | 0 | 9 | 0 | 2 | 25 | 43 | 9 | 3 | 13 | 2 | 4 | 74 | 500 | 25 | 74 | 599 |
| | Total | | 1047 | 427 | 224 | 913 | 140 | 53 | 2804 | 145 | 37 | 3 | 92 | 0 | 14 | 291 | 265 | 40 | 11 | 51 | 9 | 15 | 391 | 2804 | 291 | 391 | 3486 |
| | | | | | | JG | | | | | | | PG . | | | | | | D | HD | | | | | Total | | Total of |
| SI. No. | Name of NIT | Years | Gen | sc | ST | ОВС | PWD | EWS | Total | Gen | sc | ST | ОВС | PWD | EWS | Total | Gen | sc | ST | ОВС | PWD | EWS | Total | UG | PG | PH.D | PG+UG+ |
| | | 2012-13 | 0 | 0 | 0 | 0 | 0 | 0 | 0 | 0 | 0 | 0 | 0 | 0 | 0 | 0 | 0 | 0 | 0 | 0 | 0 | 0 | 0 | 0 | 0 | 0 | PHD 0 |
| | | 2012-13 | 0 | 0 | 0 | 0 | 0 | 0 | 0 | 0 | 0 | 0 | 0 | 0 | 0 | 0 | 0 | 0 | 0 | 0 | 0 | 0 | 0 | 0 | 0 | 0 | 0 |
| | | 2013-14 | 0 | 0 | 0 | 0 | 0 | 0 | 0 | 0 | 0 | 0 | 0 | 0 | 0 | 0 | 0 | 0 | 0 | 0 | 0 | 0 | 0 | 0 | 0 | 0 | 0 |
| | | 2015-16 | 207 | 62 | 34 | 108 | 10 | 0 | 421 | 0 | 0 | 0 | 0 | 0 | 0 | 0 | 0 | 0 | 0 | 0 | 0 | 0 | 0 | 421 | 0 | 0 | 421 |
| | | 2016-17 | 185 | 63 | 36 | 103 | 10 | 0 | 397 | 0 | 0 | 0 | 0 | 0 | 0 | 0 | 0 | 0 | 0 | 0 | 0 | 0 | 0 | 397 | 0 | 0 | 397 |
| | | 2017-18 | 208 | 69 | 34 | 117 | 10 | 0 | 438 | 0 | 0 | 0 | 0 | 0 | 0 | 0 | 0 | 0 | 0 | 0 | 0 | 0 | 0 | 438 | 0 | 0 | 438 |
| 31 | Andhra Pradesh | 2018-19 | 229 | 70 | 36 | 120 | 18 | 0 | 473 | 0 | 0 | 0 | 0 | 0 | 0 | 0 | 0 | 0 | 0 | 0 | 0 | 0 | 0 | 473 | 0 | 0 | 473 |
| | | 2019-20 | 224 | 68 | 36 | 116 | 18 | 0 | 462 | 0 | 0 | 0 | 0 | 0 | 0 | 0 | 16 | 6 | 3 | 10 | 0 | 1 | 36 | 462 | 0 | 36 | 498 |
| | | 2020-21 | 275 | 88 | 44 | 154 | 23 | 0 | 584 | 18 | 3 | 1 | 21 | 0 | 6 | 49 | 17 | 6 | 0 | 12 | 0 | 4 | 39 | 584 | 49 | 39 | 672 |
| | | 2021-22 | 269 | 108 | 56 | 186 | 27 | 70 | 716 | 20 | 9 | 2 | 18 | 0 | 6 | 55 | 20 | 4 | 1 | 7 | 0 | 1 | 33 | 716 | 55 | 33 | 804 |
| | | 2022-23 | 278 | 106 | 53 | 187 | 24 | 68 | 716 | 4 | 3 | 1 | 6 | 0 | 1 | 15 | 12 | 0 | 0 | 7 | 0 | 1 | 20 | 716 | 15 | 20 | 751 |
| | | 2023-24 | 176 | 67 | 35 | 118 | 18 | 44 | 458 | 0 | 0 | 0 | 0 | 0 | 0 | 0 | 8 | 5 | 0 | 6 | 0 | 1 | 20 | 458 | 0 | 20 | 478 |
| | Total | | 2051 | 701 | 364 | 1209 | 158 | 182 | 4665 | 42 | 15 | 4 | 45 | 0 | 13 | 119 | 73 | 21 | 4 | 42 | 0 | 8 | 148 | 4665 | 119 | 148 | 4932 |
| | | | | | | | | | | | | | | | | | | | | | | | | | | | |
| SI. No. | Name of NIT | Years | | | | JG | | | Total | | | | PG | | | Total | | | | HD | | | Total | | Total | | Total of PG+UG+ |
| 0110. | Manio or Mi | | Gen | sc | ST | OBC | PWD | EWS | | Gen | sc | ST | OBC | PWD | EWS | | Gen | sc | ST | ОВС | PWD | EWS | | UG | PG | PH.D | PHD |
| | | 2012-13 | 962 | 347 | 157 | 513 | 18 | 0 | 1997 | 589 | 196 | 21 | 245 | 6 | 0 | 1057 | 430 | 102 | 1 | 51 | 0 | 0 | 584 | 1997 | 1057 | 584 | 3638 |
| | | 2013-14 | 986 | 342 | 149 | 510 | 9 | 0 | 1996 | 577 | 189 | 19 | 240 | 4 | 0 | 1029 | 420 | 98 | 1 | 49 | 0 | 0 | 568 | 1996 | 1029 | 568 | 3593 |
| | | 2014-15 | 921 | 345 | 151 | 580 | 16 | 0 | 2013 | 565 | 174 | 17 | 230 | 2 | 0 | 988 | 390 | 68 | 0 | 56 | 0 | 0 | 514 | 2013 | 988 | 514 | 3515 |
| | | 2015-16 | 1012 | 375 | 163 | 587 | 17 | 0 | 2154 | 496 | 162 | 18 | 197 | 3 | 0 | 876 | 398 | 79 | 1 | 56 | 0 | 0 | 534 | 2154 | 876 | 534 | 3564 |
| | | 2016-17 | 1097 | 379 341 | 169 156 | 592 543 | 19 37 | 0 | 2256 2146 | 475 382 | 139 | 15 22 | 183 | 3 | 0 | 815 | 411 571 | 82 140 | 4 | 59 | 0 | 0 | 553 | 2256 2146 | 815 | 553 794 | 3624 3660 |
| 32 | IIEST Shibpur | 2017-18 | 1069 | | | | | 0 | | | 105 | | | _ | - | 720 | | | 4 | 79 | - | | 794 | | 720 | | |
| | | 2018-19 2019-20 | 962 1073 | 320 365 | 204 179 | 713 720 | 48 45 | 51 | 2247 2433 | 487 399 | 117 109 | 25 26 | 229 | 2 | 28 | 862 775 | 507 539 | 158 162 | 4 | 87 99 | 5 | 0 | 756 809 | 2247 2433 | 862 775 | 756 809 | 3865 4017 |
| | | 2019-20 | 861 | 323 | 162 | 611 | 36 | 120 | 2113 | 467 | 142 | 29 | 206 | 2 | 60 | 906 | 513 | 160 | 4 | 85 | 3 | 6 | 771 | 2113 | 906 | 771 | 3790 |
| | | 2020-21 | 1060 | 427 | 222 | 809 | 41 | 228 | 2787 | 509 | 117 | 34 | 194 | 2 | 64 | 920 | 540 | 128 | 1 | 108 | 3 | 12 | 792 | 2787 | 920 | 792 | 4499 |
| | | 2021-22 | 1072 | 417 | 173 | 807 | 43 | 272 | 2784 | 364 | 104 | 21 | 145 | 0 | 67 | 701 | 565 | 135 | 1 | 117 | 3 | 10 | 831 | 2784 | 701 | 831 | 4316 |
| | | 2023-24 | 1043 | 437 | 223 | 879 | 45 | 392 | 3019 | 289 | 119 | 17 | 153 | 0 | 60 | 638 | 542 | 147 | 1 | 127 | 0 | 17 | 834 | 3019 | 638 | 834 | 4491 |
| | Total | 2020 21 | 12118 | 4418 | 2108 | 7864 | 374 | 1063 | 27945 | 5599 | 1673 | 264 | 2441 | 31 | 279 | 10287 | 5826 | 1459 | 23 | 973 | 14 | 45 | 8340 | 27945 | 10287 | 8340 | 46572 |
| | | | | | | | | | | | | | | | | | | | | | | | | | | | |
| | | | | | | | | | | | | | | | | | | | | | | | | | | | |
| | | | | | | | | | | | | | | | | | | | | | | | | | | | |
| SI. No. | Name of NIT | Voore | | | L | JG | | | Total | | | F | PG . | | | Total | | | PI | HD | | | Total | | Total | | of |
| SI. NO. | Name of NII | Years | Gen | sc | ST | ОВС | PWD | EWS | Total | Gen | SC | ST | ОВС | PWD | EWS | Total | Gen | sc | ST | ОВС | PWD | EWS | Total | UG | PG | PH.D | PG+UG |
| | | 2012-13 | 14222 | 4127 | 2093 | 7124 | 431 | 0 | 27997 | 5663 | 1644 | 573 | 2917 | 117 | 0 | 10914 | 2457 | 408 | 127 | 543 | 8 | 0 | 3543 | 27997 | 10914 | 3543 | 42454 |
| | | 2013-14 | 15827 | 4285 | 2321 | 7695 | 470 | 0 | 30598 | 5981 | 1770 | 654 | 3446 | 110 | 0 | 11961 | 2567 | 439 | 128 | 641 | 7 | 0 | 3782 | 30598 | 11961 | 3782 | 46341 |
| | | 2014-15 | 16226 | 4285 | 2388 | 7930 | 563 | 0 | 31392 | 6039 | 1742 | 632 | 3380 | 138 | 0 | 11931 | 2828 | 460 | 149 | 780 | 14 | 0 | 4231 | 31392 | 11931 | 4231 | 47554 |
| | | 2014-15 | 16447 | 4439 | 2523 | 8064 | 574 | 0 | 32047 | 6519 | 1905 | 660 | 3567 | 115 | 0 | 12766 | 2979 | 462 | 114 | 856 | 17 | 21 | 4449 | 32047 | 12766 | 4449 | 49262 |
| | | 2016-17 | 15799 | 4528 | 2780 | | 576 | 0 | 32015 | 6429 | 1957 | | 3718 | 126 | 0 | 12962 | 2719 | 369 | 94 | 748 | 11 | 0 | 3941 | 32047 | 12962 | 3941 | 48918 |
| | | | - | 4528 | | 8332 | | | 33052 | | | 732 716 | | 110 | + | 12841 | + | | | | | | | | - | 4762 | |
| 1 | 31 NITs and IIEST | 2017-18 | 15940 | | 2838 | 8866 | 624 | 0 | | 6573 | 1835 | | 3607 | | 0 | | 3231 | 478 | 132 | 909 | 12 | 0 | 4762 | 33052 | 12841 | | 50655 |
| | Shibpur | 2018-19 | 16826 | 4922 | 3147 | 9549 | 825 | 0 | 35269 | 6653 | 1851 | 775 | 3861 | 114 | 443 | 13697 | 3675 | 631 | 155 | 1224 | 20 | 0 | 5705 | 35269 | 13697 | 5705 | 54671 |
| | | 2019-20 | 16540 | 5479 | 3423 | 10389 | 927 | 1606 | 38364 | 6590 | 2051 | 734 | 4138 | 121 | 701 | 14335 | 4242 | 757 | 191 | 1522 | 21 | 68 | 6801 | 38364 | 14335 | 6801 | 59500 |
| | | 2020-21 | 16545 | 5867 | 3816 | 10994 | 1087 | 2879 | 41188 | 7269 | 2373 | 843 | 4675 | 132 | 1289 | 16581 | 4156 | 819 | 232 | 1630 | 34 | 125 | 6996 | 41188 | 16581 | 6996 | 64765 |
| | | 2021-22 | 16142 | 6287 | 4115 | 11624 | 1133 | 4165 | 43466 | 7213 | 2305 | 829 | 4614 | 132 | 1330 | 16423 | 4287 | 798 | 237 | 1724 | 40 | 195 | 7281 | 43466 | 16423 | 7281 | 67170 |
| | | 2022-23 | 16146 | 6359 | 4086 | 11996 | 1200 | 4905 | 44692 | 6387 | 2081 | 729 | 4037 | 105 | 1204 | 14543 | 4510 | 868 | 261 | 1666 | 45 | 246 | 7596 | 44692 | 14543 | 7596 | 66831 |
| | | 2023-24 | 15961 | 6533 | 4109 | 12266 | 1248 | 5484 | 45601 | 5866 | 1999 | 749 | 3670 | 113 | 1152 | 13549 | 4484 | 958 | 288 | 1845 | 41 | 295 | 7911 | 45601 | 13549 | 7911 | 67061 |
| | Total | | 192621 | 61895 | 37639 | 114829 | 9658 | 19039 | 435681 | 77182 | 23513 | 8626 | 45630 | 1433 | 6119 | 162503 | 42135 | 7447 | 2108 | 14088 | 270 | 950 | 66998 | 435681 | 162503 | 66998 | 665182 |
| | | | | | | | | | | | | | | | | | | | | | | | | | | | |

NITS DIVISION Data regarding Women based budgeting As on date 04.09.2024

| | , | AS O | n date 04.09.2024 | | |
|--------|-----------------------|------------------------|-------------------------|----------------------|--------|
| Sl No. | Name of the Institute | Total Student strength | No. of girl students | Percentage of Girls. | |
| 1 | NIT-Agartala | 4938 | 1225 | 24.81 | |
| 2 | MNNIT-Allahabad | 6240 | 1364 | 21.86 | |
| 3 | NIT-Bhopal | 6827 | 1672 | 24.49 | |
| 4 | NIT-Calicut | 7895 | 2868 | 36.33 | |
| 5 | NIT-Durgapur | 4938 | 1225 | 24.81 | |
| 6 | NIT-Hamirpur | 4796 | 1181 | 24.62 | |
| 7 | MNIT-Jaipur | 5285 | 1416 | 26.79 | |
| 8 | NIT-Jalandhar | 5462 | 1373 | 25.14 | |
| 9 | NIT-Jamshedpur | 4129 | 849 | 20.56 | |
| 10 | NIT-Kurukshetra | 5933 | 1356 | 22.86 | |
| 11 | VNIT-Nagpur | 5079 | 1369 | 26.95 | |
| 12 | NIT-Patna | 4983 | 1059 | 21.25 | |
| 13 | NIT-Raipur | 5735 | 1462 | 25.49 | |
| 14 | NIT-Rourkela | 7882 | 1986 | 25.2 | |
| 15 | NIT-Silchar | 4098 | 830 | 20.25 | |
| 16 | NIT-Srinagar | 4076 | 988 | 24.24 | |
| 17 | SVNIT-Surat | 5760 | 1223 | 21.23 | |
| 18 | NITK-Surathkal | 7022 | 1757 | 25.02 | |
| 19 | NIT-Tiruchirappalli | 7320 | 1933 | 26.41 | |
| 20 | NIT-Warangal | 6905 | 1713 | 24.81 | |
| 21 | NIT-Arunachal Pradesh | 982 | 215 | 21.89 | |
| 22 | NIT-Delhi | 1468 | 308 | 20.98 | |
| 23 | NIT-Goa | 1040 | 267 | 25.67 | |
| 24 | NIT-Manipur | 1055 | 245 | 23.22 | |
| 25 | NIT-Meghalaya | 1093 | 309 | 28.27 | |
| 26 | NIT-Mizoram | 718 | 171 | 23.82 | |
| 27 | NIT-Nagaland | 940 | 241 | 25.64 | |
| 28 | NIT-Puducherry | 1386 | 420 | 30.3 | |
| 29 | NIT-Sikkim | 736 | 160 | 21.74 | |
| 30 | NIT-Uttarakhand | 793 | 180 | 22.7 | |
| 31 | NIT-Andhra Pradesh | 2474 | 583 | 23.57 | |
| 32 | IIEST Shibpur | 4267 | 1062 | 24.89 | |
| | Total | 132255 | 33010 | 24.96 | |
| | | | | | |
| | | | | | 24.96% |



NATIONAL INSTITUTE OF TECHNOLOGY SRINAGAR

(An autonomous Institute of National Importance under the aegis of Ministry of Education, Govt. of India)

हजरतबल, श्रीनगर,जम्मू-कश्मीर, 190006,भारत Hazratbal, Srinagar Jammu and Kashmir, 190006, INDIA

Technical Section - III (NITs Desk), Department of Higher Education, Ministry of Education (Shiksha Mantralaya), Government of India, Room No.435, C - Wing, Shastri Bhawan, New Delhi - 110115

Subject: Inputs/Comments for admitted Lok Sabha Unstarred Question No. 3273 regarding Campus Recruitment to be answered on 12.08.2024 - reg.

Sir,

This has reference to email dated Wed, 07 Aug, 2024, received from **NITs Division of MoE** regarding above cited subject. In this regard, required information pertaining to NIT Srinagar is as under:

| Silliagal is as ulidel. | |
|--------------------------------------|---|
| Information sought | Reply |
| (a) whether it is a fact that only | A significant factor that affects the overall placement |
| 7% of colleges in the country | percentage is the diverse career paths chosen by our |
| achieve cent percent campus | students. While a portion of students opt for campus |
| placement; | placements, others pursue higher studies, venture into |
| | entrepreneurship, or prepare for state and central public |
| | sector unit (PSU) jobs. |
| | To provide a clearer picture, let's look at the placement data |
| | of NIT Srinagar over the past three academic years: |
| | • In 2021, our placement rate was 75%. |
| | • In 2022, it increased to 78%. |
| | • In 2023, we achieved an 83% placement rate. |
| | These figures reflect the commitment of our institution to |
| | improve placement outcomes continuously. However, it is |
| | important to note that many of our students prioritize |
| | preparing for competitive exams for government jobs or |
| | decide to continue their education, which naturally impacts |
| | the overall placement statistics. |
| (b) whether it is also a fact that | As far as our past experience is concerned & the feedback |
| the top challenges for a | received from the recruiters the skill gap and the inability |
| significant percentage of | to find the right talent are significant challenges for a large |
| recruiters are the skill gap and | percentage of them. Many employers find that some of the |
| inability to find the right talent; | graduates lack the necessary skills and competencies |
| | required for the job market. |
| (c) whether it is also true that the | At NIT Srinagar, we recognize that the skill gap has always |
| skill gap and lack of preparation | been a significant challenge in campus recruitment. This |
| are major challenges in campus | gap is largely due to the continuous advancements and |
| recruitment; and | rapid changes in technology and industrial practices. As |
| | new developments emerge daily, particularly with the |
| | integration of artificial intelligence and other cutting-edge |
| | technologies, the requirements and expectations of the |
| | industry evolve accordingly. However, lack of preparation |
| | is not concern and our students are always updating the |
| | things accordingly & with course. |



NATIONAL INSTITUTE OF TECHNOLOGY SRINAGAR

(An autonomous Institute of National Importance under the aegis of Ministry of Education, Govt. of India)

हजरतबल, श्रीनगर,जम्मू-कश्मीर, 190006,भारत Hazratbal, Srinagar Jammu and Kashmir, 190006, INDIA

(d) if so, the steps proposed to be taken by the Government to ensure maximum percentage of campus recruitment? At NIT Srinagar, we are aligned with the government's initiatives to enhance campus recruitment rates and are actively implementing various measures to support this goal. The steps proposed by the government and the corresponding actions taken by NIT Srinagar include:

- 1. Curriculum Enhancement:
- Government Initiative: Updating and aligning the curriculum with current industry standards.
- NIT Srinagar Action: We have recently revised our syllabus to include the latest technological advancements and industry trends, ensuring our students are well-equipped with relevant skills. The syllabus will be implemented from admission batch of 2023
- 2. Îndustry Collaboration:
- Government Initiative: Promoting collaborations between educational institutions and industry leaders.
- NIT Srinagar Action: We have established partnerships & MOU with leading institutions & companies to provide our students with internships, workshops, and real-world project opportunities. This exposure helps students gain practical experience and enhances their employability.
- 3. Skill Development Programs:
- Government Initiative: Implementing skill development programs to bridge the skill gap.
- NIT Srinagar Action: We offer various training programs, soft skills workshops, and technical boot camps, employability tests to equip our students with the necessary skills demanded by the industry through 3rd party organizations
- 4. Placement Drives and Career Services:

At NIT Srinagar, placement drives and career services have been a cornerstone of our student support system for more than past two decades. These initiatives have played a pivotal role in helping our students secure placements across various parts of India and even internationally. Our dedicated career services team organizes regular placement drives, bringing a diverse range of companies to our campus. We offer comprehensive support including resume building, interview preparation, career counselling, and soft skills workshops. This holistic approach ensures our students are well-prepared and confident, significantly enhancing their employability.

- 5. Encouraging Entrepreneurship:
- Government Initiative: Supporting students who aspire to start their own businesses.
- NIT Srinagar Action: We have an active The Innovation, Incubation & Entrepreneur development centre that encourages and supports students in their



NATIONAL INSTITUTE OF TECHNOLOGY SRINAGAR

(An autonomous Institute of National Importance under the aegis of Ministry of Education, Govt. of India)

हजरतबल, श्रीनगर,जम्मू-कश्मीर, 190006,भारत Hazratbal, Srinagar Jammu and Kashmir, 190006, INDIA

| entrepreneurial ventures through mentorship programs, incubation centers, and startup funding opportunities. |
|---|
| Outcome: These concerted efforts have shown positive outcomes as shown in first page In 2021, our placement rate was 75% In 2022, it increased to 78% In 2023, we achieved an 83% placement rate. In conclusion, NIT Srinagar is committed to implementing these measures to ensure that our students are well-prepared and highly employable, thereby maximizing campus recruitment percentages. |

With regards,



(An autonomous Institute of National Importance under the aegis of Ministry of Education, Govt. of India)

हजरतबल, श्रीनगर, जम्मू-कश्मीर, 190006, भारत Hazratbal, Srinagar Jammu and Kashmir, 190006, INDIA

Technical Section - III (NITs Desk), Department of Higher Education, Ministry of Education (Shiksha Mantralaya), Government of India, Room No.435, C - Wing, Shastri Bhawan, New Delhi - 110115

Subject: Inputs on LSUSQ 7208: "Step taken by Government to address the issue of Brain Drain" to be answered on 12 August 2024

Sir,

This has reference to email dated Mon, 05 Aug, 2024, received from **NITs Division of MoE** regarding LSUSQ 7208: "Step taken by Government to address the issue of Brain Drain" to be answered on 12 August 2024. In this regard, required information pertaining to NIT Srinagar is as under:

| Information sought | Reply |
|-----------------------------------|--|
| (a) whether the issue of brain | |
| drain is increasing in the | Data not available with the Institute |
| country; | |
| (b) if so, the details thereof; | Not Applicable |
| (c) whether the Government | The Country is developing at a good rate, the employment |
| has taken any steps to get rid | opportunities with better return/remuneration have increased |
| of this issue in the future; | manifold. The Government has prioritized the establishment |
| (d) if so, the details thereof; | of advanced industries as per the global market demand like |
| | FABS for Semiconductor Micro-Chips etc in the Country. |
| | These initiatives are expected to reverse the brain drain by |
| | attracting Indian nationals who have been working in the |
| | foreign countries. |
| (e) whether brain drain leads | The issue of brain drain may lead to shortage of intellectual |
| to shortage of intellectual | caliber in the Country. The Government in addition to |
| caliber in the country; and | measures mentioned above strives to better the quality of |
| (f) if so, the steps taken by the | technical/professional institutions in the Country so that |
| Government to improve this | foreign students are attracted to study in India as envisaged in |
| scenario? | NEP-2020. |

With regards,



NATIONAL INSTITUTE OF TECHNOLOGY SRINAGAR

(An autonomous Institute of National Importance under the aegis of Ministry of Education, Govt. of India)

हजरतबल, श्रीनगर,जम्मू-कश्मीर, 190006,भारत Hazratbal, Srinagar Jammu and Kashmir, 190006, INDIA

Technical Section - III (NITs Desk), Department of Higher Education, Ministry of Education (Shiksha Mantralaya), Government of India, Room No.435, C - Wing, Shastri Bhawan, New Delhi - 110115

Subject: Lok Sabha Unstarred Question No. 3346 for reply on 12/08/2024 regarding "IIM Bangalore" - reg.

Sir,

This has reference to email dated Wed, 07 Aug, 2024, received from **NITs Division of MoE** regarding above cited subject. In this regard, required information pertaining to NIT Srinagar is as under:

| Simagar is as under. | |
|---|--|
| Information sought | Reply |
| (a) whether the Government is aware of the complaint made by IIM, Bangalore faculty regarding the caste-based discrimination prevalent in IIM, Bangalore; (b) if so, the measures taken by | Not Applicable Not Applicable |
| the Government in this regard; | Two Applicable |
| (c) whether the Government has evolved any mechanism to prevent caste-based discrimination in educational institutions? | To prevent caste-based discrimination in NIT Srinagar, following measures are taken: Reservation system is followed in letter and spirit. SC, ST & OBC Cell has been constituted in the Institute for welfare measures of SC, ST & OBC employees and students of the Institute which is mandated to examine and resolve the problems being faced by the SC, ST & OBC category students and staff Anti-Ragging squads are established to prevent ragging which can also address caste-based harassment Internal Complaints Committees (ICCs) handle complaints of sexual harassment, which can sometimes overlap with caste-based discrimination. Interviews for faculty positions are conducted in separate slots in respect of OBC candidates with relaxed norms. Interviews for faculty positions are conducted in presence of SC, ST & OBC observers. |



(An autonomous Institute of National Importance under the aegis of Ministry of Education, Govt. of India)

हजरतबल, श्रीनगर,जम्मू-कश्मीर, 190006,भारत Hazratbal, Srinagar Jammu and Kashmir, 190006, INDIA

Technical Section - III (NITs Desk), Department of Higher Education, Ministry of Education (Shiksha Mantralaya), Government of India, Room No.435, C - Wing, Shastri Bhawan, New Delhi - 110115

Subject: Inputs on Lok Sabha Unstarred Question No. 3227 to be answered on 12.08.2024 regarding "STEM Education".

Sir,

This has reference to email dated Thu, 08 Aug, 2024, received from **NITs Division of MoE** regarding inputs on Lok Sabha Unstarred Question No. 3227 to be answered on 12.08.2024 regarding "STEM Education". In this regard, required information pertaining to NIT Srinagar is as under:

| Information sought | Reply |
|--|--|
| (a) whether the Country's achievements in pilot representation, STEM Education and financial inclusion contributed to its recognition as a global leader in gender equality; | Yes |
| (b) if so, the details thereof; and | The Country has implemented several schemes to promote gender equality in education. These initiatives focus on various aspects such as increasing female enrollment, providing scholarships, and creating a conducive learning environment for girls. Some of the key schemes are detailed hereunder: Beti Bachao, Beti Padhao (BBBP): This program aims to improve the child sex ratio, prevent gender-biased sex selective elimination, and ensure survival, protection, and education of the girl child. Kasturba Gandhi Balika Vidyalayas (KGBVs): These residential schools provide education to girls from disadvantaged sections of society. Sukanya Samriddhi Yojana (SSY): This scheme encourages savings for the education and marriage of girl children. Rashtriya Madhyamik Shiksha Abhiyan (RMSA): This scheme aims to improve the quality of secondary education, with a focus on girls' education. Sarva Shiksha Abhiyan (SSA): This universalization of elementary education program has a strong focus on girls' education. Mahila Samakhya: This program empowers women through education and skill development. |



(An autonomous Institute of National Importance under the aegis of Ministry of Education, Govt. of India)

हजरतबल, श्रीनगर, जम्मू-कश्मीर, 190006,भारत Hazratbal, Srinagar Jammu and Kashmir, 190006, INDIA

and promotes the interests of women.

| | 7. National Crèche Scheme: This scheme provides childcare facilities for working mothers, enabling them to continue their education or employment. |
|--|--|
| (c) the details of specific initiatives and programs that have been instrumental in driving India's positive trajectory specially in Jharkhand in promoting women's empowerment? | The details of specific initiatives and programs for promoting women empowerment in addition to above are hereunder: Pradhan Mantri Jan Dhan Yojana (PMJDY): Promotes financial inclusion among women by providing access to bank accounts. Stand Up India Scheme: Provides loans to women entrepreneurs. Maternity Benefit Act: Provides maternity leave and benefits to working women. National Rural Health Mission (NRHM): Focuses on improving maternal and child health, with a special emphasis on women. The Protection of Women from Domestic Violence Act, 2005: Provides protection to women from domestic violence. The Sexual Harassment of Women at Workplace Act, 2013: Addresses sexual harassment at workplaces. Reservation of seats for women in Panchayati Raj institutions. National Mission for Empowerment of Women (NMEW): Provides a framework for women's development. |
| | benefits to working women. National Rural Health Mission (NRHM): Focuses on improving maternal and child health, with a special emphasis on women. The Protection of Women from Domestic Violence Act, 2005: Provides protection to women from domestic violence. The Sexual Harassment of Women at Workplace Act, 2013: Addresses sexual harassment at workplaces. Reservation of seats for women in Panchayati Raj institutions. National Mission for Empowerment of Women (NMEW): Provides a framework for women's |

With regards,



(An autonomous Institute of National Importance under the aegis of Ministry of Education, Govt. of India)

हजरतबल, श्रीनगर, जम्मू-कश्मीर, 190006, भारत Hazratbal, Srinagar Jammu and Kashmir, 190006, INDIA

Technical Section - III (NITs Desk), Department of Higher Education, Ministry of Education (Shiksha Mantralaya), Government of India, Room No.435, C - Wing, Shastri Bhawan, New Delhi - 110115

Subject: Inputs on RSUSQ2350 for 12.08.2024: reg

Sir,

This has reference to email dated Thu, 08 Aug, 2024, received from **NITs Division of MoE** regarding inputs on RSUSQ2350 for 12.08.2024. In this regard, required information pertaining to NIT Srinagar is as under:

| Information sought | Reply |
|---|---|
| (a) whether Government has taken any steps to reduce the dropout rates of minority students in educational institutions, if so, details thereof; | Yes |
| (b) if not, reasons therefor; | Special Scholarships have been started for minority students like Post-Matric Scholarships Schemes, Meritcum-Means Scholarship for Professional and Technical Courses and Prime Minister Special Scholarship Scheme (PMSSS) |
| (c) whether Government has considered increasing the amount of Scholarships provided for minority students, as the present amount is very less, if so, details thereof; and | Data not available with the Institute |
| (d) if not, reasons therefor and the details of scholarship schemes for minority students? | Data not available with the Institute |

With regards,



NATIONAL INSTITUTE OF TECHNOLOGY SRINAGAR

(An autonomous Institute of National Importance under the aegis of Ministry of Education, Govt. of India)

हजरतबल, श्रीनगर,जम्मू-कश्मीर, 190006,भारत Hazratbal, Srinagar Jammu and Kashmir, 190006, INDIA

Technical Section - III (NITs Desk), Department of Higher Education, Ministry of Education (Shiksha Mantralaya), Government of India, Room No. 435, C - Wing, Shastri Bhawan, New Delhi - 110115

Subject: Rajya Sabha Provisionally Admitted Question Dy. No. U1426 for answer on 09.08.2024 on Use of Artificial Intelligence (AI) in various sectors in India

Sir,

This has reference to an email dated Thu, Aug 1, 2024, received from **NITs Division of MoE** regarding the above-cited subject. In this regard, the required information pertaining to NIT Srinagar is as under:

| S. No. | Information Sought | Reply |
|--------|--|---|
| 1. | Whether the Government has evaluated the positive and negative impact on the extensive use of Artificial Intelligence (AI) in various sectors in India | Yes, the Indian government is cognizant of the potential impacts of AI. Various government bodies, think tanks, and academic institutions have conducted studies and assessments to understand these implications. |
| 2. | if so, the details thereof; | Positive Impacts: Increased efficiency, improved decision-making, economic growth, job creation, healthcare advancements, agricultural productivity, and national security enhancements are some of the anticipated benefits. Negative Impacts: Job displacement, privacy concerns, ethical dilemmas, potential biases in AI systems, and the risk of misuse for malicious purposes are among the identified challenges. |
| 3. | Action contemplated to mitigate the negative impact and to prevent its misuse by a controlled mechanism | India's AI Strategy: The government has outlined a National AI Strategy, which aims to position India as a global leader in AI. This strategy includes initiatives to address ethical concerns, data privacy, and safety. Regulatory Framework: The government is developing a comprehensive regulatory framework for AI, focusing on areas like data protection, liability, and accountability. Skill Development: Investments are being made in AI education and skill development to prepare the workforce for the AI era. Ethical Guidelines: The government is promoting ethical guidelines for AI development and deployment to ensure responsible AI practices. International Collaboration: India is actively participating in global discussions on AI governance and safety to shape international norms. |



NATIONAL INSTITUTE OF TECHNOLOGY SRINAGAR

(An autonomous Institute of National Importance under the aegis of Ministry of Education, Govt. of India)

हजरतबल, श्रीनगर,जम्मू-कश्मीर, 190006,भारत Hazratbal, Srinagar Jammu and Kashmir, 190006, INDIA

| Key Government Initiatives |
|--|
| National Program on AI: Launched to support research and development in AI. AI for All: Initiative to make AI accessible to everyone. Data Empowerment and Protection Architecture (DEPA): Focuses on data privacy and security. |

With regards,



NATIONAL INSTITUTE OF TECHNOLOGY SRINAGAR

(An autonomous Institute of National Importance under the aegis of Ministry of Education, Govt. of India)

हजरतबल, श्रीनगर,जम्मू-कश्मीर, 190006,भारत Hazratbal, Srinagar Jammu and Kashmir, 190006, INDIA

Technical Section - III (NITs Desk), Department of Higher Education, Ministry of Education (Shiksha Mantralaya), Government of India, Room No. 435, C - Wing, Shastri Bhawan, New Delhi - 110115

Subject: Rajya Sabha Admitted Question Dy. No. U3035 for answer on 09.08.2024 on AI Sir,

This has reference to an email dated Wed, Jul 31, 2024, received from **NITs Division of MoE** regarding the above-cited subject. In this regard, the required information pertaining to NIT Srinagar is as under:

| S.No. | Information Sought | Reply |
|-------|---|--|
| | The data on adoption rate of Artificial Intelligence (AI) technologies in various sectors, Year wise | Not Applicable |
| | The initiatives taken by the Ministry to promote AI adoption across industries, provide details thereof | The Indian government, primarily through the Ministry of Electronics and Information Technology (MeitY), Ministry of Education (MoE) and NITI Aayog, has been actively promoting AI adoption across various industries. Some key initiatives include: • AI for India: This flagship program aims to position India as a global leader in AI by fostering innovation, developing |
| | | talent, and creating an ethical AI ecosystem. AI for Industry: The NSAI outlines specific strategies for AI adoption in sectors like agriculture, healthcare, education, and more. Digital India Program: While broader in scope, it provides the digital infrastructure necessary for AI adoption. |
| | | Start-up India Initiative: Fostering an ecosystem for AI startups through various incentives and support programs. AI for All: This initiative focuses on creating awareness and building capacity in AI among various stakeholders. |
| | The budget allocated and spent on AI research and development in the current fiscal year | Not Available |
| | The challenges faced in AI adoption and the measures taken to overcome them? | The adoption of AI, while promising, is fraught with challenges. The most common ones and the strategies to overcome them are: |
| | | Challenges Data Quality and Availability: AI models are as good as the data they are trained on. Insufficient, biased, or low-quality data can lead to inaccurate results. Lack of AI Talent: A shortage of skilled professionals hinders AI development and implementation. |



NATIONAL INSTITUTE OF TECHNOLOGY SRINAGAR

(An autonomous Institute of National Importance under the aegis of Ministry of Education, Govt. of India)

हजरतबल, श्रीनगर,जम्मू-कश्मीर, 190006,भारत Hazratbal, Srinagar Jammu and Kashmir, 190006, INDIA

| • | Ethical Concerns: Issues like bias, privacy, and job displacement |
|---|---|
| | due to AI are significant concerns. |

- Integration Challenges: Integrating AI with existing systems can be complex and time-consuming.
- Resistance to Change: Organizational culture and resistance to new technologies can hinder AI adoption.

Overcoming Challenges

- Data Management and Quality: Investing in data cleaning, labelling, and management tools. Implement data governance policies.
- Talent Development: Focusing on AI education and training programs, partnerships with academic institutions, and talent acquisition strategies.
- Ethical Guidelines: Create ethical frameworks, conduct regular audits, and prioritize transparency.
- Cloud Computing and AI-as-a-Service: Leverage cloud-based platforms to reduce infrastructure costs and complexity.
- Phased Implementation: Begining with small-scale projects and gradually expand AI adoption.
- Change Management: Communicate the benefits of AI, provide training, and involve employees in the process.

Government Initiatives

Governments worldwide are playing a crucial role in addressing these challenges:

- Investing in AI Research: Funding research and development to advance AI capabilities.
- Talent Development: Supporting AI education and training programs.
- Creating AI-Friendly Regulatory Environment: Establishing clear guidelines for data privacy, security, and AI ethics.
- Infrastructure Development: Investing in high-performance computing and data centers.
- Public-Private Partnerships: Fostering collaboration between government, academia, and industry.

With regards,



NATIONAL INSTITUTE OF TECHNOLOGY SRINAGAR

(An autonomous Institute of National Importance under the aegis of Ministry of Education, Govt. of India)

हजरतबल, श्रीनगर,जम्मू-कश्मीर, 190006,भारत Hazratbal, Srinagar Jammu and Kashmir, 190006, INDIA

Technical Section - III (NITs Desk), Department of Higher Education, Ministry of Education (Shiksha Mantralaya), Government of India, Room No. 435, C - Wing, Shastri Bhawan, New Delhi - 110115

Subject: Rajya Sabha Question. 1789 for 07.08.2024 regarding "Libraries in Central Educational

Institutions and Schools

Sir,

This has reference to an email dated Fri, Aug 2, 2024, received from **NITs Division of MoE** regarding the above-cited subject. In this regard, the required information pertaining to NIT Srinagar is as under:

| S. No. | Information Sought | Reply |
|--------|--|---|
| 1. | Number of libraries functioning in | One Central Library and Information Resources Centre (LIRC) is currently functioning at NIT Srinagar. |
| 2. | Number of Navodaya and Kendriya Vidyalayas without functioning school libraries | Not Applicable |
| 3. | Number of Navodaya and Kendriya Vidyalayas and Central educational institutions without permanent libraries | Not Applicable |
| 4. | Number of vacancies of librarian and library professional in Navodaya and Kendriya Vidyalayas and other Central Educational institutions | Recruitment) |

With regards,



NATIONAL INSTITUTE OF TECHNOLOGY SRINAGAR

(An autonomous Institute of National Importance under the aegis of Ministry of Education, Govt. of India)

हजरतबल, श्रीनगर,जम्मू-कश्मीर, 190006,भारत Hazratbal, Srinagar Jammu and Kashmir, 190006, INDIA

Technical Section - III (NITs Desk), Department of Higher Education, Ministry of Education (Shiksha Mantralaya), Government of India, Room No.435, C - Wing, Shastri Bhawan, New Delhi - 110115

Subject: Inputs for Admitted Rajya Sabha Unstarred Question No. 1790 (attached) to be answered on 07.08.2024 regarding "Impact of Artificial Intelligence on Higher Education" Sir,

This has reference to email dated Mon, 05 Aug, 2024, received from **NITs Division of MoE** regarding above cited subject. In this regard, required information pertaining to NIT Srinagar is as under:

| Information sought | Reply |
|----------------------------------|--|
| (a) whether Government has | While there isn't a specific, direct Government intervention |
| made attempts to address the | targeting AI-based tools like ChatGPT in Higher Education |
| concerns of increasing | yet, the Government's approach to AI and education is |
| involvement of AI-based | evolving. Key Government Initiatives are hereunder: |
| softwares like ChatGPT in | 1. National Education Policy (NEP) 2020: This policy |
| Higher Education | emphasizes the integration of technology, including AI, |
| | into the education system. The goal is to equip students |
| (b) if so, the details thereof; | with the skills needed for the digital age. |
| and, if not, the reasons thereof | 2. National Digital Education Architecture (NDEA): |
| and | This initiative aims to provide digital infrastructure and |
| | digital content to all educational institutions. While |
| | primarily focused on infrastructure, it indirectly supports |
| | the integration of AI tools in education. |
| | 3. National Strategy for Artificial Intelligence (NSAI): |
| | While focused on broader AI development, the NSAI |
| | recognizes education as a key area for AI application. It |
| | envisions AI as a tool for personalized learning, |
| | intelligent tutoring systems, and more. |
| | 4. Digital India: This larger government initiative |
| | promotes digital literacy and access to technology. It |
| | creates a conducive environment for AI integration in |
| | various sectors, including education. |
| (c) whether there is a need for | The rapid advancement and increasing adoption of AI tools |
| a policy framework to | like ChatGPT have introduced both immense potential and |
| regulate use of Artificial | significant challenges in education. A robust policy |
| Intelligence in Education | framework is needed to harness the benefits of AI while |
| sector? | mitigating its risks. |



NATIONAL INSTITUTE OF TECHNOLOGY SRINAGAR

(An autonomous Institute of National Importance under the aegis of Ministry of Education, Govt. of India)

हजरतबल, श्रीनगर,जम्मू-कश्मीर, 190006,भारत Hazratbal, Srinagar Jammu and Kashmir, 190006, INDIA

Technical Section - III (NITs Desk), Department of Higher Education, Ministry of Education (Shiksha Mantralaya), Government of India, Room No. 435, C - Wing, Shastri Bhawan, New Delhi - 110115

Subject: Lok Sabha Starred Question Dy. No. 4133 to be answered on 05.08.2024 regarding "Promotion of Higher Education among Women in Rural Areas".

Sir,

This has reference to an email dated Thu, Jul 25, 2024, received from **NITs Division of MoE** regarding the above-cited subject. In this regard, the required information pertaining to NIT Srinagar is as under:

| 15 45 | is as under: | | |
|-------------|--|--|--|
| S.No. | Information Sought | Reply | |
| S.No. 1. | Information Sought The measures taken / being taken by the Government to promote higher education among women in rural areas | Reply The Indian government has implemented several initiatives to encourage higher education among women in rural areas. These efforts aim to empower women, reduce gender disparities, and contribute to overall rural development. Here are some key measures: Scholarships and Financial Assistance | |
| | | Post-Matric Scholarships: These scholarships cover tuition fees, hostel charges, and other expenses for girls from SC, ST, and minority communities. | |
| | | Merit-cum-Means Scholarships: Provided to meritorious students from economically weaker sections, including rural areas. National Scholarship Portal: A centralized platform to provide information about various scholarships. | |
| | | Kasturba Gandhi Balika Vidyalayas (KGBVs): These residential schools provide free education to girls from class VI to XII, with a focus on rural areas. Mahila Vikas Nigams: State-level corporations that promote women's empowerment through various schemes, including education and skill development. Establishment of Women's Colleges: Increasing the number of women's colleges in rural areas to provide accessible higher education. | |
| | | Awareness and Capacity Building Beti Bachao, Beti Padhao: A flagship program to improve the child sex ratio and promote girls' education. Women's Development Corporations: These organizations work at the grassroots level to create awareness about the importance of education and provide support to women. | |



NATIONAL INSTITUTE OF TECHNOLOGY SRINAGAR

(An autonomous Institute of National Importance under the aegis of Ministry of Education, Govt. of India)

हजरतबल, श्रीनगर,जम्मू-कश्मीर, 190006,भारत Hazratbal, Srinagar Jammu and Kashmir, 190006, INDIA

| | | • Skill Development Programs: Integrating vocational training with higher education to enhance employability. |
|----|---|---|
| 2. | The details of dropout rate i.e. non-enrolment in higher education after school education among women in rural areas, State-wise | Not Available |
| 3. | Whether the Government proposes to set up new institutions and universities to provide higher education to the women of rural India | Not Applicable |
| 4. | if so, the details thereof | Not Applicable |
| 5. | The measures taken or proposed to be taken by the Government to educate women in the educationally backward areas of Kairana Parliamentary Constituency in Uttar Pradesh? | Not Applicable |

With regards,

NATIONAL INSTITUTE OF TECHNOLOGY SRINAGAR

(An autonomous Institute of National Importance under the aegis of Ministry of Education, Govt. of India)

हजरतबल, श्रीनगर,जम्मू-कश्मीर, 190006,भारत Hazratbal, Srinagar Jammu and Kashmir, 190006, INDIA

Technical Section - III (NITs Desk), Department of Higher Education, Ministry of Education (Shiksha Mantralaya), Government of India, Room No.435, C - Wing, Shastri Bhawan, New Delhi - 110115

Subject: Lok Sabha Unstarred Question No.2089 to be answered on 05.08.2024 regarding Robust Ecosystem for Scientific Inquiry and Technological Advancement.

Sir,

This has reference to email dated Tue, 30 Jul, 2024, received from **NITs Division of MoE** regarding above cited subject. In this regard, required information pertaining to NIT Srinagar is as under:

| Simagai is as under. | D. I |
|-------------------------------------|---|
| Information sought | Reply |
| (a) whether the Government is | Yes |
| committed to nurturing a | |
| robust ecosystem for scientific | |
| inquiry and technological | |
| advancement in the country; | |
| (b) if so, the details thereof; and | Initiatives taken for Students, Faculty and Institutional Development for nurturing a robust ecosystem for scientific inquiry and technological advancement are hereunder: Research infrastructure, including laboratories, equipment, and facilities are being made accessible to students to support scientific research. Exposure visits to labs, industries and other premier academic and research institutions are encouraged to nurture scientific inquiry, research and technological development. Support from agencies like DRDO, DST, STIC, CSIR, ISRO, SERB etc in terms of grants, fellowships, infrastructure development & collaborations has significantly contributed to research and development landscape. Institute is actively engaging in international collaborations on R&D project to enhance scientific knowledge and research activities Institute is actively organizing Hackathons and Ideathons to maximize student development in term of problem-solving skills, creativity and innovation, teamwork and collaboration, technical skills, communication and presentation skills and entrepreneurial mindset Cumulative Professional Development Allowance (CPDA) is |
| | provided to the faculty of the Institute for their overall |
| | professional development and research purposes |
| (c) if not, the reasons therefor? | - |



NATIONAL INSTITUTE OF TECHNOLOGY SRINAGAR

(An autonomous Institute of National Importance under the aegis of Ministry of Education, Govt. of India)

हजरतबल, श्रीनगर,जम्मू-कश्मीर, 190006,भारत Hazratbal, Srinagar Jammu and Kashmir, 190006, INDIA

Technical Section - III (NITs Desk), Department of Higher Education, Ministry of Education (Shiksha Mantralaya), Government of India, Room No. 435, C - Wing, Shastri Bhawan, New Delhi - 110115

Subject: Rajya sabha Provisionally Admitted Unstarred Question Dy. No. 1708 to be answered on 02.08.2024 on "Artificial Intelligence"- regarding

Sir,

This has reference to an email dated Wednesday, July 24, 2024, received from **NITs Division of MoE** regarding the above-cited subject. In this regard, the required information pertaining to NIT Srinagar is as under:

| S.No. | Information Sought | Reply |
|-------|---|--|
| 1. | Whether the Government is aware that the future workforce is equipped with the knowledge in the area of Artificial Intelligence that is imperative for the growth of the country? | Yes, the government is aware of the need to equip the future workforce with AI knowledge for the country's growth. The goal of programs like Intel and CBSE's AI for All initiative and MeitY and NASSCOM's Future Skills PRIME program is to include AI education into professional training and educational settings. Faculty development and AI skill upgrading are offered by AICTE's ATAL Academies and the Skill India Mission. Advanced AI research and teaching are the main foci of centres of excellence at universities like IITs and IISc. Practical AI courses and certifications are made available through partnerships with major players in the sector, such as Google and IBM. Free online AI courses are offered by platforms like Swayam give India access to world-class knowledge. |
| 2. | The details of the funds allocated, released and utilized under various schemes for promoting Artificial Intelligence during the last three years, year-wise, State/UT-wise? | Not applicable |
| 3. | The steps taken by the Government to impart the knowledge of Artificial Intelligence to the youth of the country? | Artificial Intelligence, Machine Learning, and Deep Learning are among the specialist courses that the Department of Computer Science and Engineering (CSE) at NIT Srinagar has added to the B.Tech, M.Tech, and Ph.D. curricula to improve AI education. In addition to offering academic training, the department gives students practical experience in hands-on labs on AI. These lab classes also foster creativity and research. Through mentoring, the department's staff and experts encourage students to engage on projects that advance their practical AI knowledge and skills. |



NATIONAL INSTITUTE OF TECHNOLOGY SRINAGAR

(An autonomous Institute of National Importance under the aegis of Ministry of Education, Govt. of India)

हजरतबल, श्रीनगर,जम्मू-कश्मीर, 190006,भारत Hazratbal, Srinagar Jammu and Kashmir, 190006, INDIA

Technical Section - III (NITs Desk), Department of Higher Education, Ministry of Education (Shiksha Mantralaya), Government of India, Room No. 435, C - Wing, Shastri Bhawan, New Delhi - 110115

Subject: Rajya Sabha Admitted Question Dy. No. s2644 for answer on 02.08.2024 on Government Plans

for AI adoption and Development in Our Country

Sir,

This has reference to an email dated Thu, Jul 25, 2024, received from **NITs Division of MoE** regarding the above-cited subject. In this regard, the required information pertaining to NIT Srinagar is as under:

| S.No. | Information Sought | Reply |
|-------|---|--|
| 1. | Whether the government is considering encouraging public-private participation through transparent schemes to encourage AI adoption in our country, and if so, the details thereof; | Yes, the government is promoting public-private participation in AI through transparent schemes. Important programs include funding for collaborative AI projects, Public-Private Partnerships (PPPs) under the National AI Mission, and the National AI Portal for collaboration. Grants and financial incentives help startups and commercial businesses that work with governmental entities. Furthermore, cooperative research projects such as the AI Research Park at IISc Bangalore serve as excellent examples of these collaborations. |
| 2. | Whether the government is considering strengthening AI research through the establishment of dedicated AI innovation centers, academic institutions, and startup ecosystems, and if so, the details thereof | Not Applicable |
| 3. | Whether the government is considering tax incentives for firms investing heavily in AI research and development, and if so, the details thereof | Not Applicable |
| 4. | The measures taken by the government to strengthen AI infrastructure, such as high-end hardware and software? | CRFC, NIT Srinagar has received approval to install high-performance computing (HPC) systems. The goal of this approval, which was given by the NIT Srinagar Board of Governors (BoG), is to improve the AI infrastructure inside the department. Advanced computational capacity required for intricate AI research and data processing will be made available by the HPC systems. The procurement and upkeep of these advanced equipment are guaranteed by the significant resources the government has provided to assist this project. This improvement would greatly expand the Institute's capacity for AI and machine learning research, enabling innovative initiatives and promoting academic excellence especially in the Department of CSE. |



NATIONAL INSTITUTE OF TECHNOLOGY SRINAGAR

(An autonomous Institute of National Importance under the aegis of Ministry of Education, Govt. of India)

हजरतबल, श्रीनगर,जम्मू-कश्मीर, 190006,भारत Hazratbal, Srinagar Jammu and Kashmir, 190006, INDIA

Technical Section - III (NITs Desk), Department of Higher Education, Ministry of Education (Shiksha Mantralaya), Government of India, Room No. 435, C - Wing, Shastri Bhawan, New Delhi - 110115

Subject: Rajya sabha Provisionally Admitted Question No. 981 on 31.07.2024 to be answered on 31.07.2024 regarding "Linking Educational Institutions with Industry and

Research Institutions"

Sir,

This has reference to an email dated Wednesday, July 24, 2024, received from **NITs Division of MoE** regarding the above-cited subject. In this regard, the required information pertaining to NIT Srinagar is as under:

| S.No. | Information Sought | Reply |
|-------|---------------------------|--|
| 1. | whether the Institute | NIT Srinagar has been actively involved in industry and |
| | has taken any steps to | research activities for many years. The following projects have |
| | link educational | been undertaken with local and national Industries: |
| | institutions with | i) Under the MoMSME design Expertise scheme, the |
| | industry and research | institute has been selected as an implementing agency (IA) |
| | institutions; | in 2021, actively involved in resolving industry design |
| | (b) if so, the details | problems. Local manufacturing industries such as Jupiton |
| | thereof and outline the | Geyser Manufacturing Pvt Ltd, M/S K K Environment |
| | steps taken by the | Solutions, and many industries located in the Industrial |
| | Institute in this regard; | estates of Lassipora, Bagh-a-Ali Mardhan Khan, and |
| | and | Khanmou have been working in collaboration with NIT |
| | (c) if not, the reasons | students and faculty. |
| | therefor? | ii) Under Technology Information Forecasting Assessment |
| | | (TIFA) DST, NIT Srinagar has undertaken projects with |
| | | Industries such as Paper Machi, Cricket bat |
| | | Manufacturing, and Wicker Willow to identify the technological gaps and recommend solutions. Two studies |
| | | in Industrial clusters of cricket bat and Willow Wicker |
| | | have been completed, and many more will be undertaken |
| | | shortly. The projects are sponsored by TIFAC and DST, |
| | | and Dr Saad Parvez, Associate Professor of the |
| | | Mechanical Engineering department, is the principal |
| | | investigator of the scheme, |
| | | iii) Under the MSME Incubation Scheme, NIT Srinagar is |
| | | also helping local manufacturers and service sectors in |
| | | idea incubation relating to their interests. Three projects |
| | | relating to Agriculture and tourism Industry have been |
| | | successfully undertaken with financial and technical |
| | | support from the Institute. The institute has developed |
| | | unique machines such as a saffron processing machine, |
| | | seed sown machine, walnut washing machine, and |
| | | dehulling machine, which will be commercialized soon. |



NATIONAL INSTITUTE OF TECHNOLOGY SRINAGAR

(An autonomous Institute of National Importance under the aegis of Ministry of Education, Govt. of India)

हजरतबल, श्रीनगर,जम्मू-कश्मीर, 190006,भारत Hazratbal, Srinagar Jammu and Kashmir, 190006, INDIA

| Dr. Saad Parvez is the chairman of these MSME projects |
|--|
| and has conceptualized the ideas. |
| iv) NIT Srinagar has been actively involved in many research |
| projects on local industries, including the handloom |
| industry, to design and develop looms to revive the carpet |
| industry. JKSTI&C has sponsored the projects. |
| v) Research for Maruti Udyog Limited, Gurgaon, was |
| completed by Dr Saad Parvez as his Research work. The |
| project title was Building Taxonomy for Establishing |
| Strategic Partnership with Original Equipment |
| Manufacturers in an automobile manufacturing firm. The |
| research was conducted to help Maruti Udyog obtain |
| better performance from their OEMs to enhance the |
| productivity and quality of manufactured cars. |
| vi) NIT Srinagar has also established the Greenovator |
| Incubation Foundation (section-8 company) as an |
| Incubation center where industrial and business ideas are |
| incubated. This incubator has been established under the |
| NIDHI DST Scheme. Dr Saad Parvez is the principal |
| investigator for the project. Startups relating to Tourism, |
| Drone technology, Sustainable energy, etc, are currently |
| being incubated. |
| vii) Apart from the points mentioned above, Dr Saad Parvez, |
| PhD in Industrial Engineering, has undertaken many |
| industrial projects for B.Tech and M.Tech students for |
| enhancing Productivity, Cost reduction, Effective and |
| efficient utilization of resources, and design of men- |
| machine systems. Currently, research on Industry 4.0 is |
| also being carried out under his guidance to prepare the |
| MSMEs of J&K to adopt the I4.0 technologies. |
| individual to adopt the 1 no technologies. |
| |

With regards,

NITs Division Please provide dropout information among GEN, SC, ST, OBC, and EWS Students in NITs and IIEST Shibpur due to Caste Discrimination" No. of students due to Caste Discrimination Name of the S.No. Years Institute General SC ST OBC **EWS** Total Agartala **Total** Name of the No. of students dropped out due to Caste Discrimination S.No. Years Institute General STOBC **EWS** Total Allahabad **Total** No. of students dropped out due to Caste Discrimination Name of the S.No. Years Institute OBC General SC ST **EWS Total Bhopal Total** No. of students dropped out due to Caste Discrimination Name of the S.No. Years **Institute** General OBC **EWS** SC STTotal Calicut **Total** Name of the No. of students dropped out due to Caste Discrimination S.No. Years **Institute** General OBC **EWS** Total SC STDurgapur

Total

NITs Division

Please provide dropout information among GEN, SC, ST, OBC, and EWS Students in NITs and IIEST Shibpur due to Caste Discrimination"

| S.No. | Name of the | Years | | | dropped out | 1 | Discrimination | | | | | |
|--------|--------------------------|-------|--|----------------|-------------|--------------|----------------|---------|--|--|--|--|
| J.11U. | Institute | lears | General | SC | ST | OBC | EWS | Total | | | | |
| | | 2019 | 0 | 0 | 0 | 0 | 0 | 0 | | | | |
| | | 2020 | 0 | 0 | 0 | 0 | 0 | 0 | | | | |
| 6 | Hamirpur - | 2021 | 0 | 0 | 0 | 0 | 0 | 0 | | | | |
| O | | 2022 | 0 | 0 | 0 | 0 | 0 | 0 | | | | |
| | | 2023 | 0 | 0 | 0 | 0 | 0 | 0 | | | | |
| | | 2024 | 0 | 0 | 0 | 0 | 0 | 0 | | | | |
| | Total | | 0 | 0 | 0 | 0 | 0 | 0 | | | | |
| | Name of the | | No. of students dropped outdue to Caste Discrimination | | | | | | | | | |
| S.No. | Institute | Years | General | SC | ST | OBC | EWS | Total | | | | |
| | | 2019 | 0 | 0 | 0 | 0 | 0 | 0 | | | | |
| | | 2020 | 0 | 0 | 0 | 0 | 0 | 0 | | | | |
| _ | | 2021 | 0 | 0 | 0 | 0 | 0 | 0 | | | | |
| 7 | Jaipur - | 2022 | 0 | 0 | 0 | 0 | 0 | 0 | | | | |
| | | 2023 | 0 | 0 | 0 | 0 | 0 | 0 | | | | |
| | | 2024 | 0 | 0 | 0 | 0 | 0 | 0 | | | | |
| | Total | | 0 | 0 | 0 | 0 | 0 | 0 | | | | |
| | | | | | 1 | 1 | Discolaria di | | | | | |
| S.No. | Name of the Institute | Years | | | | 1 | Discriminati | | | | | |
| | mstitute | 2010 | General 0 | SC | ST | 0 BC | EWS 0 | Total 0 | | | | |
| | - | 2019 | 0 | 0 | 0 | 0 | 0 | 0 | | | | |
| | - | 2020 | 0 | 0 | 0 | 0 | 0 | 0 | | | | |
| 8 | Jalandhar | 2021 | 0 | 0 | 0 | 0 | 0 | 0 | | | | |
| | | 2022 | 0 | 0 | 0 | 0 | 0 | 0 | | | | |
| | - | 2024 | 0 | 0 | 0 | 0 | 0 | 0 | | | | |
| | Total | 2024 | 0 | 0 | 0 | 0 | 0 | 0 | | | | |
| | 10141 | | | | | | | | | | | |
| S.No. | Name of the | Years | No | o. of students | dropped out | due to Caste | Discriminati | on | | | | |
| o.ivo. | Institute | ieais | General | SC | ST | OBC | EWS | Total | | | | |
| | | 2019 | 0 | 0 | 0 | 0 | 0 | 0 | | | | |
| | | 2020 | 0 | 0 | 0 | 0 | 0 | 0 | | | | |
| 9 | Jamshedpur - | 2021 | 0 | 0 | 0 | 0 | 0 | 0 | | | | |
| | Jamisneupur | 2022 | 0 | 0 | 0 | 0 | 0 | 0 | | | | |
| | | 2023 | 0 | 0 | 0 | 0 | 0 | 0 | | | | |
| | | 2024 | 0 | 0 | 0 | 0 | 0 | 0 | | | | |
| | Total | | 0 | 0 | 0 | 0 | 0 | 0 | | | | |
| | Name of the | | NI | o of students | dropped out | due to Caste | Discriminati | on | | | | |
| S.No. | Institute | Years | General | SC Students | ST | OBC | EWS | Total | | | | |
| | | 2019 | 0 | 0 | 0 | 0 | 0 | 0 | | | | |
| | | 2020 | 0 | 0 | 0 | 0 | 0 | 0 | | | | |
| | | 2021 | 0 | 0 | 0 | 0 | 0 | 0 | | | | |
| 10 | Kurukshetra | 2022 | 0 | 0 | 0 | 0 | 0 | 0 | | | | |
| | | 2023 | 0 | 0 | 0 | 0 | 0 | 0 | | | | |
| | l l | | | | | 1 | 1 ~ | | | | | |

| Please provide dropout information among GEN, SC, ST, OBC, and EWS Students in NITs and IIEST Shibpur due to Caste Discrimination** Total | | | |] | NITs Divisi | ion | | | | | |
|--|--------|---------------|-------------|-------------|--|-------------|--------------|-------------------|----------|--|--|
| Name of the Institute | Pleas | e provide dro | pout inforn | nation amo | ng GEN, SC | C, ST, OBC, | and EWS | Students in | NITs and | | |
| Name of the Institute | | _ | IIES | T Shibpur o | due to Cast | te Discrimi | ination" | | | | |
| No. Institute Vears General SC ST OBC EWS Total | | Total | | 0 | 0 | 0 | 0 | 0 | 0 | | |
| No. Institute Vears General SC ST OBC EWS Total | | | T | 1 | | | | | | | |
| Institute | S.No. | | Years | | | | | te Discrimination | | | |
| Nagpur | | Institute | | General | | | OBC | | Total | | |
| 11 | | | | | | _ | | | 0 | | |
| 11 | | | | | | | | | _ | | |
| No. | 11 | Nagpur | | | | | 0 | | | | |
| No. of students dropped out due to Caste Discrimination | | | | | | | | | | | |
| Name of the Institute | | | | | | | | | | | |
| No. Name of the Institute S.No. Name of the Institute Years | | | 2024 | - | | | | | | | |
| S.No. Institute | | Total | | 0 | 0 | 0 | 0 | 0 | 0 | | |
| S.No. Institute | | Name of the | | No | o. of students | dropped out | due to Caste | Discriminati | on | | |
| Patna | S.No. | | Years | - | | | 1 | 1 | | | |
| Patna | | | 2019 | + | | - | | | | | |
| 12 | | | | | | | | | 0 | | |
| S.No. Name of the Institute Years No. of students dropped out due to Caste Discrimination | 12 | Patna | | | | | | | - | | |
| S.No. Name of the Institute Years Society Soci | | | 2022 | 0 | 0 | 0 | 0 | 0 | 0 | | |
| Name of the Institute | | | | 0 | 0 | 0 | 0 | 0 | 0 | | |
| Institute Since | | Total | | 0 | 0 | 0 | 0 | 0 | 0 | | |
| Institute Since | | | | | | | | | | | |
| 13 Raipur 2019 0 0 0 0 0 0 0 0 0 | S No | Name of the | Voore | No | No. of students dropped out due to Caste Discriminat | | | | | | |
| Raipur | 3.110. | Institute | icais | General | SC | ST | OBC | EWS | Total | | |
| Raipur 2021 | | | 2019 | 0 | 0 | 0 | 0 | 0 | 0 | | |
| 13 Raipur 2022 0 0 0 0 0 0 0 0 | | | 2020 | 0 | 0 | 0 | 0 | 0 | 0 | | |
| 14 | 12 | Painur | 2021 | 0 | 0 | 0 | 0 | 0 | 0 | | |
| Name of the Institute Years No. of students dropped out due to Caste Discrimination | | Raipui | 2022 | 0 | 0 | 0 | 0 | 0 | 0 | | |
| No. of students dropped out due to Caste Discrimination | | | 2023 | 0 | 0 | 0 | 0 | 0 | 0 | | |
| Name of the Institute | | | 2024 | 0 | 0 | 0 | 0 | 0 | 0 | | |
| S.No. Institute Years General SC ST OBC EWS Total | | Total | | 0 | 0 | 0 | 0 | 0 | 0 | | |
| S.No. Institute Years General SC ST OBC EWS Total | | 27 | | NI. | of students | duannad aut | dua ta Casta | Disariminati | on | | |
| 14 Rourkela 2019 0 0 0 0 0 0 0 0 0 | S.No. | | Years | | | | | 1 | | | |
| 14 | | | 2010 | - | | | | | | | |
| Rourkela Rourkela 2021 0 | | | | | | | | | - | | |
| 14 Rourkela 2022 0 0 0 0 0 0 0 0 | | | | | | | | | _ | | |
| 2023 0 0 0 0 0 0 0 0 0 | 14 | Rourkela | | - | | | | | | | |
| Total 2024 0 0 0 0 0 0 0 0 | | | | 1 | | | | | | | |
| Total 0 0 0 0 0 0 0 | | | | | | | | | | | |
| S.No. Name of the Institute Years No. of students dropped out due to Caste Discrimination General SC ST OBC EWS Total | | Total | 2024 | | | | | | | | |
| Silchar Silchar Sears General SC ST OBC EWS Total | | | | | <u> </u> | <u> </u> | | <u> </u> | | | |
| Silchar General SC ST OBC EWS Total | C Ma | Name of the | Voore | No | o. of students | dropped out | due to Caste | Discriminati | on | | |
| 15 Silchar 2020 0 0 0 0 0 0 0 0 0 0 0 0 0 0 0 0 0 | 3.NU. | Institute | rears | General | SC | ST | OBC | EWS | Total | | |
| 15 Silchar 2021 0 0 0 0 0 0 0 0 0 0 0 0 0 0 0 0 0 | | | 2019 | 0 | 0 | 0 | 0 | 0 | 0 | | |
| 15 Silchar 2022 0 0 0 0 0 0 | | | 2020 | 0 | 0 | 0 | 0 | 0 | 0 | | |
| 2022 0 0 0 0 0 | 15 | Silahar | 2021 | 0 | 0 | 0 | 0 | 0 | 0 | | |
| 2022 0 0 0 0 0 | 12 | SHCHdf | 2022 | 0 | 0 | 0 | 0 | 0 | 0 | | |
| | | | 2023 | 0 | 0 | 0 | 0 | 0 | 0 | | |
| 2024 0 0 0 0 0 | | | 2024 | 0 | 0 | 0 | 0 | 0 | 0 | | |

| | | |] | NITs Divisi | ion | | | | | | | |
|--------|--------------------------|-------------|---|----------------|-------------|--------------|--------------|----------|--|--|--|--|
| Pleas | e provide dro | pout inform | nation amo | ng GEN, SC | C, ST, OBC, | and EWS | Students in | NITs and | | | | |
| | | IIES | T Shibpur o | due to Cast | te Discrimi | ination" | | | | | | |
| | Total | | 0 | 0 | 0 | 0 | 0 | 0 | | | | |
| | | | No. of students dropped out due to Caste Discrimination | | | | | | | | | |
| S.No. | Name of the Institute | Years | | | | | i | | | | | |
| | mstitute | 2010 | General | SC | ST | OBC | EWS | Total | | | | |
| | | 2019 | 0 | 0 | 0 | 0 | 0 | 0 | | | | |
| | + | 2020 | 0 | 0 | 0 | 0 | 0 | 0 | | | | |
| 16 | Srinagar | 2021 | 0 | 0 | 0 | 0 | 0 | 0 | | | | |
| | | 2023 | 0 | 0 | 0 | 0 | 0 | 0 | | | | |
| | | 2024 | 0 | 0 | 0 | 0 | 0 | 0 | | | | |
| | Total | | 0 | 0 | 0 | 0 | 0 | 0 | | | | |
| | | | - | | | - | | - | | | | |
| S.No. | Name of the | Years | No. of students dropped out due to Caste Discrimination | | | | | | | | | |
| 3.110. | Institute | 1cars | General | SC | ST | OBC | EWS | Total | | | | |
| | | 2019 | 0 | 0 | 0 | 0 | 0 | 0 | | | | |
| | | 2020 | 0 | 0 | 0 | 0 | 0 | 0 | | | | |
| 17 | Surat | 2021 | 0 | 0 | 0 | 0 | 0 | 0 | | | | |
| | | 2022 | 0 | 0 | 0 | 0 | 0 | 0 | | | | |
| | | 2023 | 0 | 0 | 0 | 0 | 0 | 0 | | | | |
| | | 2024 | 0 | 0 | 0 | 0 | 0 | 0 | | | | |
| | Total | | 0 | 0 | 0 | 0 | 0 | 0 | | | | |
| | Name of the | | No | of students | dropped out | due to Caste | Discriminati | on | | | | |
| S.No. | Institute | Years | General | SC | ST | OBC | EWS | Total | | | | |
| | | 2019 | 0 | 0 | 0 | 0 | 0 | 0 | | | | |
| | | 2020 | 0 | 0 | 0 | 0 | 0 | 0 | | | | |
| 10 | 0 11 1 | 2021 | 0 | 0 | 0 | 0 | 0 | 0 | | | | |
| 18 | Surathkal | 2022 | 0 | 0 | 0 | 0 | 0 | 0 | | | | |
| | | 2023 | 0 | 0 | 0 | 0 | 0 | 0 | | | | |
| | | 2024 | 0 | 0 | 0 | 0 | 0 | 0 | | | | |
| | Total | | 0 | 0 | 0 | 0 | 0 | 0 | | | | |
| | | | No. of students dropped out due to Caste Discrimination | | | | | | | | | |
| S.No. | Name of the Institute | Years | | | | 1 | | | | | | |
| | mstitute | 2010 | General | SC | ST | OBC | EWS | Total | | | | |
| | | 2019 | 0 | 0 | 0 | 0 | 0 | 0 | | | | |
| | | 2020 | 0 | 0 | 0 | 0 | 0 | 0 | | | | |
| 19 | Tiruchirappalli | 2021 | 0 | 0 | 0 | 0 | 0 | 0 | | | | |
| | | 2022 | 0 | 0 | 0 | 0 | 0 | 0 | | | | |
| | | 2023 | 0 | 0 | 0 | 0 | 0 | 0 | | | | |
| | Total | 2027 | 0 | 0 | 0 | 0 | 0 | 0 | | | | |
| | 10141 | | · • | ı <u> </u> | | | ı <u> </u> | <u> </u> | | | | |
| C NI~ | Name of the | Voors | No | o. of students | dropped out | due to Caste | Discriminati | on | | | | |
| S.No. | Institute | Years | General | SC | ST | OBC | EWS | Total | | | | |
| | | 2019 | 0 | 0 | 0 | 0 | 0 | 0 | | | | |
| | | 2020 | 0 | 0 | 0 | 0 | 0 | 0 | | | | |
| 20 | Warangal | 2021 | 0 | 0 | 0 | 0 | 0 | 0 | | | | |
| | arungui | 2022 | 0 | 0 | 0 | 0 | 0 | 0 | | | | |
| | | 2023 | 0 | 0 | 0 | 0 | 0 | 0 | | | | |

| | | |] | NITs Divisi | ion | | | | | | | | |
|--------|--|--|---|---|--|--|--|--|--|--|--|--|--|
| Pleas | e provide dro | | | | | | Students in | NITs and | | | | | |
| | | | T Shibpur o | | | | | | | | | | |
| | | 2024 | 0 | 0 | 0 | 0 | 0 | 0 | | | | | |
| | Total | | 0 | 0 | 0 | 0 | 0 | 0 | | | | | |
| | | | | No. of students dropped out due to Caste Discrimination | | | | | | | | | |
| S.No. | Name of the Institute | Years | | | | | 1 | | | | | | |
| | mstitute | 2010 | General | SC 0 | ST | OBC | EWS | Total | | | | | |
| | | 2019 | 0 | 0 | 0 | 0 | 0 | 0 | | | | | |
| | Arunachal | 2020 | 0 | 0 | 0 | 0 | 0 | 0 | | | | | |
| 21 | Pradesh | 2021 | 0 | 0 | 0 | 0 | 0 | 0 | | | | | |
| | | 2023 | 0 | 0 | 0 | 0 | 0 | 0 | | | | | |
| | | 2024 | 0 | 0 | 0 | 0 | 0 | 0 | | | | | |
| | Total | | 0 | 0 | 0 | 0 | 0 | 0 | | | | | |
| | | | | | | | | | | | | | |
| S.No. | Name of the | Years | No | o. of students | dropped out | due to Caste | Discriminati | on | | | | | |
| S.INU. | Institute | 16418 | General | SC | ST | OBC | EWS | Total | | | | | |
| | | 2019 | 0 | 0 | 0 | 0 | 0 | 0 | | | | | |
| | | 2020 | 0 | 0 | 0 | 0 | 0 | 0 | | | | | |
| 22 | Delhi | 2021 | 0 | 0 | 0 | 0 | 0 | 0 | | | | | |
| | | 2022 | 0 | 0 | 0 | 0 | 0 | 0 | | | | | |
| | | 2023 | 0 | 0 | 0 | 0 | 0 | 0 | | | | | |
| | m . 1 | 2024 | 0 | 0 | 0 | 0 | 0 | 0 | | | | | |
| | Total | | 0 | 0 | 0 | 0 | 0 | 0 | | | | | |
| | Name of the | | No. of students dropped out due to Caste Discrimination | | | | | | | | | | |
| S.No. | Institute | Years | General | SC | ST | OBC | EWS | Total | | | | | |
| | | 2019 | 0 | 0 | 0 | 0 | 0 | 0 | | | | | |
| | | 2020 | 0 | 0 | 0 | 0 | 0 | 0 | | | | | |
| | 0 | | | | | | | | | | | | |
| | C | 2021 | 0 | 0 | 0 | 0 | 0 | 0 | | | | | |
| 23 | Goa | 2021 2022 | 0 | 0 | 0 | 0 | 0 | 0 | | | | | |
| 23 | Goa | | | | | | | - | | | | | |
| 23 | Goa | 2022 | 0 | 0 | 0 | 0 | 0 | 0 | | | | | |
| 23 | Goa Total | 2022 2023 | 0 | 0 | 0 | 0 | 0 | 0 | | | | | |
| 23 | Total | 2022 2023 | 0 0 0 0 | 0 0 0 0 | 0 0 0 0 | 0 0 0 0 | 0 0 0 0 | 0 0 0 0 | | | | | |
| S.No. | Total Name of the | 2022 2023 | 0 0 0 0 | 0 0 0 0 | 0 0 0 0 dropped out | 0 0 0 0 0 | 0 0 0 0 0 | 0 0 0 0 | | | | | |
| | Total | 2022 2023 2024 Years | 0 0 0 0 0 | 0 0 0 0 0 o. of students | 0 0 0 0 0 dropped out | 0 0 0 0 due to Caste | 0 0 0 0 0 Discriminati | 0 0 0 0 0 Total | | | | | |
| | Total Name of the | 2022 2023 2024 Years 2019 | 0 0 0 0 0 No General | 0 0 0 0 0 o. of students SC 0 | 0 0 0 0 dropped out ST 0 | 0 0 0 0 due to Caste OBC | 0 0 0 0 Discriminati EWS 0 | 0 0 0 0 0 Total | | | | | |
| | Total Name of the | 2022 2023 2024 Years 2019 2020 | 0 0 0 0 0 No General 0 | 0 0 0 0 0. of students SC 0 | 0 0 0 0 dropped out ST 0 | 0 0 0 0 due to Caste OBC 0 | 0 0 0 0 Discriminati EWS 0 | 0 0 0 0 0 Total 0 | | | | | |
| | Total Name of the | 2022 2023 2024 Years 2019 2020 2021 | 0 0 0 0 0 Seneral 0 0 | 0 0 0 0 0. of students SC 0 0 | 0 0 0 0 dropped out ST 0 0 | 0 0 0 0 due to Caste OBC 0 | 0 0 0 0 Discriminati EWS 0 0 | 0 0 0 0 0 Total 0 0 | | | | | |
| S.No. | Total Name of the Institute | 2022 2023 2024 Years 2019 2020 2021 2022 | 0 0 0 0 0 General 0 0 0 | 0 0 0 0 0. of students SC 0 0 | 0 0 0 0 dropped out ST 0 0 | 0 0 0 0 due to Caste OBC 0 0 | 0 0 0 0 Discriminati EWS 0 0 | 0 0 0 0 0 Total 0 0 | | | | | |
| S.No. | Total Name of the Institute | 2022 2023 2024 Years 2019 2020 2021 2022 2023 | 0 0 0 0 0 General 0 0 0 | 0 0 0 0 0. of students SC 0 0 0 | 0 0 0 0 dropped out ST 0 0 0 | 0 0 0 0 due to Caste OBC 0 0 0 | 0 0 0 0 Discriminati EWS 0 0 0 | 0 0 0 0 0 Total 0 0 0 | | | | | |
| S.No. | Total Name of the Institute Manipur | 2022 2023 2024 Years 2019 2020 2021 2022 | 0 0 0 0 0 General 0 0 0 | 0 0 0 0 0 0 0 0 0 0 0 | 0 0 0 0 dropped out ST 0 0 0 | 0 0 0 0 due to Caste OBC 0 0 | 0 0 0 0 0 Discriminati EWS 0 0 0 0 | 0 0 0 0 0 Total 0 0 | | | | | |
| S.No. | Total Name of the Institute | 2022 2023 2024 Years 2019 2020 2021 2022 2023 | 0 0 0 0 0 General 0 0 0 0 | 0 0 0 0 0. of students SC 0 0 0 | 0 0 0 0 dropped out ST 0 0 0 | 0 0 0 0 due to Caste OBC 0 0 0 | 0 0 0 0 Discriminati EWS 0 0 0 | 0 0 0 0 0 Total 0 0 0 0 | | | | | |
| S.No. | Total Name of the Institute Manipur | 2022 2023 2024 Years 2019 2020 2021 2022 2023 2024 | 0 0 0 0 0 General 0 0 0 0 0 0 | 0 0 0 0 0 0 0 0 0 0 0 | 0 0 0 0 dropped out ST 0 0 0 0 | 0 0 0 0 due to Caste OBC 0 0 0 | 0 0 0 0 Discriminati EWS 0 0 0 0 | 0 0 0 0 0 Total 0 0 0 0 0 | | | | | |
| S.No. | Total Name of the Institute Manipur Total | 2022 2023 2024 Years 2019 2020 2021 2022 2023 | 0 0 0 0 0 General 0 0 0 0 0 0 | 0 0 0 0 0 0 0 0 0 0 0 | 0 0 0 0 dropped out ST 0 0 0 0 | 0 0 0 0 due to Caste OBC 0 0 0 0 | 0 0 0 0 Discriminati EWS 0 0 0 0 | 0 0 0 0 0 Total 0 0 0 0 0 | | | | | |
| S.No. | Total Name of the Institute Manipur Total | 2022 2023 2024 Years 2019 2020 2021 2022 2023 2024 | 0 0 0 0 0 Seneral 0 0 0 0 0 0 | 0 0 0 0 0. of students SC 0 0 0 0 0 | 0 0 0 0 dropped out ST 0 0 0 0 0 | 0 0 0 0 due to Caste OBC 0 0 0 0 0 | 0 0 0 0 0 Discriminati EWS 0 0 0 0 0 0 0 Discriminati | 0 0 0 0 Total 0 0 0 0 0 | | | | | |
| S.No. | Total Name of the Institute Manipur Total | 2022 2023 2024 Years 2019 2020 2021 2022 2023 2024 Years | 0 0 0 0 0 General 0 0 0 0 0 0 0 | 0 0 0 0 0. of students SC 0 0 0 0 0 0 0 | 0 0 0 0 dropped out ST 0 0 0 0 0 0 dropped out ST | 0 0 0 0 0 due to Caste 0 0 0 0 0 0 0 | 0 0 0 0 0 Discriminati EWS 0 0 0 0 0 0 Discriminati EWS | 0 0 0 0 0 Total 0 0 0 0 0 0 0 | | | | | |
| S.No. | Total Name of the Institute Manipur Total | 2022 2023 2024 Years 2019 2020 2021 2022 2023 2024 Years 2019 | 0 0 0 0 No General 0 0 0 0 0 0 0 0 0 0 0 0 0 0 0 0 0 0 0 | 0 0 0 0 0 0 0 0 0 0 0 0 0 0 0 0 0 0 | 0 0 0 0 dropped out ST 0 0 0 0 0 dropped oute ST ST 0 | 0 0 0 0 0 due to Caste OBC 0 0 0 0 0 0 0 0 0 OBC OBC OBC | 0 0 0 0 0 Discriminati EWS 0 0 0 0 0 0 CO Discriminati EWS 0 | 0 0 0 0 0 Total 0 0 0 0 0 0 0 0 0 Total | | | | | |

| | | |] | NITs Divis | ion | | | | | | | | |
|------------|--------------------------|------------|--|----------------|-------------|--------------|--------------|---------|--|--|--|--|--|
| Pleas | e provide droj | pout infor | mation amor | ng GEN, SO | C, ST, OBC | , and EWS | Students in | NITs an | | | | | |
| | | | T Shibpur d | | | | | | | | | | |
| | | 2023 | 0 | 0 | 0 | 0 | 0 | 0 | | | | | |
| | | 2024 | 0 | 0 | 0 | 0 | 0 | 0 | | | | | |
| | Total | | 0 | 0 | 0 | 0 | 0 | 0 | | | | | |
| | 27 6.1 | | No. of students dropped outdue to Caste Discrimination | | | | | | | | | | |
| .No. | Name of the Institute | Years | General | SC | ST ST | OBC | EWS | Total | | | | | |
| | mstrute | 2019 | - | 0 | 0 | 0 | 0 | | | | | | |
| | | 2019 | 0 | 0 | 0 | 0 | 0 | 0 | | | | | |
| | - | 2020 | 0 | 0 | 0 | 0 | 0 | 0 | | | | | |
| 26 | Mizoram | 2021 | 0 | 0 | 0 | 0 | 0 | 0 | | | | | |
| | _ | 2022 | 0 | 0 | 0 | 0 | 0 | 0 | | | | | |
| | - | 2023 | 0 | 0 | 0 | 0 | 0 | 0 | | | | | |
| | Total | 2024 | 0 | 0 | 0 | 0 | 0 | 0 | | | | | |
| | | | | <u> </u> | | 1 | | | | | | | |
| No. | Name of the | Years | No | o. of students | dropped out | due to Caste | Discriminati | on | | | | | |
| | Institute | Icuis | General | SC | ST | OBC | EWS | Total | | | | | |
| | | 2019 | 0 | 0 | 0 | 0 | 0 | 0 | | | | | |
| | | 2020 | 0 | 0 | 0 | 0 | 0 | 0 | | | | | |
| 27 | Nagaland - | 2021 | 0 | 0 | 0 | 0 | 0 | 0 | | | | | |
| <i>-</i> 1 | rvagalaria | 2022 | 0 | 0 | 0 | 0 | 0 | 0 | | | | | |
| | | 2023 | 0 | 0 | 0 | 0 | 0 | 0 | | | | | |
| | | 2024 | 0 | 0 | 0 | 0 | 0 | 0 | | | | | |
| | Total | | 0 | 0 | 0 | 0 | 0 | 0 | | | | | |
| | Name of the | | No | o. of students | dropped out | due to Caste | Discriminati | on | | | | | |
| .No. | Institute | Years | General | SC | ST | OBC | EWS | Total | | | | | |
| | | 2019 | 0 | 0 | 0 | 0 | 0 | 0 | | | | | |
| | | 2020 | 0 | 0 | 0 | 0 | 0 | 0 | | | | | |
| 20 | , , , | 2021 | 0 | 0 | 0 | 0 | 0 | 0 | | | | | |
| 28 | Puducherry | 2022 | 0 | 0 | 0 | 0 | 0 | 0 | | | | | |
| | | 2023 | 0 | 0 | 0 | 0 | 0 | 0 | | | | | |
| | | 2024 | 0 | 0 | 0 | 0 | 0 | 0 | | | | | |
| | Total | | 0 | 0 | 0 | 0 | 0 | 0 | | | | | |
| | 27 6.1 | | N | of students | duammed aut | due to Caste | Diagriminati | | | | | | |
| No. | Name of the Institute | Years | General | SC Students | ST | OBC | EWS | Total | | | | | |
| | | 2019 | 0 | 0 | 0 | 0 | 0 | 0 | | | | | |
| | | 2019 | 0 | 0 | 0 | 0 | 0 | 0 | | | | | |
| | | 2020 | 0 | 0 | 0 | 0 | 0 | 0 | | | | | |
| 29 | Sikkim | 2021 | 0 | 0 | 0 | 0 | 0 | 0 | | | | | |
| | | 2022 | 0 | 0 | 0 | 0 | 0 | 0 | | | | | |
| | | 2023 | 0 | 0 | 0 | 0 | 0 | 0 | | | | | |
| | Total | 2024 | 0 | 0 | 0 | 0 | 0 | 0 | | | | | |
| | Total | | U | 0 | U | | <u> </u> | | | | | | |
| No. | Name of the | Voore | No | o. of students | dropped out | due to Caste | Discriminati | on | | | | | |
| TIO. | Institute | Years | General | SC | ST | OBC | EWS | Total | | | | | |
| | | 2019 | 0 | 0 | 0 | 0 | 0 | 0 | | | | | |
| | | | 1 | _ | | | | | | | | | |
| | | 2020 | 0 | 0 | 0 | 0 | 0 | 0 | | | | | |

| | | | | NITs Divisi | ion | | | | |
|------------|-----------------|------------|-------------|----------------|-------------|--------------|--------------|----------|--|
| Pleas | se provide drop | out inform | nation amo | ng GEN, SO | C, ST, OBC | and EWS | Students in | NITs and | |
| | | | T Shibpur o | | | | | | |
| ⊃U | Uttaraknanu | 2022 | 0 | 0 | 0 | 0 | 0 | 0 | |
| | T | 2023 | 0 | 0 | 0 | 0 | 0 | 0 | |
| | | 2024 | 0 | 0 | 0 | 0 | 0 | 0 | |
| | Total | | 0 | 0 | 0 | 0 | 0 | 0 | |
| | | | | | | | | | |
| S.No. | Name of the | Years | - | o. of students | dropped out | due to Caste | Discriminati | on | |
| 011101 | Institute | | General | SC | ST | OBC | EWS | Total | |
| | | 2019 | 0 | 0 | 0 | 0 | 0 | 0 | |
| | | 2020 | 0 | 0 | 0 | 0 | 0 | 0 | |
| 31 | Andhra | 2021 | 0 | 0 | 0 | 0 | 0 | 0 | |
| <i>)</i> 1 | Pradesh | 2022 | 0 | 0 | 0 | 0 | 0 | 0 | |
| | | 2023 | 0 | 0 | 0 | 0 | 0 | 0 | |
| | | 2024 | 0 | 0 | 0 | 0 | 0 | 0 | |
| | Total | | 0 | 0 | 0 | 0 | 0 | 0 | |
| | Name of the | | Ne | o. of students | dropped out | due to Caste | Discriminati | on | |
| S.No. | Institute | Years | General | SC | ST | OBC | EWS | Total | |
| | | 2019 | 0 | 0 | 0 | 0 | 0 | 0 | |
| | <u> </u> | 2020 | 0 | 0 | 0 | 0 | 0 | 0 | |
| 32 | IIEST- Shibpur | 2021 | 0 | 0 | 0 | 0 | 0 | 0 | |
| | <u> </u> | 2022 | 0 | 0 | 0 | 0 | 0 | 0 | |
| | | 2023 | 0 | 0 | 0 | 0 | 0 | 0 | |
| | | 2024 | 0 | 0 | 0 | 0 | 0 | 0 | |
| | Total | | 0 | 0 | 0 | 0 | 0 | 0 | |

| | | | | Format for | r Part c of R | ajya Sabha l | Jnstarred Q | No. 989 | | | | | | | | | |
|-------|---------------------|----------------------------|--|---|---------------|---------------------------------|---------------|---------------|-------------------|----------------------|--|-----------------------------------|------------|--|--|--|--|
| | | | Functioning | Department/ | | ching staff | No. of non-te | | capacity o | f students | funds allocation | | | | | | |
| Sr No | Name of State/UT | University/ins titute name | Sanctioned | actual | sanctioned | 1 | sanctioned | actual no. of | total capacity | Actual | founds assets of the con- | | | | | | |
| | State/O1 | titute name | functioning departments/ centers | funactioning departments/ centers | | actual no. of teaching staff | | | of student intake | students enrolled | funds received by each of them in Last 5 year | | | | | | |
| | | | centers | centers | | | _ | | | | "2023-24: 7082.00 lakh | | | | | | |
| | | | | | | | | | | | 2022-23: 4252.44.00 lakh 2021-22: 24417.75.00 lakh | n | | | | | |
| | Andhra | NIT Andhra | | | | | | | | | 2020-21: 16106.51.00 lakh 2019-20: 7982.86.00 lakh | ו | | | | | |
| 1 | Pradesh | pradesh | 10 | 10 | 187 | 43 | 222 | 70 | 2460 | 2387 | 2023-24: 3811.00 lakh | *Capacity of | | | | | |
| | | | | | | | | | | | 2022-23: 8226.00 lakh 2021-22: 13332.00 lakh | students is as of AY 2023-24 | | | | | |
| | Arunachal | | | | | | | | | | | which includes UG, PG & PhD | | | | | |
| 2 | Pradesh | NIT Arunachal | 9 | 9 | 53 | 48 | 96 | 53 | 296 | 160 | (Rs. in lakh) | only | | | | | |
| | | | | | | | | | | | 2023-24:15887.00 lakh 2022-23:15644.00 lakh | | | | | | |
| | | | | | | | | | | | 2021-22:13726.04 lakh 2020-21:8463.11 lakh | | | | | | |
| 3 | Assam | NIT Silchar | 11 | 11 | 1 282 | 2 241 | 303 | 91 | 1447 | 1190 | 2019-20:10374.00 lakh | | | | | | |
| - | | | | | | | | | | | (Rs. in lakha 2023-24: 16876.90 2022-23: | | | | | | |
| | | | | | | | | | | | 13577.87 2021-22 : 12893.94 2020-21 : | | | | | | |
| 4 | Bihar | NIT Patna | 10 | 10 | 256 | 202 | 282 | 144 | 1362 | 1139 | 8888.00 2019-20 : 9705.00 (Rs. in lakhs) |) | | | | | |
| | | | | | | | | | | | 2023-24: 12493.00 | *Capacity of students is as of | | | | | |
| | | | | | | | | | | | 2021-22: 12156.25 | AY 2023-24 which includes | | | | | |
| 5 | Chhattisgarh | NIT Raipur | 18 | 18 | 266 | 227 | 293 | 145 | 6287 | 5687 | 2019-20: 10825.77 | UG ,PG & Ph.D | | | | | |
| | | | | | | | | | | | (Rs. in lakhs) 2023-24: 8083.22 | | | | | | |
| | | | | | | | | | | | 2022-23: 5297.11 2021-22: 4309.06 2020-21: 2014.00 | | | | | | |
| 6 | Goa | NIT Goa | - | 5 | 62 | 35 | 72 | 36 | 256 | 214 | 2019-20: 1278.67 | | | | | | |
| | | | | | | | | | | | 2023-24: 18163.00 2022-23: 16676.00 | | | | | | |
| | | | | | | | | | | | 2021-22: 14117.00 2020-21: 15159.00 | | | | | | |
| 7 | Gujarat | SVNIT Surat | 12 | 12 | 2 296 | 238 | 325 | 154 | 1955 | 1619 | 2019-20: 14747.00 (Rs. in lakhs) | ENrolement data fo | or 2023-24 | | | | |
| | | | | | | | | | | | 2023-24: 14349.84 2022-23: 12635.57 | | | | | | |
| | | | | | | | | | | | 2021-22: 11625.84 2020-21: 10363.25 | | | | | | |
| 8 | Haryana | NIT Kurukshetr | 13 | 13 | 298 | 198 | 328 | 184 | 5885 | 5765 | 2019-20: 13175.33 (Rs. in lakhs) | | | | | | |
| | | | | | | | | | | | 2023-24: 11296.38 2022-23: 10644.00 | | | | | | |
| | Himachal | | | | | | | | | | 2021-22: 11741.00 | | | | | | |
| 9 | Pradesh | NIT Hamirpur | 14 | 14 | 261 | 185 | 287 | 168 | 1608 | 4882 | 2019-20: 10159.00 (Rs. in Lakhs) | | | | | | |
| | | | | | | | | | | | 2023-24: 14118 2022-23: 12081 | | | | | | |
| | | | | | | | | | | | 2021-22: 9542 2020-21: 7818 | | | | | | |
| 10 | Jharkhand | NIT Jamshedpu | 12 | 12 | 2 241 | 170 | 271 | 170 | 4828 | 4046 | 2019-20: 9430 2019-20-19034.66 | | | | | | |
| | | | | | | | | | | | 2019-20-19034.66 2020-21-15778.99 2021-22-20326.32 | | | | | | |
| 11 | Karnataka | NITK Surathkal | 14 | 14 | 375 | 5 271 | 413 | 175 | 10485 | 9117 | 2022-23-24058.26 2023-24-22831.03 | | | | | | |
| | . carriatand | Outadikai | 14 | | 375 | 211 | 413 | 173 | 10400 | 3117 | (Rs. in lakhs) 2023-24: 26.111 | | | | | | |
| | | | | | | | | | | | 2022-23: 21,221 | | | | | | |
| 12 | Korolo | NIT Coliout | 32 | 22 | 483 | 416 | E21 | 216 | 9725 | 7464 | 2021-22: 15,800 2020-21: 14,136 2019-20: 12,002 | | | | | | |
| 12 | Kerala | NIT Calicut | 32 | 32 | 483 | 416 | 531 | 316 | 8735 | /464 | (Rs. in lakhs) | | | | | | |
| | | | | | | | | | | | 2023-24: 26,111 2022-23: 21,221 | | | | | | |
| | Madhya | | | | | | | | | | 2021-22: 15,800 2020-21: 14,136 | | | | | | |
| 13 | Pradesh | MANIT-Bhopal | 18 | 18 | 355 | 260 | 391 | 199 | 6507 | 6184 | 2019-20: 12,002 | | | | | | |

| | | | | Format for | Part c of R | ajya Sabha l | Jnstarred Q | No. 989 | | | | |
|-------|---------------------|--|------------------------------------|------------------------------------|--|------------------------------|---|---------------|--|--------------------------|---|---|
| | | | Functioning | Department/ | No. of tea | •• | No. of non-to | | capacity o | of students | funds allocation | |
| Sr No | Name of State/UT | University/ins titute name | | actual funactioning | sanctioned no. of teaching staff | actual no. of teaching staff | sanctioned no. of non- teaching staff | non- teaching | total capacity of student intake | Actual students enrolled | funds received by each of them in Last 5 year | |
| 14 | Maharashtra | VNIT Nagpur | 19 | 19 | 335 | 254 | 369 | 219 | 1483* | 4950# | (Rs. in lakhs) 2023-24: 19942.00 2022-23: 17762.00 2021-22: 1606.97 2020-21: 13782.25 2019-20: 15136.58 | * Intake per Year: # actual streigh as on 3106/2024 |
| 15 | Manipur | NIT Manipur | 9 | 9 | | | | 11 | | | (Rs. in lakhs) 2023-24: 905.00 2022-23: 2718.00 2021-22: 3002.82 2020-21: 907.00 2019-20: 1400.00 | Capacity of students (intake & actual) with respect from 2020 to 2023 batch of UG, PG & Ph.D |
| 16 | Meghalaya | NIT Meghalaya | 19 | 19 | 86 | 77 | 78 | 63 | 1286 | 1008 | "(Rs. in lakhs) 2023-24: 10075.00 2022-23: 6589.00 2021-22: 7293.54 2020-21: 9012.79 2019-20: 13055.75" | |
| 17 | Mizoram | NIT Mizoram | 7* (6 departments + 1 centre | 7* (6 departments + 1 centre | 45 | 33 | 36 | 23 | 750 | 538 | (Rs. in lakhs) 2023-24: 4690.00 2022-23: 4423.23 2021-22: 1352.46 2020-21: 1964.00 2019-20: 0 | |
| 18 | Nagaland | NIT Nagaland | 7 | 7 | 57 | 38 | 68 | 30 | 750 | 794 | 2023-24 - Rs.7416 2022- 23 - Rs.8725 2021-22 - Rs.503.75 2020-21 - Rs. 2308 & 2019-20 - Rs.3700 | |
| 19 | Odisha | NIT Rourkela | 20 | 20 | 485 | 390 | 534 | 346 | 2830 | 2033 | (Rs. in lakhs) 2023-24: 26623.16 2022-23: 22437.99 2021-22: 19819.63 2020-21: 19796.00 2019-20: 22267.52 | |
| 20 | Punjab | Dr B R Ambedkar National Institute of Technology, Jalandhar | 19 | 19 | 382 | 224 | 371 | 220 | 8316 | 5603 | (Rs. in lakhs) 2023-24: 16643.97 2022-23: 15228.78 2021-22: 10237.12 2020-21: 9134.90 2019-20: 10394.00 | |
| 21 | Rajasthan | MNIT JAIPUR | 17 | 17 | 473 | 284 | 520 | 287 | 1520 | 1301 | Rs. in Lakhs 2023-24 = 22048.96 2022-23 = 20555.30 2021-22 = 18859.51 2020-21 = 12592.29 2019-20 = 11085.19 | UG and PG 2023-24 |
| 22 | Sikkim | NIT Sikkim | ٩ | ٩ | 68 | 38 | 88 | 35 | 900 | 706 | Rs. in Lakhs 2023-24 =10,728.00 2022-23 =2617.00 2021-22 =1,799.92 2020-21 =981.00 2019-20 = 1200.00 | Additional 30 posts of teaching have been sanctioned by the Ministry, vide Letter No.: F.No. 29-4/2021 - TS III; Dated 04.06.2024. The roster for the same is under preparation |
| 23 | Tamil Nadu | NIT Trichy | 18 | 18 | | | 432 | | | 7378 | Rs. in Lakhs 2023-24: 25412.62 2022-23: 22868.60 2021-22: 17879.57 2020-21: 17073.76 | |
| 24 | Telangana | NIT Warangal | 19 | 19 | | 309 | 462 | | | 2133 | 2019-20: 22791.61 2020-21: 20572.72 2021-22: 20039.79 2022-23: 26071.94 2023-24: 28063.00 | |
| 25 | Tripura | NIT Agartala | 13 | | | | | | | | | 1. 241 (105 Direct+ 136 promotion); 2. Intake capacity- UG, Dual Degree, PG, B.Sc- B.Ed of A.Y 2023-24 (including M.Tech sponsored seats); 3. Strength as on 22 July 2024 |
| 26 | Uttar Pradesh | MNNIT Allahabad | 14 | 14 | 362 | 247 | 398 | 179 | 6778 | 5888 | FY 2023-24-19067 lakh (allocated), 18229.64 (received) FY 2022-23-17214 lakh (allocated), 16058-51 (received) FY 2021-22-16041 lakh (allocated), 16123-47 (received) FY 2020-21-18935 lakh (allocated), 15688.67 (received) FY 2019-20-12240 lakh (allocated), 12150.73 (received) (allocated), 12150.73 (received) | |

| | | | | Format for | Part c of Ra | ajya Sabha l | Instarred Q | No. 989 | | | | |
|-------|---|----------------------------|----------------------------|---|--|------------------------------|--------------|---|------------|--|--|---|
| | | | Functioning | Department/ | No. of tea | ching staff | No. of non-t | eaching staff | capacity o | f students | funds allocation | |
| Sr No | Name of State/UT | University/ins titute name | Sanctioned functioning | actual funactioning departments/ centers | sanctioned no. of teaching staff | actual no. of teaching staff | no of non | actual no. of non- teaching staff | | Actual students enrolled | funds received by each of them in Last 5 year | |
| 27 | Uttarakhand | NIT Uttarakhan | 9 | 9 | 86 | 66 | 95 | 59 | 1000 | 566 | 32.00 Lakhs (allocated), Rs. 3 10 Lakhs (allocated), Rs. 2277 10 Lakhs (allocated), Rs. 2018 10 Lakhs (allocated), Rs 3033 1.00 Lakhs (allocated) Rs 253 | Data in cell K doesnot include the no. of students admitted in academic year 2024-25 as admission process is going on |
| | | IIEST, SHIBPUR | 25 | 22 | 303 | 220 | | 334 | 7999 | 7409 | IEST, SHIBPUR FY 2023-24, 18,02,00,000 (allocated), 1,80,17,89,443 (received) FY 2022-23-1,84,08,00,000 (allocated), 17,85,22,0,359 FY 2022-17,85,22,0,359 FY 2020-17,49,22,50,000 (allocated), 1,49,42,25,000 (allocated), 1,49,42,50,000 (allocated), 1,35,27,00,000 (allocated), 1,35,27,00,000 (allocated), 1,35,27,00,000 (allocated), 1,35,27,00,000 | *Actual students enrolled as of AY 2023-24 which includes UG, PG & Ph.D |
| 28 | West Bengal | NIT DURGAPUR | 18 | 18 | 285 | 238 | | 314 | 1510 | 1304* | NIT DURGPUR FY 2023-24: Rs. 174.11 crore FY 2022-23: Rs. 180.09 crore FY 2021-22: Rs. 153.11 crore FY 2020-21: Rs. 118.50 crore FY 2019-20: Rs. 172.30 crore | |
| 29 | Andaman and Nicobar Islands | | | | | | | | | | | |
| 30 | Chandigarh | | | | | | | | | | | |
| 31 | Dadra & Nagar Haveli and Daman & Diu | | | | | | | | | | | |
| 32 | Delhi | | Dept.: 06 Centre: 02 | Dept. : 06 Centre: 02 | 87 | 43 | 102 | 37 | | 871* (For AY 2024-25 the Admission is under process) | (Rs. in lakhs) 2023-24: 14616.00 2022-23: 13613.00 2021-22: 2409.75 2020-21: 3948.00 2019-20: 13850.00 | 871 includes student strength of 2nd, 3rd and 4th Year |
| 33 | Jammu and Kashmir | NIT Srinagar | Deptts : 12 Centres : 6 | Deptts: 12 Centres: 6 | 342 | 154 | 304 | 160 | 1425 | 1130 | (Rs. in crore) 2023-24: 152.68 2022-23: 154.92 2021-22: 119.48 2020-21: 138.16 2019-20: 121.69 | |
| 34 | Lakshadweep | | | | | | | | | | | |
| 35 | Puducherry | NIT Puducherry | 10 | 10 | 102 | 63 | 112 | 34 | 1260 | 1220 | FY 2019-20 - Rs.7680.00 Lakh FY 2020-21 - Rs.5559.38 Lakh FY 2021-22 - Rs.5327.91 Lakh FY 2022-23 - Rs. 11776.41 Lakh FY 2023-24 - Rs. 10125.00 Lakh | |
| 36 | Ladakh | | | | | | | | | | | |
| | | | | 1 | 1 | 1 | | 1 | 1 | l . | 1 | |



राष्ट्रीय प्रौद्योगिकी संस्थान श्रीनगर

NATIONAL INSTITUTE OF TECHNOLOGY SRINAGAR

(An autonomous Institute of National Importance under the aegis of Ministry of Education, Govt. of India)

हजरतबल, श्रीनगर,जम्मू-कश्मीर, 190006,भारत Hazratbal, Srinagar Jammu and Kashmir, 190006, INDIA

Technical Section - III (NITs Desk), Department of Higher Education, Ministry of Education (Shiksha Mantralaya), Government of India, Room No.435, C - Wing, Shastri Bhawan, New Delhi - 110115

Subject: Rajya Sabha Starred Question No. 94 for 31.07.2024 regarding Professor of Practice

Sir,

This has reference to email dated Thu, 25 Jul, 2024, received from **NITs Division of MoE** regarding above cited subject. In this regard, required information pertaining to NIT Srinagar is as under:

| Simagar is as under. | |
|--|---|
| Information sought | Reply |
| (a) whether reservation policy is applicable | Not applicable as per the Reservation in |
| for engagements as "Professors of Practice" | Teachers Cadre Act 2019. Reservation is |
| in the higher educational institutions | applicable to following cadre posts: |
| recently introduced by UGC as per National | 1. Professor |
| Education Policy 2020; | 2. Associate Professor |
| | 3. Assistant Professor (Grade-I, Level-12) |
| | 4. Assistant Professor (Grade-II, Level-10) |
| (b) if not, the reasons therefor; | Not included in Reservation in Teachers Cadre |
| | Act 2019 |
| (c) the number of persons belonging to SC, | Not applicable |
| ST and OBC categories engaged as | |
| "Professors of Practice" till date or still | |
| being engaged in various higher educational | |
| institutions; and | |
| (d) the State-wise details thereof? | Not applicable |

With regards,

Sd/-REGISTRAR



राष्ट्रीय प्रौद्योगिकी संस्थान श्रीनगर

NATIONAL INSTITUTE OF TECHNOLOGY SRINAGAR

(An autonomous Institute of National Importance under the aegis of Ministry of Education, Govt. of India)

हजरतबल, श्रीनगर,जम्मू-कश्मीर, 190006,भारत Hazratbal, Srinagar Jammu and Kashmir, 190006, INDIA

Technical Section - III (NITs Desk), Department of Higher Education, Ministry of Education (Shiksha Mantralaya), Government of India, Room No. 435, C - Wing, Shastri Bhawan, New Delhi - 110115

Subject: Inputs regarding LS STARRED QUESTION NO. 84 regarding "Students migration to

foreign countries" for answer on 29.07.2024

Sir,

This has reference to an email dated Wed, Jul 24, 2024, received from **NITs Division of MoE** regarding the above-cited subject. In this regard, the required information pertaining to NIT Srinagar is as under:

| S.No. | Information Sought | Reply |
|-------|---|--|
| 1. | Whether it is true that India is the world's second- largest student sending country after China with the number of Indian students abroad having increased four times in the last 14 years and if so, the details thereof; | Data not available with the Institute. |
| 2. | The number of students migrated to foreign countries for education since the last ten years, State-wise; | Data not available with the Institute. |
| 3. | Whether the Government ascertained the longstanding impact on students' migration of such magnitude has become a major source of capital and brain drain for India while hugely benefitting the economies of the advanced countries and if so, the details thereof; | Not Applicable |
| 4. | Whether the Government had any study behind the reasons of large-scale student migration; if so, the details thereof and steps taken to check such large-scale migration of students; and | Not Applicable |
| 5. | Whether the Government has made any attempt to understand the drivers of increasing emigration of Kerala students for higher education abroad? | Not Applicable |

With regards,

Sd/-REGISTRAR

Proforma 1

Details of Sanctioned Strength/ Incumbency/ Vacancy Position in all Institutions/ Subordinate/ Allied Offices/ Added Institutes/ PSUs under the Ministry of Education as on 01.07.2024:

| 16 7 35 - 11 7 8 4 28 8 7 4 8 3 7 - 4 3 07.12.2019 and hence cannot be any category such as ST, SC, E to Vacant Positions in the post of the control | |
|--|---|
| Subordinate/ Allied Office Allied Office SC ST OBC Wom EWS PwD SC ST OBC Women EWS PwD P | |
| Aided Institute/ PSU | Vacant |
| All Professor/ Associate Profess appointed prior to the notification/implementation of the Education Institution (Reservation in Education Institution Institution Institution (Reservation in Education Institution Insti | |
| 16 7 35 - 11 7 8 4 28 8 7 4 8 3 7 - 4 3 4 29 19 12 13 10 16 10 10 10 10 10 10 | 32 35 24 0 2 0 |
| 3 NIT- Bhopal 16 12 29 0 9 0 24 3 17 11 3 2 -8 9 12 0 6 0 4 NIT- Calicut 52 26 95 0 35 14 44 13 102 67 9 10 8 13 -7 - 26 4 EWS vacancies were calculated based on vacancies from the young onwards. 5 NIT-Durgapur 47 23 85 0 31 6 24 6 5 - 0 2 23 17 81 - 31 4 6 NIT- Hamirpur 27 17 24 - 6 11 22 5 11 15 4 4 5 12 13 - 2 8 | 8 3 7 - 4 3 Indiffication/implementation of the Central Education Institutions (Reservation in Teachers' Cadre) Act, 2019 in 2019 vide BoG agenda item No. 60.05 held on 07.12.2019 and hence cannot be put in any category such as ST, SC, EWS, PwD etc. Vacant Positions in the post of Professor and Associate Professor arising after 2019, has been considered for applicable reservation as per Gol |
| 4 NIT- Calicut 52 26 95 0 35 14 44 13 102 67 9 10 8 13 -7 - 26 4 EWS vacancies were calculated based on vacancies from the year onwards. 5 NIT-Durgapur 47 23 85 0 31 6 24 6 5 - 0 2 23 17 81 - 31 4 6 NIT- Hamirpur 27 17 24 - 6 11 22 5 11 15 4 4 5 12 13 - 2 8 7 NIT Dispure 50 14 52 - 40 8 30 19 45 19 8 6 30 5 7 - 33 2 Under Horizontal Reservation, which makes the servation of the point of the property of the servation of the property of the servation, which makes the property of the servation of the property of the servation, which makes the property of the servation, which makes the property of the servation of the pr | |
| 6 NIT- Hamirpur 27 17 24 - 6 11 22 5 11 15 4 4 5 12 13 - 2 8 | 8 13 -7 - 26 4 EWS vacancies were calculated only based on vacancies from the year 2019 |
| 7 NIT Isiour 50 14 52 40 8 30 10 45 10 8 4 20 5 7 32 2 under Horizontal Reservation, which m | 23 17 81 - 31 4 |
| 7 NIT Injury 50 14 52 40 9 20 10 45 10 9 4 20 5 7 22 2 under Horizontal Reservation, which m | 5 12 13 - 2 8 |
| I I I I I I I I I I I I I I I I I I I | 20 -5 7 - 32 2 In case of PWD the 4% of sanction posts earmaked under Horizontal Reservation , which may fall under any category (Gen/SC/ST/OBC/EWS) as per the Reservation norms of Govt. of India |
| 8 NIT- Jalandhar 35 10 32 8 6 54 3 18 53 5 1 -19 7 14 3 5 | -19 7 14 3 5 |
| 23 17 12 7 29 20 56 10 4 3 -6 -3 -44 3 1 were appointed before the Central Educational Institutions (Reservation 1.5) and the servation implemented, and therefore can be categorized as ST, SC, EWS, Portion 29 NIT- Jamshedpur 9 NIT- Jamshedpur | Any vacant positions for the post of Professor and Associate Professor that have arisen since 2019 will be subject to applicable reservation as per Government |
| 10 NIT-Kurukeshtra | |

Proforma 1 Details of Sanctioned Strength/ Incumbency/ Vacancy Position in all Institutions/ Subordinate/ Allied Offices/ Added Institutes/ PSUs under the Ministry of Education as on 01.07.2024: Name of the Department: Name of Non-Faculty Institutions/ Sanctioned Strength **Total In position** Vacant No. Subordinate/ Allied Office/ SC STOBC Wom EWS **PwD** SC STOBC | Women | EWS | PwD SC OBC | Wom | EWS PwD STAided Institute/ en en **PSU** NIT- Nagpur EWS vacancies are calculated based on th NIT- Patna Faculty: PwD-4 (UR-3, SC-1), NIT- Raipur Non-Faculty: PwD-3 (UR-3) Faculty: PwD-3 (UR-2, OBC-1) -9 -42 NIT-Rourkela Non-Faculty: PwD-7 (UR-3, OBC-3, ST-1) NIT- Silchar NIT- Srinagar NIT- Surat Faculty: *42 women candidates are appoir Non-Faculty: * Horizontal Reservation ** 45 Females inposition across all categor NIT- Surathkal NA 45** NA Unreserved (UR)- Sanctioned: 105, In posit The Vacancy position for the faculty cadre is arrived considering filling all vacancy in the AGP 6000. However the final vacany in category arrived based on BoG considering Flexi cadre. In the case of PWD, 4% of sanctioned posts are earmarked under Horizontal Reservation, which may fall under any category (Gen/SC/ST/OBC/EWS) as per NITthe reservation norms of the Government Tiruchirappalli of India.(Teaching & Non-Teaching) It is certified that no institution/ Subordinate/ Allied Office/ Added Institutes/ PSU has been missed out in the list. (Name & Signature)

Note: Only data for Regular Appointment (Not Contractual/ Visiting/ Outsourced) and data for Direct Recruitment (Not Promotional Posts) to be given.

| | | | | | | | | | | | | | | | | | | | | | Prof | orma-2 | | | | |
|----------|--------------------------------------|-----------|-----------------|--------------|---------|---------|---------|--------------|----------|---------|---------|----------|----------|----------------|----------|----------|---------|---------|---------|--------------|------|----------|--|----------------------------|-------------------|-----------------|
| | | | | | | | | | | | | | | | | | | | | | | | | | | |
| Recruit | ment under Mission R | ecruitmen | t from Septembe | er 2022 upto | 12.02.2 | 2024 ur | der the | Institu | tions/ S | Subordi | nate/ A | llied Of | fices/ A | dded In: | stitutes | / PSUs ı | under t | he Mini | stry of | Educat | ion: | | | | | |
| Name o | f the Department: | | | | | | | | | | | | | | | | | | | | | | | | | |
| | , | | | | | | | | | | | | | | | | | | | | | | | | | |
| | | | _ | | | | | | | | | | | eved | | | | | | | | | | | | |
| | | | Targets | | | | Б | 14 | | | | (| as on 12 | | 4) | | | | | 4-1 | | | | | | |
| | Institutions/ Subordinate/ Allied | | | | sc | ST | | ulty Wome | EWS | PwD | sc | ST | | aculty Wome | FWS | DwD | SC | ST | | otal Wome | FWS | PwD | | | | |
| | Offices/ Added | | | | 30 | 31 | ODC | n | LWS | I WD | 30 | 31 | OBC | n | LWS | 1 WD | 50 | 31 | ОВС | n | LWS | 1 WD | | | | |
| Sl. No. | Institutes/ PSUs | Faculty | Non-Faculty | Total | | _ | | _ | | | _ | | | _ | _ | | | L | | | | - | | | | |
| 1 | NIT- Agartala | 84 | 213 | 297 | 18 | 9 | 24 | 0 | 4 | 0 | 0 | 7 | 2 | 0 | 0 | 0 | 18 | 16 | 26 | 0 | 4 | 0 | | | | |
| 2 | NIT- Allahabad | 153 | 269 | 422 | 29 | 1 | 47 | 29 | 4 | 1 | 10 | 4 | 21 | 6 | 6 | 4 | 39 | 5 | 68 | 35 | 10 | 5 | | | | |
| 3 | NIT- Bhopal | 127 | 54 | 181 | 26 | 7 | 31 | 27 | 1 | 4 | 6 | 1 | 10 | 3 | 2 | 0 | 32 | 8 | 41 | 30 | 3 | 4 | T | | | |
| 4 | NIT- Calicut | 171 | 435 | 606 | 44 | 12 | 85 | 89 | 6 | 3 | 28 | 8 | 63 | 51 | 11 | 9 | 72 | 20 | 148 | 140 | 17 | 12 | Target in non-faculty included promotion posts also, which is not included in the current achieved data. | | | |
| 5 | NIT-Durgapur | 39 | 106 | 145 | 0 | 0 | 0 | 0 | 0 | 0 | 0 | 0 | 0 | 0 | 0 | 0 | 0 | 0 | 0 | 0 | 0 | 0 | | | | |
| 6 | NIT- Hamirpur | 103 | 151 | 254 | 19 | 5 | 25 | 34 | 2 | 2 | 5 | 2 | 9 | 6 | 3 | 1 | 24 | 7 | 34 | 40 | 5 | 3 | | | | |
| 7 | NIT- Jaipur | 201 | 224 | 425 | 20 | 3 | 32 | 26 | 2 | 2 | 4 | 6 | 7 | 2 | 5 | 2 | 24 | 9 | 39 | 28 | 7 | 4 | | | | |
| 8 | NIT- Jalandhar | 188 | 95 | 283 | 28 | 9 | 41 | 43 | 3 | 2 | 9 | 3 | 13 | 12 | 5 | 1 | 37 | 12 | 54 | 55 | 8 | 3 | | | | |
| 9 | NIT- Jamshedpur | 110 | 18 | 128 | 13 | 8 | 24 | 8 | 1 | 1 | 1 | 7 | 1 | 0 | 2 | 0 | 14 | 15 | 25 | 8 | 3 | 1 | | | | |
| 10 | NIT-Kurukeshtra | | | 0 | | | | | | | | | | | | | 0 | 0 | 0 | 0 | 0 | 0 | | | | |
| 11 | NIT- Nagpur | 50 | 124 | 174 | 6 | 5 | 9 | 8 | 4 | 0 | 13 | 6 | 25 | 11 | 6 | 1 | 19 | 11 | 34 | 19 | 10 | 1 | | | | |
| 12 | NIT- Patna | 69 | 47 | 116 | 0 | 0 | 0 | 0 | 0 | 0 | 0 | 0 | 0 | 0 | 0 | 0 | 0 | 0 | 0 | 0 | 0 | 0 | | | | |
| 13 | NIT- Raipur | 67 | 74 | 141 | 4 | 6 | 13 | 11 | 2 | 0 | 4 | 2 | 10 | 4 | 5 | 5 | 8 | 8 | 23 | 15 | 7 | 5 | | | | |
| 14 | NIT-Rourkela | 244 | 147 | 391 | 26 | 5 | 43 | | 1 | 0 | 8 | 4 | 41 | 8 | 14 | | 34 | 9 | 84 | 8 | 15 | 1 | Non-Faculty: PwD-1 | (OBC-1) | | |
| 15 | NIT- Silchar | | | 0 | | | | | | | | | | | | | 0 | 0 | 0 | 0 | 0 | 0 | | | | |
| 16 | NIT- Srinagar | 0 | | 0 | 0 | 0 | 0 | 0 | 0 | 0 | | | | | | | 0 | 0 | 0 | 0 | 0 | 0 | Target is being project | cted as 0 till | appointment of re | gular Director |
| 17 | NIT- Surat | 67 | 125 | 192 | 19 | 4 | 30 | 26 | 0 | 2 | 18 | 7 | 28 | 22 | 3 | 5 | 37 | 11 | 58 | 48 | 3 | 7 | | | | |
| | | 107 | 90 | 197 | 24 | 8 | 39 | 28 | 1 | 3 | 6 | 3 | 25 | 23 | 1 | 1 | 30 | 11 | 64 | 51 | 2 | 4 | Faculty: 28 women of The total number of a Non-Faculty: Unreso 23 women across all | appointment erved (UR): | includes movem | |
| 18 | NIT- Surathkal | | | | | | | | | | | | | | | | | | | | | | Out of 90 candidates | , 02 candida | ites declined the | Offer and 01 ca |
| 19 | NIT- Tiruchirappalli | 156 | 77 | 233 | 45 | 10 | 85 | 84 | 3 | 4 | 8 | 4 | 18 | 20 | 4 | 1 | 53 | 14 | 103 | 104 | 7 | 5 | | | | |
| 20 | NIT-Warangal | 109 | 177 | 286 | 16 | 6 | 24 | 18 | 0 | 0 | 16 | 5 | 41 | 13 | 4 | 1 | 32 | 11 | 65 | 31 | 4 | 1 | 1 | | | |
| 21 | NIT- Arunachal Pradesh | 1 | 0 | 0 | 0 | 0 | 0 | 0 | 1 | 0 | 0 | 0 | 0 | 0 | 0 | 0 | 0 | 0 | 0 | 0 | 1 0 | 0 | | | | |
| 22 | NIT- Delhi | 0 | 0 | 0 | 0 | 0 | 0 | 0 | 0 | 0 | 0 | 0 | 0 | 0 | 0 | 0 | 0 | 0 | 0 | 0 | 0 | 0 | + | | | |
| | NIT-Goa | U | " | 0 | 0 | " | U | U | U | " | U | U | " | U | U | U | 0 | 0 | 0 | 0 | 0 | 0 | 1 | | | |
| 24 25 | NIT-Manipur | 15 | 8 | 23 | 0 | 0 | 0 | 0 | 0 | 0 | 0 | 1 | 0 | 0 | 0 | 0 | 0 | 1 | 0 | 0 | 0 | 0 | | | | |
| 26 | NIT-Meghalaya NIT- Mizoram | 13 | 0 | 0 | 0 | - | U | " | U | - | - | - | " | U | - | U | 0 | 0 | 0 | 0 | 0 | 0 | | | | |
| 27 | NIT- Mizoram | | | 0 | | | | | | | | | | | | | 0 | 0 | 0 | 0 | 0 | 0 | 1 | | | |
| 28 | NIT-Puducherry | 4 | 11 | 15 | 1 | 0 | 0 | 0 | 0 | 0 | 1 | 0 | 2 | 3 | 0 | 0 | 2 | 0 | 2 | 3 | 0 | 0 | | | | |
| 29 | NIT- Sikkim | 38 | 0 | 38 | 5 | 1 | 9 | 2 | 0 | 0 | 0 | 0 | 0 | 0 | 0 | 0 | 5 | 1 | 9 | 2 | 0 | 0 | | | | |
| 30 | NIT- Uttarakhand | 16 | 33 | 49 | 2 | 1 | 5 | 4 | 1 | 0 | 0 | 0 | 0 | 0 | 0 | 0 | 2 | 1 | 5 | 4 | 1 | 0 | | | | |
| 31 | NIT- Andhra Pradesh | | - | 0 | | | | - | - | | | | | - | - | | 0 | 0 | 0 | 0 | 0 | 0 | | | | |
| 20 | UECT CLU | | | | 44 | - | | 47 | _ | _ | _ | _ | <u> </u> | _ | _ | _ | 4.4 | - | - | 47 | _ | <u> </u> | | | | |

11 1 8 17 0 0 0 0 0 0 0 11 1 8 17 0 0

90

IIEST Shibpur

| | | | | | | | | | | | | | | | | | | | | | Duck | orma-2 | | |
|---------|-------------------------|--------------|------------------|--------------|-----------|---------|---------|----------|----------|----------|----------|----------|----------|----------|-----------|--------|----------|----------------|---------|---------|------|-----------|--|--|
| | | | | | | | | | | | | | | | | | | | | | PIOI | Offilia-2 | | |
| | | | | | | | | | | | | | | | | | | | _ | | | | | |
| cruit | ment under Mission I | Recruitment | from Septembe | er 2022 upto | 0 12.02.2 | 2024 un | der the | Institu | tions/ S | ubordii | nate/ Al | lied Off | tices/ A | dded Ins | stitutes/ | PSUs u | ınder ti | <u>ne Mini</u> | stry of | Educati | on: | | | |
| mac | of the Department: | | | | | | | | | | | | | | | | | | | | | | | |
| airie c | i the Department. | | | | | | | | | | | | | | | | | | | | | | | |
| | | | | | | | | | | | | | Achi | ieved | | | | | | | | | | |
| | | | Targets | | | | | | | | | (á | | .02.202 | 4) | | | | | | | | | |
| | Institutions/ | | | | | | Fac | ulty | | | | | | aculty | | | | | To | otal | | | | |
| | Subordinate/ Allied | | | | SC | ST | OBC | Wome | EWS | PwD | SC | ST | OBC | Wome | EWS | PwD | SC | ST | OBC | Wome | EWS | PwD | | |
| | Offices/ Added | - 1. | | m . 1 | | | | n | | | | | | n | | | | | | n | | | | |
| l. No. | Institutes/ PSUs | Faculty | Non-Faculty | Total | | | | | | | | | | | | | | | | | | | | |
| | Total | 2209 | 2478 | 4687 | 356 | 101 | 574 | 454 | 36 | 24 | 137 | 70 | 316 | 184 | 71 | 31 | 493 | 171 | 890 | 638 | 107 | 56 | | |
| | | | | | | | | | | | | | | | | | | | | | | | | |
| | | | | | | | | | | | | | | | | | | | | | | | | |
| | | chievemen | t (in %) | | | | | | | | | | | | | | | | | | | | | |
| | | cine veinem | C (III 70) | | | | | | | | | | | | | | | | | | | | | |
| is ce | rtified that no institu | ıtion/ Subor | dinate/ Allied (| Office/ Add | led Insti | tutes/ | PSII ha | s been i | nissed | out in t | he list | | | | | | | | | | | | | |
| | ., | | | -,, | | | | | | | | | | | | | | | | | | | | |
| | | | | | | | | | | | | | | | | | | | | | | | | |
| | | | | | | | | | | | | | | | | | | | | | | | | |

| | Recruitment under Mission | Recruitme | nt from 13.02.20 | 024 upto 30. | .06.2024 | under t | he Instit | utions/ S | ubordin | ate/ Allie | d Offices | s/ Added | Institut | es/ PSUs | under th | e Minist | try of Ed | ucation: | | | | | | |
|-----------|---|-----------------|---------------------|--------------|-----------|--------------|-----------|-----------|---------|------------|-----------|----------|----------|------------|----------|----------|-----------|----------|-----|-----------|-----|-----|--|--|
| | Name of the Department | | | | | | | | | | | | | | | | | | | | | | | |
| | Name of the Department: | | | | | | | | | | | | | | | | | | | | | | | |
| | | | | | | | | | | | | | Achi | eved | | | | | | | | | | |
| | | | Targets | | | | | | | | | (from | | 24 to 30.6 | .2024) | | | | | | | | | |
| | | | | | | | | ulty | | | | | | aculty | | | | | То | | | | | |
| Sl. No. | Institutions/ Subordinate/ Allied Offices/ Added Institutes/ PSUs | Faculty | Non-Faculty | Total | SC | ST | ОВС | Wome n | EWS | PwD | SC | ST | ОВС | Wome n | EWS | PwD | SC | ST | ОВС | Wome n | EWS | PwD | | |
| 1 | NIT- Agartala | 79 | 213 | 292 | 4 | 4 | 0 | 0 | 0 | 0 | 0 | 0 | 0 | 0 | 0 | 0 | 4 | 4 | 0 | 0 | 0 | 0 | | |
| 2 | NIT- Allahabad | 0 | 7 | 7 | 0 | 0 | 0 | 0 | 0 | 0 | 1 | 0 | 2 | 0 | 1 | 0 | 1 | 0 | 2 | 0 | 1 | 0 | | |
| 3 | NIT- Bhopal | 44 | 9 | 53 | 0 | 0 | 0 | 0 | 0 | 0 | 0 | 0 | 0 | 0 | 0 | 0 | 0 | 0 | 0 | 0 | 0 | 0 | | |
| 4 | NIT- Calicut | 0 | 76 | 76 | 0 | 0 | 0 | 0 | 0 | 0 | 9 | 2 | 19 | 11 | 2 | 1 | 9 | 2 | 19 | 11 | 2 | 1 | | |
| 5 | NIT-Durgapur | 43 | 0 | 43 | 0 | 0 | 0 | 0 | 0 | 0 | 0 | 0 | 0 | 0 | 0 | 0 | 0 | 0 | 0 | 0 | 0 | 0 | | |
| 6 | NIT- Hamirpur | 0 | 0 | 0 | 0 | 0 | 0 | 0 | 0 | 0 | 0 | 0 | 0 | 0 | 0 | 0 | 0 | 0 | 0 | 0 | 0 | 0 | | |
| 7 | NIT- Jaipur | 190 | 233 | 423 | 0 | 0 | 0 | 0 | 0 | 0 | 3 | 0 | 0 | 1 | 0 | 0 | 3 | 0 | 0 | 1 | 0 | 0 | | |
| 8 | NIT- Jalandhar | 0 | 0 | 0 | | | | | | | | | | | | | 0 | 0 | 0 | 0 | 0 | 0 | Recruitment for 57 No. of faculty posts already advertised is under process. | |
| 9 | NIT- Jamshedpur | 0 | 0 | 0 | | | | | 0 | 0 | 0 | 0 | | | 0 | 0 | 0 | 0 | 0 | 0 | 0 | 0 | Recruitment for 42 faculty positions and 1 non-teaching position has been advertised, and interviews are currently being conducted. | |
| 10 | NIT-Kurukeshtra | | | 0 | ľ | | - | Ů | | | | | , | - " | | | 0 | 0 | 0 | 0 | 0 | 0 | conducted. | |
| 11 | NIT- Nagpur | 0 | 0 | 0 | 0 | 0 | 0 | 0 | 0 | 0 | 0 | 0 | 0 | 0 | 0 | 0 | 0 | 0 | 0 | 0 | 0 | 0 | | |
| 12 | NIT- Patna | 69 | 47 | 116 | 2 | 2 | 8 | 4 | 2 | 0 | 4 | 3 | 6 | 0 | 2 | 1 | 6 | 5 | 14 | 4 | 4 | 1 | | |
| 13 | NIT- Raipur | 39 | 37 | 76 | 0 | 0 | 0 | 0 | 0 | 0 | 0 | 0 | 0 | 0 | 0 | 0 | 0 | 0 | 0 | 0 | 0 | 0 | | |
| 14 | NIT-Rourkela | 0 | 0 | 0 | 19 | 9 | 23 | 32 | 1 | 0 | 1 | 0 | 1 | 0 | 0 | 0 | 20 | 9 | 24 | 32 | 1 | 0 | Remarks: 133 Offer of Appointments were issued. | |
| 15 | NIT- Silchar | | | 0 | | | | | | | | | | | | | 0 | 0 | 0 | 0 | 0 | 0 | | |
| 16 | NIT- Srinagar | 0 | | 0 | 0 | 0 | 0 | 0 | 0 | 0 | | | | | | | 0 | 0 | 0 | 0 | 0 | 0 | Target is being projected as 0 till appointment of regular Director | |
| 17 | NIT- Surat | 0 | 0 | 0 | | | | | | | | | | | | | 0 | 0 | 0 | 0 | 0 | 0 | 01 UR employee has been promoted during May 2024 | |
| 18 | NIT- Surathkal | 0 | 0 | 0 | 0 | 0 | 0 | 0 | 0 | 0 | 0 | 0 | 0 | 0 | 0 | 0 | 0 | 0 | 0 | 0 | 0 | 0 | | |
| 19 | NIT- Tiruchirappalli | 0 | 0 | 0 | 0 | 0 | 0 | 0 | 0 | 0 | 1 | 0 | 1 | 0 | 0 | 0 | 1 | 0 | 1 | 0 | 0 | 0 | Appointed against target upto 12.02.2024 | |
| 20 | NIT-Warangal | 0 | 0 | 0 | 0 | 0 | 0 | 0 | 0 | 0 | 0 | 0 | 0 | 0 | 0 | 0 | 0 | 0 | 0 | 0 | 0 | 0 | | |
| 21 | NIT- Arunachal Pradesh | 0 | 0 | 0 | 0 | 0 | 0 | 0 | 0 | 0 | 0 | 0 | 0 | 0 | 0 | 0 | 0 | 0 | 0 | 0 | 0 | 0 | | |
| 22 | NIT- Delhi | | | 0 | | | | | | | | | | | | | 0 | 0 | 0 | 0 | 0 | 0 | | |
| 23 | NIT-Goa | 0 | 0 | 0 | 0 | 0 | 0 | 0 | 0 | 0 | 0 | 0 | 0 | 0 | 0 | 0 | 0 | 0 | 0 | 0 | 0 | 0 | | |
| 24 | NIT-Manipur | | | 0 | | | | | | | | | | | | | 0 | 0 | 0 | 0 | 0 | 0 | | |
| 25 | NIT-Meghalaya | 15 | 9 | 24 | 0 | 0 | 0 | 0 | 0 | 0 | 0 | 0 | 0 | 0 | 0 | 0 | 0 | 0 | 0 | 0 | 0 | 0 | | |
| 26 | NIT- Mizoram | | | 0 | | | | | | | | | | | | | 0 | 0 | 0 | 0 | 0 | 0 | | |
| 27 | NIT- Nagaland | | | 0 | | | | | | | | | | | | | 0 | 0 | 0 | 0 | 0 | 0 | | |
| 28 | NIT-Puducherry | 14 | 55 | 69 | 0 | 0 | 0 | 0 | 0 | 0 | 0 | 0 | 0 | 0 | 0 | 0 | 0 | 0 | 0 | 0 | 0 | 0 | The Advertisement for the Faculty & Non-Faculty posts has been released vide Advt. No. NITPY/01/2024/T-NT/0103202 4 Dated: 01.03.2024 and the recruitment process of the same is under process | |
| 29 | NIT- Sikkim | 0 | 0 | 0 | 0 | 0 | 0 | 0 | 0 | 0 | 0 | 0 | 0 | 0 | 0 | 0 | 0 | 0 | 0 | 0 | 0 | 0 | | |
| 30 | NIT- Uttarakhand | 0 | 0 | 0 | 0 | 0 | 0 | 0 | 0 | 0 | 0 | 0 | 0 | 0 | 0 | 0 | 0 | 0 | 0 | 0 | 0 | 0 | | |
| 31 | NIT- Andhra Pradesh | | | 0 | | | | | | | | | | | | | 0 | 0 | 0 | 0 | 0 | 0 | | |
| 32 | IIEST Shibpur | 50 | | 50 | 0 | 0 | 0 | 0 | 0 | 0 | 0 | 0 | 0 | 0 | 0 | 0 | 0 | 0 | 0 | 0 | 0 | 0 | | |
| | Total | 543 | 686 | 1229 | 25 | 15 | 31 | 36 | 3 | 0 | 19 | 5 | 29 | 12 | 5 | 2 | 44 | 20 | 60 | 48 | 8 | 2 | | |
| | Achieve | ment (in % |) | | | | | | | | | | | | | | | | | | | | | |
| t is cert | ified that no institution/ Subordinat | e/ Allied Offic | e/ Added Institutes | PSU has been | missed ou | t in the lis | t. | | | | | | | | | | | | | | | | | |
| | | | | | | | | | | | | | | | | | | | | | | | | |
| | | | | | | | | | | | | | | | | | | | | | | | | |
| | | | | | | | | | | | | | | | | | | | | | | | | |

Details of Sanctioned Strength/ Incumbency/ Vacancy Position in all Institutions/ Subordinate/ Al Details of Sanctioned Strength/ Incumbency/ Vacancy Position in all Institutions/ Subordinate/ Al Details of Sanctioned Strength/ Incumbency/ Vacancy Position in all Institutions/ Subordinate/ Al

| S.No. | Name of Institutions/ | | | | | Fa | culty | | | | | | | | | | ı | Non-F | aculty | / | | | | |
|-------|---------------------------------|-----|-------|-------|----------------|----|--------|--------|--------------------|----|-------|-----|------|-------|--------|--------------------|----|--------|--------|--------------------|-----|-----|-----|--------------------|
| | Subordinate/ Allied | Sar | ction | ed St | rength | To | tal In | positi | ion | , | Vacan | t | Sanc | tione | d Stre | ngth | To | tal In | positi | on | | Vac | ant | |
| | Office/ Aided Institute/ PSU | SC | ST | OBC | Minorit ies | SC | ST | ОВС | Min oriti es | SC | ST | ОВС | SC | ST | ОВС | Min oriti es | SC | ST | ОВС | Min oriti es | SC | ST | OBC | Min oriti es |
| 1 | NIT- Agartala | 31 | 15 | 58 | | 22 | 13 | 24 | | 9 | 2 | 34 | 32 | 42 | 26 | | 0 | 7 | 2 | | 32 | 35 | 24 | |
| 2 | NIT- Allahabad | 52 | 25 | 95 | - | 26 | 2 | 44 | - | 11 | 15 | 24 | 16 | 7 | 35 | - | 8 | 4 | 28 | - | 8 | 3 | 7 | - |
| 3 | NIT- Bhopal | 53 | 26 | 95 | | 30 | 9 | 52 | | 23 | 17 | 43 | 16 | 12 | 29 | | 24 | 3 | 17 | | -8 | 9 | 12 | |
| 4 | NIT- Calicut | 71 | 35 | 129 | 0 | 50 | 12 | 98 | 18 | 21 | 23 | 31 | 52 | 26 | 95 | 0 | 44 | 13 | 102 | 35 | 8 | 13 | -7 | 0 |
| 5 | NIT-Durgapur | | | | | | | | | | | | | | | | | | | | | | | |
| 6 | NIT- Hamirpur | 39 | 19 | 70 | - | 20 | 5 | 23 | - | 19 | 14 | 47 | 27 | 17 | 24 | - | 22 | 5 | 11 | - | 5 | 12 | 13 | - |
| 7 | NIT- Jaipur | 52 | 28 | 98 | - | 22 | 4 | 37 | 10 | 30 | 24 | 61 | 50 | 14 | 52 | - | 30 | 19 | 45 | 15 | 20 | -5 | 7 | - |
| 8 | NIT- Jalandhar | 53 | 25 | 100 | 0 | 28 | 6 | 39 | 29 | 25 | 19 | 61 | 35 | 10 | 32 | 0 | 54 | 3 | 18 | 15 | -19 | 7 | 14 | 0 |
| 9 | NIT- Jamshedpur | 23 | 10 | 44 | 0 | 12 | 7 | 29 | 2 | 11 | 3 | 15 | 23 | 17 | 12 | 0 | 29 | 20 | 56 | 4 | -6 | -3 | -44 | 0 |
| 10 | NIT-Kurukeshtra | | | | | | | | | | | | | | | | | | | | | | | |
| 11 | NIT- Nagpur | 50 | 24 | 90 | - | 32 | 10 | 48 | - | 18 | 14 | 42 | 21 | 8 | 39 | - | 20 | 6 | 24 | - | 1 | 2 | 15 | - |
| 12 | NIT- Patna | 36 | 17 | 67 | 0 | 31 | 9 | 54 | 0 | 5 | 8 | 13 | 39 | 18 | 74 | 0 | 19 | 5 | 47 | 0 | 20 | 13 | 27 | 0 |
| 13 | NIT- Raipur | 35 | 16 | 59 | 0 | 28 | 13 | 48 | 8 | 7 | 3 | 11 | 30 | 8 | 31 | 0 | 16 | 13 | 34 | 2 | 14 | -5 | -3 | 0 |
| 14 | NIT-Rourkela | | | | | | | | | | | | | | | | | | | | | | | |
| 15 | NIT- Silchar | | | | | | | | | | | | | | | | | | | | | | | |
| 16 | NIT- Srinagar | 43 | 21 | 82 | - | 16 | 1 | 23 | 105 | 27 | 20 | 59 | 20 | 4 | 22 | - | 2 | 1 | 7 | 155 | 18 | 3 | 15 | - |
| 17 | NIT- Surat | 44 | 22 | 78 | | 22 | 6 | 42 | | 22 | 16 | 36 | 24 | 6 | 28 | | 21 | 14 | 19 | | 3 | 0 | 9 | |
| 18 | NIT- Surathkal | | | | | | | | | | | | | | | | | | | | | | | |
| 19 | NIT- Tiruchirappalli | 58 | 28 | 105 | 0 | 40 | 11 | 65 | 20 | 6 | 4 | 11 | 46 | 13 | 37 | 0 | 42 | 12 | 35 | 48 | 4 | 1 | 2 | 0 |
| 20 | NIT-Warangal | 63 | 31 | 113 | 0 | 47 | 15 | 75 | 0 | 16 | 16 | 38 | 42 | 16 | 41 | 0 | 35 | 11 | 37 | 0 | 7 | 5 | 4 | 0 |
| 21 | NIT- Arunachal Pradesh | 3 | 9 | 6 | 0 | 1 | 9 | 4 | 0 | 2 | 0 | 2 | 4 | 8 | 6 | 0 | 4 | 8 | 5 | 0 | 0 | 0 | 1 | 0 |
| 22 | NIT- Delhi | | | | | | | | | | | | | | | | | | | | | | | |
| 23 | NIT-Goa | 8 | 4 | 15 | 0 | 5 | 0 | 9 | 0 | 3 | 4 | 6 | 3 | 0 | 8 | 0 | 4 | 4 | 10 | 1 | 0 | 0 | 0 | 0 |
| 24 | NIT-Manipur | | | | | | | | | | | | | | | | | | | | | | | |

| | | | | | | | | | | | | | | | - | | |
|----------------|----------------------------|-----------|------|----------|---------|----------|---------------|----------------|--------|-------|--------|--|--|--|---|--|--|
| | | | | | | | | | | | | | | | | | |
| <u>Details</u> | of Sanctioned Strength/ In | cumbency/ | Vaca | ncy Posi | tion ir | n all I | nstitu | itions/ | / Subo | rdina | te/ Al | | | | | | |
| <u>Details</u> | of Sanctioned Strength/ In | cumbency/ | Vaca | ncy Posi | tion ir | ı all lı | nstitu | itions/ | / Subo | rdina | te/ Al | | | | | | |
| Details | of Sanctioned Strength/ In | cumbency/ | Vaca | ncy Posi | tion ir | ı all lı | <u>nstitu</u> | <u>itions/</u> | / Subo | rdina | te/ Al | | | | | | |
| | | | | | | | | | | | | | | | | | |

| S.No. | Name of Institutions/ | | | | | Fa | culty | | | | | | | | | | 1 | lon-F | aculty | / | | | | |
|-------|---------------------------------|-----|-------|--------|----------------|-----|--------|--------|--------------------|-----|-------|-----|------|-------|--------|--------------------|-----|--------|--------|--------------------|-----|-----|-----|--------------------|
| | Subordinate/ Allied | San | ction | ed Sti | rength | Tot | tal In | positi | ion | , | Vacan | t | Sanc | tione | d Stre | ngth | Tot | tal In | positi | on | | Vac | ant | |
| | Office/ Aided Institute/ PSU | SC | ST | ОВС | Minorit ies | SC | ST | ОВС | Min oriti es | SC | ST | ОВС | SC | ST | ОВС | Min oriti es | SC | ST | ОВС | Min oriti es | SC | ST | ОВС | Min oriti es |
| 25 | NIT-Meghalaya | 11 | 5 | 21 | 0 | 7 | 3 | 15 | 0 | 4 | 2 | 6 | 6 | 20 | 10 | 0 | 2 | 20 | 5 | 0 | 4 | 0 | 5 | |
| 26 | NIT- Mizoram | | | | | | | | | | | | | | | | | | | | | | | |
| 27 | NIT- Nagaland | | | | | | | | | | | | | | | | | | | | | | | |
| 28 | NIT-Puducherry | 14 | 6 | 25 | 0 | 8 | 2 | 16 | 7 | 6 | 4 | 9 | 8 | 2 | 22 | 0 | 1 | 0 | 6 | 1 | 7 | 2 | 16 | 0 |
| 29 | NIT- Sikkim | 3 | 1 | 9 | 0 | 5 | 1 | 9 | 2 | -2 | 0 | 0 | | | | | | | | | | | | |
| 30 | NIT- Uttarakhand | 12 | 6 | 23 | 0 | 1 | 1 | 14 | 2 | 8 | 2 | 5 | 10 | 10 | 19 | 0 | 5 | 1 | 10 | 5 | 5 | 1 | 4 | 0 |
| 31 | NIT- Andhra Pradesh | | | | | | | | | | | | | | | | | | | | | | | |
| 32 | IIEST Shibpur | | | | | | | | | | | | | | | | | | | | | | | |
| | Total | 754 | 373 | 1382 | 0 | 453 | 139 | 768 | 203 | 271 | 210 | 554 | 504 | 258 | 642 | 0 | 382 | 169 | 518 | 281 | 123 | 93 | 121 | 0 |

It is certified that no institution/ Subordinate/ Allied Office/ Added Institutes/ PSU has been missed out in the list.

Note: For KVS/NVS/NCTE/CBSE etc., specific information w.r.t. Tamil Nadu is required for Minister's briefing/Note for Supplementary.

| | | STUDI | ENTS DRO | UPOUT | | | | |
|-----------|--------------------------|----------------------------|----------|-------|------|-------|-----|-------|
| | | Years | | | Cate | egory | | |
| S. No. | Name of the Institute | , Guil | General | SC | ST | OBC | EWS | Total |
| | | 2018 | 29 | 6 | 6 | 7 | 0 | 48 |
| | | 2018 | 29 | 5 | 14 | 10 | 0 | 49 |
| | | | 9 | 2 | 4 | 3 | 0 | 18 |
| | | 2020 | 22 | 9 | 6 | 9 | 1 | 47 |
| | | 2021 | | | - | | | |
| 1 | Agartala | 2022 | 5 | 6 | 2 | 5 | 4 | 22 |
| | | 2023 | 16 | 9 | 6 | 9 | 5 | 45 |
| | | 2024 | 11 | 5 | 4 | 6 | 3 | 29 |
| | | 2025 (as on 25.03.2025) | 4 | 1 | 3 | 2 | 0 | 10 |
| | | 2018 | 8 | 6 | 0 | 15 | 0 | 29 |
| | | 2019 | 38 | 4 | 1 | 17 | 0 | 60 |
| | | 2020 | 33 | 9 | 0 | 18 | 7 | 67 |
| | | 2021 | 20 | 7 | 3 | 7 | 4 | 41 |
| 2 | Allahabad | 2022 | 16 | 5 | 2 | 0 | 0 | 23 |
| _ | Ananabaa | 2023 | 0 | 0 | 0 | 0 | 0 | 0 |
| | | | | | | | _ | 0 |
| | | 2024 | 0 | 0 | 0 | 0 | 0 | |
| | | 2025 (as on 25.03.2025) | 0 | 0 | 0 | 0 | 0 | 0 |
| | | (43 011 23.03.2023) | | | | | | |
| | | 2018 | 20 | 9 | 6 | 14 | 0 | 49 |
| | | 2019 | 24 | 14 | 9 | 18 | 3 | 68 |
| | | 2020 | 22 | 6 | 4 | 16 | 5 | 53 |
| | | 2021 | 20 | 13 | 1 | 11 | 5 | 50 |
| 3 | Bhopal | 2022 | 14 | 6 | 2 | 8 | 0 | 30 |
| | | 2023 | 15 | 5 | 3 | 7 | 1 | 31 |
| | | 2024 | 15 | 5 | 3 | 7 | 2 | 32 |
| | | 2025 (as on 25.03.2025) | 19 | 2 | 0 | 3 | 2 | 26 |
| | | | | 40 | 40 | | _ | 22 |
| | | 2018 | 29 | 12 | 18 | 23 | 0 | 82 |
| | | 2019 | 39 | 12 | 12 | 19 | 0 | 82 |
| | | 2020 | 13 | 3 | 5 | 11 | 0 | 32 |
| | | 2021 | 10 | 8 | 1 | 6 | 0 | 25 |
| 4 | Calicut | 2022 | 14 | 7 | 6 | 10 | 1 | 38 |
| | | 2023 | 26 | 7 | 3 | 4 | 3 | 43 |
| | | 2024 | 21 | 8 | 8 | 13 | 3 | 53 |
| | | 2025 (as on 25.03.2025) | 0 | 0 | 0 | 0 | 0 | 0 |
| | | 2018 | 11 | 3 | 2 | 7 | 0 | 23 |

| | | 2019 | 10 | 2 | 2 | 8 | 0 | 22 |
|---|------------|----------------------------|-----|----|----|----|----|-----|
| | | 2019 | 16 | 1 | 1 | 10 | 0 | 28 |
| | | 2021 | 14 | 3 | 3 | 7 | 0 | 27 |
| 5 | Durgapur | 2021 | 16 | 3 | 3 | 10 | 1 | 33 |
| , | Durgapur | 2022 | 11 | 7 | 7 | 13 | 5 | 43 |
| | | | 16 | 3 | 3 | 10 | 4 | 36 |
| | | 2024 2025 | 19 | 3 | 2 | 9 | 5 | 38 |
| | | (as on 25.03.2025) | 19 | 3 | | 9 | 5 | 30 |
| | | | 1 | 1 | 1 | 1 | | 1 |
| | | 2018 | 29 | 7 | 2 | 10 | 4 | 52 |
| | | 2019 | 17 | 7 | 4 | 2 | 2 | 32 |
| | | 2020 | 27 | 10 | 2 | 6 | 3 | 48 |
| | | 2021 | 16 | 4 | 1 | 6 | 0 | 27 |
| 6 | Hamirpur | 2022 | 14 | 7 | 2 | 3 | 2 | 28 |
| | | 2023 | 18 | 3 | 2 | 7 | 8 | 38 |
| | | 2024 | 9 | 4 | 2 | 4 | 1 | 20 |
| | | 2025 | | | | | | 0 |
| | | (as on 25.03.2025) | | | | | | |
| | | 2018 | 64 | 31 | 7 | 47 | 0 | 149 |
| | | 2019 | 68 | 41 | 18 | 41 | 2 | 170 |
| | | 2020 | 74 | 27 | 13 | 45 | 13 | 172 |
| | | 2021 | 109 | 26 | 16 | 42 | 17 | 210 |
| 7 | Jaipur | 2022 | 129 | 47 | 17 | 72 | 14 | 279 |
| | - | 2023 | 43 | 18 | 9 | 14 | 2 | 86 |
| | | 2024 | 25 | 7 | 2 | 11 | 1 | 46 |
| | | 2025 | | | | | | 0 |
| | | (as on 25.03.2025) | | | | | | |
| | | 2018 | 33 | 4 | 3 | 11 | 0 | 51 |
| | | 2019 | 10 | 6 | 5 | 7 | 2 | 30 |
| | | 2020 | 35 | 13 | 5 | 15 | 4 | 72 |
| | | 2021 | 39 | 18 | 6 | 16 | 6 | 85 |
| 8 | Jalandhar | 2022 | 11 | 7 | 2 | 5 | 1 | 26 |
| _ | | 2023 | 16 | 6 | 2 | 8 | 3 | 35 |
| | | 2024 | 20 | 13 | 4 | 10 | 2 | 49 |
| | | 2025 | 4 | 1 | 1 | 1 | 1 | 8 |
| | | (as on 25.03.2025) | | | _ | _ | _ | |
| | | 2040 | 10 | | | | | 0.5 |
| | | 2018 | 16 | 0 | 0 | 4 | 0 | 25 |
| | | 2019 | 6 | | | 3 | 0 | 9 |
| | | 2020 | 1 | 0 | 0 | 1 | 0 | 2 |
| | | 2021 | 13 | 1 | 3 | 5 | 0 | 22 |
| 9 | Jamshedpur | 2022 | 10 | 2 | 3 | 7 | 3 | 25 |
| | | 2023 | 12 | 1 | 1 | 1 | 2 | 17 |
| | | 2024 | 9 | 8 | 2 | 2 | 1 | 22 |
| | | 2025 (as on 25.03.2025) | 4 | 0 | 0 | 2 | 0 | 6 |
| | | 2018 | 17 | 7 | 3 | 13 | 0 | 40 |
| | | 2010 | | | | | | |

| | | 2019 | 30 | 9 | 1 | 18 | 2 | 60 |
|----|-------------|----------------------------|----|----|----|----|----|-----|
| | | 2020 | 59 | 22 | 3 | 29 | 13 | 126 |
| | | 2021 | 75 | 17 | 5 | 23 | 10 | 130 |
| 10 | Kurukshetra | 2022 | 41 | 9 | 2 | 18 | 7 | 77 |
| | | 2023 | 26 | 2 | 2 | 11 | 4 | 19 |
| | | 2024 | 30 | 8 | 3 | 25 | 9 | 75 |
| | | 2025 | 0 | 0 | 0 | 0 | 1 | 1 |
| | | (as on 25.03.2025) | | | | | _ | _ |
| | | 2018 | 2 | 21 | 9 | 38 | 0 | 70 |
| | | 2019 | 1 | 22 | 4 | 24 | 0 | 51 |
| | | 2020 | 36 | 15 | 8 | 29 | 9 | 97 |
| | | 2021 | 35 | 8 | 8 | 20 | 3 | 74 |
| 11 | Nagpur | 2022 | 63 | 21 | 6 | 34 | 0 | 124 |
| | | 2023 | 76 | 14 | 7 | 21 | 1 | 119 |
| | | 2024 | 30 | 14 | 4 | 27 | 1 | 76 |
| | | 2025 | 6 | 2 | 2 | 9 | 0 | 19 |
| | | (as on 25.03.2025) | | | | | | |
| | | 2018 | 18 | 7 | 4 | 6 | 0 | 35 |
| | | 2019 | 11 | 3 | 1 | 8 | 5 | 28 |
| | | 2020 | 10 | 4 | 1 | 0 | 1 | 16 |
| | | 2021 | 12 | 6 | 1 | 12 | 1 | 32 |
| 12 | Patna | 2022 | 2 | 4 | 0 | 0 | 1 | 7 |
| | | 2023 | 8 | 1 | 2 | 2 | 3 | 16 |
| | | 2024 | 3 | 2 | 0 | 5 | 0 | 10 |
| | | 2025 | | | | | | 4 |
| | | (as on 25.03.2025) | 1 | 2 | 0 | 1 | 0 | |
| | | 2018 | 30 | 8 | 10 | 14 | 0 | 62 |
| | | 2019 | 19 | 8 | 4 | 11 | 1 | 43 |
| | | 2020 | 35 | 7 | 3 | 19 | 10 | 74 |
| | | 2021 | 5 | 2 | 3 | 3 | 2 | 15 |
| 13 | Raipur | 2022 | 13 | 5 | 3 | 12 | 3 | 36 |
| | | 2023 | 18 | 9 | 4 | 11 | 4 | 46 |
| | | 2024 | 13 | 8 | 3 | 12 | 0 | 36 |
| | | 2025 (as on 25.03.2025) | 31 | 12 | 4 | 13 | 3 | 63 |
| | | (45 5 25.05.2025) | | | | | | |
| | | 2018 | 49 | 25 | 6 | 18 | 0 | 98 |
| | | 2019 | 60 | 35 | 17 | 46 | 3 | 161 |
| | | 2020 | 40 | 8 | 5 | 37 | 7 | 97 |
| | | 2021 | 55 | 14 | 4 | 32 | 6 | 111 |
| 14 | Rourkela | 2022 | 45 | 15 | 3 | 29 | 10 | 102 |
| | | 2023 | 38 | 14 | 6 | 28 | 10 | 96 |
| | | 2024 | 27 | 14 | 7 | 15 | 4 | 67 |
| | | 2025 | 6 | 0 | 0 | 2 | 3 | 11 |
| | | (as on 25.03.2025) | | | | | | |
| | | 2018 | 31 | 11 | 5 | 6 | 0 | 53 |
| | | 2019 | 26 | 7 | 5 | 7 | 0 | 45 |

| | | 2020 | 48 | 12 | 9 | 14 | 2 | 85 |
|----|-----------------|----------------------------|-----|----|----|----|----|-----|
| | | 2021 | 39 | 11 | 4 | 20 | 1 | 75 |
| 15 | Silchar | 2022 | 42 | 7 | 5 | 26 | 7 | 87 |
| | | 2023 | 5 | 1 | 1 | 4 | 0 | 11 |
| | | 2024 | 2 | 5 | 1 | 1 | 2 | 11 |
| | | 2025 | 4 | 7 | 1 | 1 | 0 | 13 |
| | | (as on 25.03.2025) | | | | | | |
| | | | | | | | | |
| | | 2018 | 54 | 11 | 6 | 29 | 0 | 100 |
| | | 2019 | 29 | 4 | 3 | 6 | 5 | 47 |
| | | 2020 | 45 | 3 | 3 | 8 | 7 | 66 |
| | | 2021 | 29 | 7 | 8 | 9 | 5 | 58 |
| 16 | Srinagar | 2022 | 7 | 1 | 2 | 3 | 1 | 14 |
| | | 2023 | 20 | 3 | 4 | 7 | 1 | 35 |
| | | 2024 | 46 | 6 | 7 | 11 | 11 | 81 |
| | | 2025 (as on 25.03.2025) | 1 | 0 | 2 | 1 | 2 | 6 |
| | | 2018 | 38 | 15 | 10 | 18 | 0 | 81 |
| | | 2019 | 26 | 21 | 4 | 11 | 1 | 63 |
| | | 2020 | 66 | 14 | 7 | 13 | 8 | 108 |
| | | 2021 | 30 | 17 | 5 | 14 | 7 | 73 |
| 17 | Surat | 2022 | 21 | 9 | 6 | 7 | 3 | 46 |
| | | 2023 | 12 | 6 | 2 | 11 | 8 | 39 |
| | | 2023 | 22 | 6 | 1 | 3 | 5 | 37 |
| | | 2024 | 0 | 1 | 1 | 1 | 0 | 3 |
| | | (as on 25.03.2025) | | 1 | 1 | 1 | | 3 |
| | | (43 011 23:03:2023) | | | | | | |
| | | 2018 | 32 | 6 | 4 | 9 | 0 | 51 |
| | | 2019 | 19 | 4 | 3 | 3 | 1 | 30 |
| | | 2020 | 37 | 6 | 8 | 12 | 3 | 66 |
| | | 2021 | 39 | 8 | 11 | 10 | 1 | 69 |
| 18 | Surathkal | 2022 | 21 | 9 | 1 | 7 | 0 | 38 |
| | | 2023 | 9 | 3 | 2 | 2 | 0 | 16 |
| | | 2024 | 8 | 5 | 1 | 0 | 1 | 15 |
| | | 2025 (as on 25.03.2025) | 3 | 0 | 0 | 0 | 1 | 4 |
| | | | | | | | | |
| | | 2018 | 20 | 6 | 2 | 25 | 0 | 53 |
| | | 2019 | 24 | 6 | 1 | 20 | 3 | 54 |
| | | 2020 | 22 | 6 | 1 | 19 | 12 | 60 |
| | | 2021 | 20 | 16 | 3 | 18 | 3 | 60 |
| 19 | Tiruchirrapplli | 2022 | 9 | 5 | 2 | 17 | 4 | 37 |
| | | 2023 | 0 | 8 | 3 | 0 | 4 | 15 |
| | | 2024 | 4 | 0 | 1 | 0 | 2 | 7 |
| | | 2025 (as on 25.03.2025) | 0 | 0 | 0 | 0 | 0 | 0 |
| | | | . · | | | | | |
| | | 2018 | 9 | 4 | 2 | 1 | 0 | 16 |
| | | 2019 | 4 | 4 | 2 | 4 | 1 | 15 |
| | | 2020 | 8 | 4 | 2 | 2 | 2 | 18 |

| 20 Warangal 2022 3 0 2 2 0 0 | | | | | | | , | | |
|---|----|----------|---------------------|----|----|----|----|---|----|
| 2023 23 17 11 21 5 7 7 2025 6 6 7 7 7 7 7 7 7 7 | | | 2021 | 4 | 1 | 0 | 1 | 1 | 7 |
| 2024 9 | 20 | Warangal | 2022 | 3 | 0 | 2 | 2 | 0 | 7 |
| 21 | | | 2023 | 23 | 17 | 11 | 21 | 5 | 77 |
| 21 Arunachal Pradesh | | | 2024 | 9 | 11 | 10 | 12 | 4 | 46 |
| 21 Arunachal Pradesh 2019 | | | | 0 | 0 | 0 | 0 | 0 | 0 |
| 21 | | | 2019 | 0 | 0 | 2 | 3 | 0 | 5 |
| 2020 | | | | | | | | | 7 |
| 2021 | | | | | | | | | 32 |
| 21 | | | | | | | | | 26 |
| 2023 | 21 | | | | - | | | | 20 |
| 2024 | 21 | Pradesh | | | - | | | | 3 |
| 2025 | | | | | | | | | |
| 22 Delhi | | | | | | | | | 3 |
| 22 Pelhi | | | | 0 | 0 | 1 | 0 | 0 | 1 |
| 22 Pelhi | Ţ | | 2018 | 9 | 2 | 1 | 4 | n | 16 |
| 22 Delhi 2020 | | | | | | | | | 9 |
| 22 Delhi | | | | | | | | - | 9 |
| 22 Delhi | | | | | | | | | 37 |
| 2023 | 22 | Delhi | | | | | | | 7 |
| 2024 0 1 0 0 0 1 2025 | | Delliii | | | | | | | 7 |
| 2025 (as on 25.03.2025) 2018 2019 6 0 0 0 0 0 0 0 0 0 0 0 0 0 0 0 0 0 0 | | | | | | | | | 2 |
| Cas on 25.03.2025) Cas on 25.03.2025) Cas on 25.03.2025 Cas on | | | | | | | | | |
| 23 Goa Goa 2019 6 0 2 4 0 1 2020 1 1 1 0 1 0 3 2021 10 1 1 3 0 1 2022 7 0 1 1 1 2 1 2023 4 3 0 6 0 1 2024 6 2 1 6 1 1 2025 (as on 25.03.2025) 2018 1 1 0 1 0 1 0 3 2019 2019 2 0 1 2 0 3 2020 3 0 0 3 0 6 2021 4 0 0 0 2 0 6 2021 4 0 0 0 2 0 6 2022 3 1 0 0 0 0 0 0 6 2023 1 0 0 0 0 0 0 0 0 0 0 0 0 0 0 0 0 0 0 | | | | Z | U | U | U | U | 2 |
| 23 Goa Goa 2019 6 0 2 4 0 1 2020 1 1 1 0 1 0 3 2021 10 1 1 3 0 1 2022 7 0 1 1 1 2 1 2023 4 3 0 6 0 1 2024 6 2 1 6 1 1 2025 (as on 25.03.2025) 2018 1 1 0 1 0 1 0 3 2019 2019 2 0 1 2 0 3 2020 3 0 0 3 0 6 2021 4 0 0 0 2 0 6 2021 4 0 0 0 2 0 6 2022 3 1 0 0 0 0 0 0 6 2023 1 0 0 0 0 0 0 0 0 0 0 0 0 0 0 0 0 0 0 | | | 2018 | 2 | 1 | 1 | 0 | 0 | 4 |
| 23 Goa 2020 1 1 1 0 1 0 3 3 0 1 2 1 2 1 2 1 2 1 2 1 2 1 2 1 2 1 2 1 | | | | | | | | | 12 |
| 23 Goa 2021 10 1 1 3 0 1 2 1 2 1 2 1 2 2 2 2 2 2 2 2 2 2 2 2 | | | | | - | | | | 3 |
| 23 Goa 2022 7 0 1 1 2 1 2 1 2 1 2 2 2 2 2 2 2 2 2 2 2 | | | | | | | | | 15 |
| 2023 | 23 | Goa | | | | | | | 11 |
| 2024 6 2 1 6 1 1 2025 (as on 25.03.2025) 2018 1 1 0 1 0 3 2019 2 0 1 2 0 9 2020 3 0 0 3 0 6 2021 4 0 0 0 2 0 6 2023 1 0 0 0 0 0 0 0 2024 0 0 0 0 0 0 0 0 2025 0 0 0 0 0 0 0 0 | | | | | | | | | 13 |
| 2025 (as on 25.03.2025) 2018 | | | | | | | | | 16 |
| 2018 1 1 0 1 0 3 2019 2 0 1 2 0 9 2020 3 0 0 3 0 0 3 2021 4 0 0 2 0 0 2 2022 3 1 0 2 0 0 3 2023 1 0 0 0 0 0 0 0 0 0 0 0 0 0 0 0 0 0 0 | | | 2025 | | | | | | 2 |
| 24 Manipur 2019 2 0 1 2 0 9 2020 3 0 0 3 0 0 2021 4 0 0 0 2 0 6 2022 3 1 0 2 0 6 2023 1 0 0 0 0 0 2024 0 0 0 0 0 0 0 2025 0 0 0 0 0 0 0 | | | (43 011 23.03.2023) | | | | | | |
| 24 Manipur 2020 3 0 0 3 0 0 0 2 0 0 0 0 0 0 0 0 0 | | | 2018 | 1 | 1 | 0 | 1 | 0 | 3 |
| 24 Manipur 2021 4 0 0 2 0 6 2 2 2 2 2 2 2 2 2 2 2 2 2 2 2 | | | 2019 | 2 | 0 | 1 | 2 | 0 | 5 |
| Manipur 2022 3 1 0 2 0 0 2023 1 0 0 0 0 0 0 2024 0 0 0 0 0 0 0 2025 0 0 0 0 0 0 0 | | | 2020 | 3 | 0 | 0 | 3 | 0 | 6 |
| 2023 1 0 0 0 0 2024 0 0 0 0 0 0 2025 0 0 0 0 0 0 0 | | | 2021 | 4 | 0 | 0 | 2 | 0 | 6 |
| 2024 0 0 0 0 0 2025 0 0 0 0 0 0 | 24 | Manipur | 2022 | 3 | 1 | 0 | 2 | 0 | 6 |
| 2025 0 0 0 0 0 | | | 2023 | 1 | 0 | 0 | 0 | 0 | 1 |
| | | | 2024 | 0 | 0 | 0 | 0 | 0 | 0 |
| | | | | 0 | 0 | 0 | 0 | 0 | 0 |
| 2018 18 10 14 4 0 4 | | | 2018 | 18 | 10 | 14 | 4 | 0 | 46 |
| | | | | | | | | | 38 |
| | | | | | | | | | 20 |
| | | | | | ļ | | | | 16 |

| 25 | Meghalaya | 2022 | 21 | 2 | 9 | 9 | 0 | 41 |
|----|-------------|----------------------------|--------|---|----|--------|---|----------|
| 23 | Megrialaya | 2022 | | | | | | |
| | | 2023 | 8 | 0 | 6 | 1 | 2 | 17 |
| | | 2024 | 2 | 3 | 14 | 5 | 3 | 27 |
| | | 2025 (as on 25.03.2025) | 2 | 2 | 7 | 2 | 0 | 13 |
| | | (43 011 23.03.2023) | | | | | | |
| | | 2018 | 2 | 6 | 4 | 1 | 0 | 13 |
| | | 2019 | 1 | 1 | 7 | 5 | 0 | 14 |
| | | 2020 | 9 | 1 | 6 | 4 | 0 | 20 |
| | | 2021 | 11 | 3 | 3 | 2 | 0 | 19 |
| 26 | Mizoram | 2022 | 21 | 9 | 8 | 9 | 0 | 47 |
| | | 2023 | 4 | 2 | 0 | 2 | 0 | 8 |
| | | 2024 | 0 | 0 | 1 | 0 | 0 | 1 |
| | | 2025 | 0 | 0 | 0 | 0 | 0 | 0 |
| | | (as on 25.03.2025) | | | | | | |
| | | | | | | | | |
| | | 2018 | 2 | 2 | 4 | 5 | 0 | 13 |
| | | 2019 | 1 | 2 | 0 | 0 | 1 | 4 |
| | | 2020 | 1 | 0 | 0 | 1 | 0 | 2 |
| | | 2021 | 0 | 0 | 2 | 3 | 0 | 5 |
| 27 | Nagaland | 2022 | 2 | 0 | 4 | 1 | 0 | 7 |
| | | 2023 | 7 | 1 | 4 | 4 | 0 | 16 |
| | | 2024 | 1 | 1 | 0 | 0 | 0 | 2 |
| | | 2025 (as on 25.03.2025) | 1 | 0 | 0 | 0 | 0 | 1 |
| | | (as on 25.05.2025) | | | | | | |
| | | 2018 | 11 | 0 | 1 | 0 | 0 | 12 |
| | | 2019 | 1 | 0 | 0 | 1 | 0 | 2 |
| | | 2020 | 4 | 1 | 0 | 1 | 0 | 6 |
| | | 2021 | 9 | 0 | 0 | 6 | 1 | 16 |
| 28 | Puducherry | 2022 | 5 | 1 | 0 | 5 | 0 | 11 |
| | | 2023 | 1 | 3 | 0 | 4 | 0 | 8 |
| | | 2024 | 4 | 6 | 0 | 5 | 1 | 16 |
| | | 2025 | 0 | 1 | 0 | 1 | 0 | 2 |
| | | (as on 25.03.2025) | | | | | | |
| | | 2040 | 7 | 6 | 2 | F | | 20 |
| | | 2018 | 4 | 6 | 2 | 5 2 | 0 | 20 14 |
| | | 2019 | | | | | 0 | |
| | | 2020 2021 | 5 7 | 3 | 2 | 3 4 | 0 | 10 16 |
| 29 | Sikkim | | 9 | 7 | 3 | 2 | 0 | 21 |
| 23 | JIRRIII | 2022 | 2 | 6 | 3 | 3 | 0 | 14 |
| | | 2023 | 9 | 2 | 0 | 1 | 0 | 12 |
| | | 2024 | 1 | 0 | 1 | 2 | 0 | 4 |
| | | (as on 25.03.2025) | | | _ | | | • |
| | | | | | | | | |
| | | 2018 | 9 | 1 | 1 | 2 | 0 | 13 |
| | | 2019 | 6 | 0 | 2 | 1 | 2 | 11 |
| | | 2020 | 10 | 2 | 2 | 8 | 1 | 23 |
| | | 2021 | 14 | 2 | 1 | 7 | 1 | 25 |
| 30 | Uttarakhand | 2022 | 4 | 3 | 1 | 1 | 1 | 10 |
| | ı | | | 1 | · | | · | · |

| | İ | | 1 | T | I | | 1 | I |
|----|----------------|------------------------------|--------------------------|-------------------|-------------------|-------------------|----------------|----------------------|
| | | 2023 | 1 | 3 | 2 | 1 | 0 | 7 |
| | | 2024 | 7 | 7 | 2 | 1 | 3 | 20 |
| | | 2025 | 1 | 0 | 0 | 0 | 0 | 1 |
| | | (as on 25.03.2025) | | | | | | |
| | <u> </u> | 2010 | 6 | | 1 | 9 | 0 | 10 |
| | | 2018 | | 3 | 1 | - | - | 19 |
| | | 2019 | 4 | 2 | 1 | 2 | 0 | 9 |
| | | 2020 | 6 | 1 | 2 | 2 | 0 | 11 |
| | Andhara | 2021 | 3 | 1 | 0 | 4 | 1 | 9 |
| 31 | Pradesh | 2022 | 6 | 2 | 3 | 3 | 0 | 14 |
| | | 2023 | 36 | 15 | 11 | 20 | 0 | 82 |
| | | 2024 | 5 | 1 | 1 | 1 | 0 | 8 |
| | | 2025 | 1 | 0 | 0 | 0 | 0 | 1 |
| | | (as on 25.03.2025) | | | | | | |
| | | 2018 | 10 | 4 | 0 | 18 | 0 | 32 |
| | | | 11 | - | 2 | | 6 | |
| | | 2019 | | 12 | | 17 | _ | 48 |
| | | 2020 | 13 | 2 | 1 | 2 | 2 | 20 |
| 22 | UECT Chihmus | 2021 | 23 | 5 | 3 | 6 | 2 | 39 |
| 32 | IIEST- Shibpur | 2022 | 13 | 1 | 2 | 0 | 2 | 18 |
| | | 2023 | 13 | 1 | 2 | 14 | 2 | 32 |
| | | 2024 | 8 | 5 | 2 | 9 | 3 | 27 |
| | | 2025 | 7 | 2 | 1 | 6 | 3 | 19 |
| | | (as on 25.03.2025) | | | | | | |
| | | 2018 | 616 | 239 | 137 | 367 | 4 | 1363 |
| | | 2018 | 537 | - | | | | |
| | | //// | 53/ | 243 | 148 | 324 | 40 | 1292 |
| | | | | 465 | 444 | | 465 | 4 4 4 4 4 |
| | | 2020 | 717 | 193 | 113 | 335 | 109 | 1467 |
| | | | | 193 217 | 113 114 | 335 321 | 109 83 | 1467 1467 |
| | Total | 2020 | 717 | | | | | |
| | Total | 2020 2021 | 717 732 | 217 | 114 | 321 | 83 | 1467 |
| | Total | 2020 2021 2022 | 717 732 592 | 217 202 | 114 103 | 321 310 | 83 67 | 1467 1274 |
| | Total | 2020 2021 2022 2023 | 717 732 592 471 | 217 202 170 | 114 103 107 | 321 310 238 | 83 67 75 | 1467 1274 1061 |

| | | | Departmen | t of Higher Education | | | | |
|-----------|------------------------|-------------|----------------|--------------------------|-------------|--------------|---------------------|-----------------------------------|
| | | | Information ir | respect of NITs Division | | | | |
| Point (a) | | | | | | | | |
| | | | | | | | | |
| Informa | tion for the year 2014 | | | | | | | |
| | | | Faculty | | | Non- Faculty | No ot | |
| Sl. No. | Name of Organisation | | anent Posts | No. of Temporary Posts | | manent Posts | No. of Temporary | |
| 0201101 | | Sacnctioned | In- Position | | Sacnctioned | In- Position | Posts | |
| | | 1 | | - | | 1 | | |
| | | | | | | | | 105 direct +136 promotional = 241 |
| 1 | Agartala | 219 | 140 | 71 | 241 | 26 | 175 | non faculty permanent post |
| 2 | Allahabad | 362 | 195 | 0 | 398 | 213 | - | permanent post |
| 3 | Bhopal | 355 | 199 | 0 | 391 | 326 | 0 | |
| 4 | Calicut | 282 | 200 | 133 | 348 | 177 | 249 | |
| 5 | Durgapur | 285 | 172 | 0 | 314 | 176 | 0 | |
| 6 | Hamirpur | 261 | 118 | 0 | 287 | 205 | 0 | |
| 7 | Jaipur | 306 | 183 | | 337 | 172 | 0 | |
| 8 | Jalandhar | 288 | 106 | 87 | 317 | 175 | 89 | |
| 9 | Jamshedpur | 246 | 89 | 0 | 271 | 171 | 0 | |
| 10 | Kurukshetra | 298 | 190 | 0 | 328 | 212 | 0 | |
| 11 | Nagpur | 335 | 175 | 32 | 369 | 181 | 61 | |
| 12 | Patna | 173 | 94 | <u>-</u> | 190 | 103 | 0 | |
| 13 | Raipur | 266 | 136 | 95 | 293 | 65 | 277 | |
| 14 | Rourkela | 369 | 277 | 0 | 406 | 356 | 0 | |
| 15 | Silchar | 202 | 135 | 38 | 226 | 167 | 140 | |
| 16 | Srinagar | 198 | 84 | 0 | 218 | 218 | 0 | |
| 17 | Surat | 296 | 183 | 0 | 325 | 92 | 0 | |
| 18 | Surathkal | 375 | 230 | 50 | 413 | 213 | 0 | |
| 19 | Tiruchirapalli | 393 | 225 | 115 | 432 | 242 | 198 | |
| 20 | Warangal | 420 | 239 | 0 | 462 | 214 | 0 | |
| 21 | Arunachal Pradesh | 38 | 38 | 0 | 35 | 17 | 0 | |

| | | | Departmen | t of Higher Education | | | | |
|-----------------|-------------------------|-------------|----------------|--------------------------|-------------|--------------|---------------------|--|
| | | | Information in | respect of NITs Division | | | | |
| Point (a |) | | | | | | | |
| | | | | | | | | |
| Informa | ation for the year 2014 | | | | | | | |
| | | | Faculty | | | Non- Faculty | | |
| Sl. No. | Name of Organisation | No. of Perm | anent Posts | No. of Temporary Posts | No. of Per | manent Posts | No. of Temporary | |
| 51. 140. | runie of organisation | Sacnctioned | In- Position | No. of Temporary 1 osts | Sacnctioned | In- Position | Posts | |
| 22 | Delhi | 50 | 27 | 4 | 40 | 25 | 2 | |
| 23 | Goa | 38 | 30 | 0 | 35 | 30 | 0 | |
| 24 | Manipur | 87 | 47 | 30 | 82 | 11 | 62 | |
| 25 | Meghalaya | 38 | 32 | 4 | 43 | 25 | 10 | |
| 26 | Mizoram | 38 | 14 | 18 | 24 | 10 | 2 | |
| 27 | Nagaland | 38 | 29 | 10 | 32 | 9 | 25 | |
| 28 | Puducherry | 38 | 22 | 12 | 34 | 8 | 9 | |
| 29 | Sikkim | 38 | 0 | 16 | 27 | 0 | 15 | |
| 30 | Uttarakhand | 60 | 58 | 0 | 44 | 36 | 0 | |
| 31 | Andhra Pradesh | 0 | 0 | 0 | 0 | 0 | 0 | Institute got established in the Year 2015 |
| 32 | IIEST, Shibpur | 303 | 194 | 20 | 334 | 373 | 41 | |
| | Total | 6695 | 3861 | 735 | 7296 | 4248 | 1355 | |

Rajya Sabha provisionally admitted question, Starred/Unstarred Diary No. – U2068 –regarding. Department of Higher Education

Information in respect of NITs Division

Point (b)

Information for the year 2024

| | | | Faculty | | | Non- Faculty | | |
|---------|-----------------------|-------------|--------------|---------------------|--------------|--------------|---------------------|---|
| Sl. No. | Namre of Organisation | No. of Perm | anent Posts | No. of Temporary | No. of Perma | anent Posts | No. of Temporary | |
| | | Sacnctioned | In- Position | Posts | Sacnctioned | In- Position | Posts | |
| 1 | Agartala | 219 | 140 | 0 | 241 | 26 | 0 | |
| 2 | Allahabad | 362 | 248 | - | 398 | 179 | - | |
| 3 | Bhopal | 355 | 266 | 35 | 391 | 203 | 4 | |
| 4 | Calicut | 483 | 418 | 26 | 531 | 284 | 22 | |
| 5 | Durgapur | 285 | 239 | 0 | 314 | 108 | 0 | |
| 6 | Hamirpur | 261 | 185 | 2 | 287 | 170 | 0 | |
| 7 | Jaipur | 473 | 285 | 0 | 520 | 290 | 0 | |
| 8 | Jalandhar | 382 | 224 | 40 | 371 | 220 | 1 | Temporary Faculty/Non Faculty is engaged on semester to semester basis. Temporary faculty yet to be joined. |
| 9 | Jamshedpur | 246 | 169 | 0 | 271 | 170 | | ,, , |
| 10 | Kurukshetra | 298 | 198 | 0 | 328 | 185 | 0 | |
| 11 | Nagpur | 335 | 254 | 41 | 369 | 222 | 52 | |
| 12 | Patna | 256 | 196 | 4 | 282 | 144 | 3 | |
| 13 | Raipur | 266 | 228 | 35 | 293 | 146 | 215 | |
| 14 | Rourkela | 485 | 380 | 0 | 534 | 349 | 0 | |
| 15 | Silchar | 282 | 240 | 1 | 303 | 91 | 113 | |
| 16 | Srinagar | 198 | 155 | 0 | 218 | 162 | 0 | |
| 17 | Surat | 296 | 238 | 35 | 325 | 155 | 10 | |
| 18 | Surathkal | 375 | 274 | 39 | 413 | 180 | 0 | |
| 19 | Tiruchirapalli | 393 | 347 | 0 | 432 | 274 | 86 | |

Rajya Sabha provisionally admitted question, Starred/Unstarred Diary No. – U2068 –regarding. Department of Higher Education Information in respect of NITs Division Point (b)

Information for the year 2024

| | | | Faculty | | | Non- Faculty | | |
|---------|-----------------------|-------------|--------------|---------------------|--------------|--------------|---------------------|-------------------------------|
| Sl. No. | Namre of Organisation | No. of Perm | anent Posts | No. of Temporary | No. of Perma | anent Posts | No. of Temporary | |
| | | Sacnctioned | In- Position | Posts | Sacnctioned | In- Position | Posts | |
| 1 | Agartala | 219 | 140 | 0 | 241 | 26 | 0 | |
| 2 | Allahabad | 362 | 248 | - | 398 | 179 | - | |
| 20 | Warangal | 420 | 312 | 0 | 462 | 275 | 0 | |
| 21 | Arunachal Pradesh | 83 | 48 | 0 | 96 | 53 | 0 | |
| 22 | Delhi | 87 | 43 | 8 | 102 | 39 | 2 | |
| 23 | Goa | 62 | 35 | 0 | 72 | 36 | 0 | |
| 24 | Manipur | 87 | 45 | 34 | 82 | 11 | 61 | |
| 25 | Meghalaya | 78 | 63 | 0 | 86 | 77 | 1 | |
| 26 | Mizoram | 45 | 33 | 9 | 36 | 23 | 12 | |
| 27 | Nagaland | 57 | 38 | 0 | 68 | 30 | 0 | |
| 28 | Puducherry | 102 | 63 | 8 | 112 | 34 | 43 | |
| 29 | Sikkim | 68 | 38 | 23 | 88 | 35 | 9* | *3 Ex-servicemen are included |
| 30 | Uttarakhand | 86 | 55 | 0 | 95 | 62 | 0 | |
| 31 | Andhra Pradesh | 187 | 43 | 0 | 222 | 68 | 98 | |
| 32 | IIEST, Shibpur | 303 | 214 | 31 | 334 | 248 | 176 | |
| | Total | 7915 | 5714 | 371 | 8676 | 4549 | 899 | |

Rajya Sabha provisionally admitted question, Starred/Unstarred Diary No. – U2068 – regarding.

Department of Higher Education

Information in respect of NITs Division

Point (c)

| Sl. No. | Namre of Organisation | | d after retirement from service st 10 years |
|---------|-----------------------|---------|--|
| | | Faculty | Non- Faculty |
| 1 | Agartala | 0 | 0 |
| 2 | Allahabad | 2 | - |
| 3 | Bhopal | 0 | 0 |
| 4 | Calicut | 0 | 0 |
| 5 | Durgapur | 0 | 0 |
| 6 | Hamirpur | 0 | 0 |
| 7 | Jaipur | 0 | 0 |
| 8 | Jalandhar | 0 | 0 |
| 9 | Jamshedpur | 5 | 5 |
| 10 | Kurukshetra | 14 | 0 |
| 11 | Nagpur | 0 | 1 |
| 12 | Patna | 0 | 0 |
| 13 | Raipur | 0 | 0 |
| 14 | Rourkela | 12 | 0 |
| 15 | Silchar | 0 | 0 |

Rajya Sabha provisionally admitted question, Starred/Unstarred Diary No. – U2068 – regarding.

Department of Higher Education

Information in respect of NITs Division

Point (c)

| Sl. No. | Namre of Organisation | | d after retirement from service st 10 years |
|---------|-----------------------|---------|--|
| | | Faculty | Non- Faculty |
| 16 | Srinagar | 0 | 0 |
| 17 | Surat | 0 | 0 |
| 18 | Surathkal | 0 | 0 |
| 19 | Tiruchirapalli | 0 | 0 |
| 20 | Warangal | 0 | 0 |
| 21 | Arunachal Pradesh | 0 | 0 |
| 22 | Delhi | 0 | 0 |
| 23 | Goa | 0 | 0 |
| 24 | Manipur | 0 | 0 |
| 25 | Meghalaya | 0 | 0 |
| 26 | Mizoram | 0 | 0 |
| 27 | Nagaland | 0 | 0 |
| 28 | Puducherry | 0 | 0 |
| 29 | Sikkim | 1 | 0 |
| 30 | Uttarakhand | 1 | 1 |

| Raj | ya Sabha provisionally adn | nitted question, Starred/Uns regarding. | starred Diary No. – U2068 – | | | |
|----------|--|--|-----------------------------|--|--|--|
| | Depa | rtment of Higher Education | | | | |
| | Informa | ation in respect of NITs Div | ision | | | |
| Point (c |) | | | | | |
| | | | | | | |
| Sl. No. | Namre of Organisation | No. of people re-employed after retirement from service in last 10 years | | | | |
| | | | | | | |
| | a to the distribution of the control | Faculty | Non- Faculty | | | |
| 31 | Andhra Pradesh | Faculty 0 | Non- Faculty | | | |
| 31 32 | | | • | | | |

Rajya Sabha provisionally admitted question, Starred/Unstarred Diary No. – U2068 –regarding. **Department of Higher Education** Information in respect of NITs Division Point (d) No. of Posts Lying Vacant as on dated Sl. No. **Namre of Organisation** Remarks **Faculty Non-Faculty** 1 Agartala 79 215 219 2 Allahabad 115 192 Including Promotional 95 192 3 Bhopal Posts. 76 offers have been issued under non-faculty cadre, of which 39 have joined as on date. Further, 37 are expected Calicut 67 220 4 to join in the coming month which will leave only 183 positions vacant. 207 5 Durgapur 47 6 Hamirpur 76 119

Rajya Sabha provisionally admitted question, Starred/Unstarred Diary No. – U2068 –regarding. **Department of Higher Education Information in respect of NITs Division** Point (d) No. of Posts Lying Vacant as on dated Sl. No. **Namre of Organisation** Remarks **Faculty Non-Faculty** 1. 234 Non teaching vacant post which includes Direct Jaipur 190 234 7 Recruitment and Promotional Posts. 94 No. of faculty and 54 No. of Non-faculty posts has been sanctioned by the MoE vide 8 Jalandhar 151 158 Letter No. F No. 8-9/2023-TS. III dated 04.06.2024 101 Non teaching vacant post which includes Direct 76 9 Jamshedpur 101 Recruitment and Promotional Posts. Recruitment of 77 nos. of Faculty positions is under progress. Further, recruitment 10 Kurukshetra 100 144 of 106 non teaching post including 88 promotional posts is under process.

Rajya Sabha provisionally admitted question, Starred/Unstarred Diary No. – U2068 –regarding. **Department of Higher Education Information in respect of NITs Division** Point (d) No. of Posts Lying Vacant as on dated Sl. No. **Namre of Organisation** Remarks **Faculty Non-Faculty** Out of 148 Non-Teaching vacancies, 49 vacancies 11 Nagpur 81 148 pertain to Direct Recruitment quota. Patna 12 54 138 147 posts of non-faculty includes promotional vacancies (37 - Direct 13 Raipur 39 147 Recruitment, 110 promotional vacancies) 188 posts of non-faculty includes promotional 14 Rourkela 80 188 vacancies (89 - Direct Recruitment, 99 - promotional vacancies) Silchar 15 41 212

Rajya Sabha provisionally admitted question, Starred/Unstarred Diary No. – U2068 –regarding. **Department of Higher Education Information in respect of NITs Division** Point (d) No. of Posts Lying Vacant as on dated Sl. No. **Namre of Organisation** Remarks **Faculty Non-Faculty** 143 posts of Non-Faculty includes promotional 16 Srinagar 188 143 vacancies (73- Direct Recruitment) 169 Non-Faculty posts include 17 Surat 59 169 136 posts on promotion basis 238 18 Surathkal 104 19 Tiruchirapalli 46 159 188 posts of Non-faculty includes promotional vacancies(52-Direct 20 Warangal 111 188 Recruitment, 136-Promotional vacancies) 21 Arunachal Pradesh 43 5

| | Rajya Sabha provisio | onally admitted question, Starred/U | Unstarred Diary No. – U206 | 8 –regarding. |
|----------|-----------------------|-------------------------------------|----------------------------|--|
| | | Department of Higher I | Education | |
| | | Information in respect of N | IITs Division | |
| Point (d |) | | | |
| | | No. of Posts Lying V | acant as on dated | |
| Sl. No. | Namre of Organisation | Faculty | Non- Faculty | Remarks |
| 22 | Delhi | 44 | 65 | 44 posts are advertised and 22 are promtional posts; 01 relieved on 19th July 2024 |
| 23 | Goa | 27 | 36 | |
| 24 | Manipur | 42 | 71 | |
| 25 | Meghalaya | 15 | 9 | Interviews for faculty position is completed and shall be placed before the BoG for approval. Recruitment for filling up of the vacant Non-Faculty posts is going on and shall be complete before September, 2024. |

| | Rajya Sabha provisio | onally admitted question, Starred/U | Unstarred Diary No. – U206 | 8 –regarding. |
|----------|-----------------------|-------------------------------------|----------------------------|--|
| | | Department of Higher F | Education | |
| | | Information in respect of N | IITs Division | |
| Point (d | 1) | | | |
| | | No. of Posts Lying V | acant as on dated | |
| Sl. No. | Namre of Organisation | Faculty | Non- Faculty | Remarks |
| 26 | Mizoram | 12 | 13 | Recruitment of Faculty positions is going on. Recruitment for filling up of the vacant Non-Faculty posts shall be carried out at the earliest and planned to complete before October, 2024 and March 2025 |
| 27 | Nagaland | 19 | 37 | Recuitment of Faculty and Non Faculty is under process, by March 2025 it is expected to fill all the vacant post and out of N-F 37 vacant post 24 NF post are for promotion which will be expected to complete by Dec 2024 |

Rajya Sabha provisionally admitted question, Starred/Unstarred Diary No. – U2068 –regarding. **Department of Higher Education** Information in respect of NITs Division Point (d) No. of Posts Lying Vacant as on dated Sl. No. **Namre of Organisation** Remarks **Faculty Non-Faculty** Advertisement for filling up of 14 number of teaching posts and 55 number of nonteaching posts has been 28 Puducherry 39 78 released on 01.03.2024. The recruitment process for the same will be completed by October 2024 (Tentatively) 29 Sikkim 30 53 Uttarakhand 30 20 36 31 Andhra Pradesh 144 154 32 IIEST, Shibpur 90 86 **Total** 2293 4213

| | Name of the Institute | A di- V | Total N | lumber o | f Sanction | ed Seats | Tot | Total Number of Vacant Seats | | | | |
|---|-----------------------|---------------|---------|----------|------------|----------|------|------------------------------|-------|-------|--|--|
| | Name of the Institute | Academic Year | U.G. | P.G. | Ph.D. | Total | U.G. | P.G. | Ph.D. | Total | | |
| | | 2019-20 | 954 | 429 | 64 | 1447 | 36 | 212 | 15 | 263 | | |
| | | 2020-21 | 1059 | 367 | 55 | 1481 | 37 | 99 | 13 | 149 | | |
| 1 | Agartala | 2021-22 | 1084 | 367 | 63 | 1514 | 45 | 132 | 19 | 196 | | |
| | | 2022-23 | 1084 | 367 | 132 | 1583 | 56 | 185 | 57 | 298 | | |
| | | 2023-24 | 1084 | 367 | 144 | 1595 | 62 | 152 | 0 | 214 | | |
| | Total | | | 1897 | 458 | 7620 | 236 | 780 | 104 | 1120 | | |

| SI. No. | Name of the Institute | Academic Year | Total N | umber of | f Sanction | ed Seats | Total Number of Vacant Seats | | | |
|---------|-----------------------|---------------|---------|----------|------------|----------|------------------------------|------|-------|-------|
| 31. NO. | Name of the institute | | U.G. | P.G. | Ph.D. | Total | U.G. | P.G. | Ph.D. | Total |
| | | 2019-20 | 1076 | 725 | 106 | 1907 | 89 | 597 | 62 | 748 |
| | | 2020-21 | 1227 | 817 | 105 | 2149 | 112 | 85 | 103 | 300 |
| 2 | Allahabad | 2021-22 | 1227 | 817 | 129 | 2173 | 116 | 172 | 121 | 409 |
| | | 2022-23 | 1227 | 817 | 127 | 2171 | 87 | 268 | 67 | 422 |
| | | 2023-24 | 1257 | 817 | 142 | 2216 | 62 | 325 | 87 | 474 |
| | Total | | 6014 | 3993 | 609 | 10616 | 466 | 1447 | 440 | 2353 |

| SI. No. | Name of the Institute | Academic Year | Total N | umber of | f Sanction | ed Seats | Total Number of Vacant Seats | | | |
|---------|-------------------------------|---------------|---------|----------|------------|----------|------------------------------|------|---|-------|
| 31. NO. | Name of the Institute Bhopal | Academic real | U.G. | P.G. | Ph.D. | Total | U.G. | P.G. | Ph.D. | Total |
| | | 2019-20 | 1055 | 769 | 120 | 1944 | 20 | 125 | 18 | 163 |
| | | 2020-21 | 1173 | 801 | 200 | 2174 | 44 | 157 | 56 | 257 |
| 3 | Bhopal | 2021-22 | 1203 | 841 | 150 | 2194 | 11 | 321 | 5. Ph.D. 5 18 7 56 1 67 8 53 9 103 | 399 |
| | | 2022-23 | 1203 | 841 | 150 | 2194 | 21 | 398 | 53 | 472 |
| | | 2023-24 | 1203 | 841 | 200 | 2244 | 34 | 419 | 103 | 556 |
| | Total | | 5837 | 4093 | 820 | 10750 | 130 | 1420 | 297 | 1847 |

| SI. No. | Name of the Institute | Academic Year | Total N | umber o | f Sanction | ed Seats | Total Number of Vacant Seats | | | |
|---------|--------------------------------|---------------|---------|---------|------------|----------|------------------------------|------|-------|-------|
| 31. NO. | Name of the Institute Calicut | Academic real | U.G. | P.G. | Ph.D. | Total | U.G. | P.G. | Ph.D. | Total |
| | | 2019-20 | 1112 | 685 | 100 | 1897 | 10 | 67 | 12 | 89 |
| | | 2020-21 | 1244 | 761 | 100 | 2105 | 15 | 47 | 27 | 89 |
| | Calicut | 2021-22 | 1244 | 761 | 100 | 2105 | 25 | 75 | 10 | 110 |
| | | 2022-23 | 1241 | 703 | 150 | 2094 | 31 | 101 | 57 | 189 |
| | | 2023-24 | 1293 | 703 | 150 | 2146 | 43 | 258 | 29 | 330 |
| | | | | 3613 | 600 | 10347 | 124 | 548 | 135 | 807 |

| SI No | Name of the Institute | Academic Year | Total N | umber of | Sanction | ed Seats | Total Number of Vacant Seats | | | |
|----------------|-----------------------|---------------|---------|----------|----------|----------|------------------------------|------|---|-------|
| SI. No. | Name of the mistitute | Academic real | U.G. | P.G. | Ph.D. | Total | U.G. | P.G. | Ph.D. | Total |
| | | 2019-20 | 817 | 456 | 67 | 1340 | 26 | 107 | 6 | 139 |
| | | 2020-21 | 909 | 559 | 75 | 1543 | 23 | 111 | 9 | 143 |
| 5 | Durgapur | 2021-22 | 909 | 559 | 75 | 1543 | 31 | 136 | P.G. Ph.D. 107 6 111 9 136 7 198 11 261 7 | 174 |
| | | 2022-23 | 909 | 555 | 100 | 1564 | 27 | 198 | 11 | 236 |
| | | 2023-24 | 909 | 565 | 100 | 1574 | 26 | 261 | 7 | 294 |
| | Total | | 4453 | 2694 | 417 | 7564 | 133 | 813 | 40 | 986 |

| SI. No. | Name of the Institute | Academic Year | Total N | umber o | f Sanction | ed Seats | Total Number of Vacant Seats | | | | |
|---------|-----------------------|---------------|---------|---------|------------|----------|------------------------------|------|-------|-------|--|
| 31. NO. | Name of the institute | Academic real | U.G. | P.G. | Ph.D. | Total | U.G. | P.G. | Ph.D. | Total | |
| | | 2019-20 | 925 | 438 | 103 | 1466 | 9 | 136 | 0 | 145 | |
| | Hamirpur | 2020-21 | 944 | 476 | 44 | 1464 | 6 | 202 | 0 | 208 | |
| 6 | | 2021-22 | 944 | 590 | 22 | 1556 | 0 | 262 | 0 | 262 | |
| | | 2022-23 | 944 | 590 | 70 | 1604 | 1 | 216 | 0 | 217 | |
| | | 2023-24 | 944 | 590 | 95 | 1629 | 21 | 291 | 21 | 333 | |

Total

Total

| SI. No. | Name of the Institute | Academic Year | Total N | umber of | f Sanction | ed Seats | Total Number of Vacant Seats | | | | |
|---------|-----------------------|---------------|---------|----------|------------|----------|------------------------------|------|-------|-------|--|
| 31. NO. | Name of the institute | Academic real | U.G. | P.G. | Ph.D.* | Total | U.G. | P.G. | Ph.D. | Total | |
| | | 2019-20 | 963 | 989 | 249 | 2201 | 63 | 338 | 0 | 401 | |
| | | 2020-21 | 1005 | 989 | 197 | 2191 | 85 | 286 | 0 | 371 | |
| 7 | Jaipur | 2021-22 | 962 | 989 | 159 | 2110 | 61 | 351 | 0 | 412 | |
| | | 2022-23 | 962 | 894 | 117 | 1973 | 56 | 329 | 0 | 385 | |
| | | 2023-24 | 962 | 797 | 102 | 1861 | 62 | 363 | 0 | 425 | |

334

624

7719

8940

101 1308

37 1107 21

1165

1409

4701 2684

| | Total | | 4854 | 4658 | 824 | 10336 | 327 | 1667 | 0 | 1994 |
|---------|-----------------------|---------------|---------|---------|------------|----------|------|---------|-----------|-----------|
| | | | - | | | | | | | |
| SI. No. | Name of the Institute | Academic Year | Total N | umber o | f Sanction | ed Seats | Tot | al Numb | er of Vac | ant Seats |
| 31. NO. | Name of the institute | Academic real | U.G. | P.G. | Ph.D. | Total | U.G. | P.G. | Ph.D. | Total |
| | | 2019-20 | 1133 | 534 | 175 | 1842 | 33 | 318 | 0 | 351 |
| | | 2020-21 | 1122 | 534 | 53 | 1709 | 17 | 152 | 0 | 169 |
| 8 | Jalandhar | 2021-22 | 1117 | 534 | 105 | 1756 | 3 | 224 | 0 | 227 |
| | | 2022-23 | 1112 | 534 | 118 | 1764 | 14 | 318 | 0 | 332 |
| | | 2023-24 | 1162 | 534 | 173 | 1869 | 34 | 296 | 0 | 330 |

| SI. No. | Name of the Institute | Academic Year | Total N | umber o | f Sanction | ed Seats | Total Number of Vacant Seats | | | |
|---------|-----------------------|---------------|---------|---------|------------|----------|------------------------------|------|-------|-------|
| 31. NO. | Name of the institute | Academic rear | U.G. | P.G. | Ph.D. | Total | U.G. | P.G. | Ph.D. | Total |
| | | 2019-20 | 680 | 488 | 75 | 1243 | 4 | 81 | 36 | 121 |
| | | 2020-21 | 751 | 535 | 87 | 1373 | 3 | 118 | 46 | 167 |
| 9 | Jamshepur 2021-22 | 751 | 547 | 87 | 1385 | 6 | 164 | 37 | 207 | |
| | | 2022-23 | 751 | 547 | 87 | 1385 | 6 | 265 | 17 | 288 |
| | | 2023-24 | 751 | 547 | 87 | 1385 | 10 | 239 | 11 | 260 |
| | Total | | 3684 | 2664 | 423 | 6771 | 29 | 867 | 147 | 1043 |

5646 2670

| SI. No. | Name of the Institute | Academic Year | Total N | umber of | f Sanction | ed Seats | Total Number of Vacant Seats | | | |
|---------|-----------------------|---------------|---------|----------|------------|----------|------------------------------|------|-------|-------|
| 31. NO. | Name of the institute | Academic rear | U.G. | P.G. | Ph.D. | Total | U.G. | P.G. | Ph.D. | Total |
| | | 2019-20 | 965 | 672 | 80 | 1717 | 24 | 112 | 8 | 144 |
| | | 2020-21 | 1147 | 647 | 80 | 1874 | 3 | 27 | 40 | 70 |
| 10 | Kurukeshtra | 2021-22 | 1147 | 647 | 80 | 1874 | 8 | 119 | 43 | 170 |
| | | 2022-23 | 1147 | 647 | 80 | 1874 | 22 | 213 | 24 | 259 |
| | | 2023-24 | 1147 | 1185 | 80 | 2412 | 22 | 751 | 14 | 787 |
| | Total | | 5553 | 3798 | 400 | 9751 | 79 | 1222 | 129 | 1430 |

| SI. No. | Name of the Institute | Academic Year | Total Number of Sanctioned Seats | | | | Total Number of Vacant Seats | | | |
|----------|-----------------------|---------------|----------------------------------|------|-------|-------|------------------------------|------|-------|-------|
| 31. 140. | Name of the mistitute | Academic real | U.G. | P.G. | Ph.D. | Total | U.G. | P.G. | Ph.D. | Total |
| | | 2019-20 | 933 | 550 | 0 | 1483 | 0 | 130 | 0 | 130 |
| | | 2020-21 | 933 | 550 | 0 | 1483 | 9 | 50 | 0 | 59 |
| 11 | Nagpur | 2021-22 | 933 | 550 | 0 | 1483 | 37 | 118 | 0 | 155 |
| | | 2022-23 | 933 | 550 | 0 | 1483 | 21 | 199 | 0 | 220 |
| | | 2023-24 | 933 | 550 | 0 | 1483 | 33 | 195 | 0 | 228 |
| | Total | | 4665 | 2750 | 0 | 7415 | 100 | 692 | 0 | 792 |

| SI. No. | Name of the Institute | Academic Year | Total N | umber of | f Sanction | ed Seats | Total Number of Vacant Seats | | | |
|---------|-----------------------|---------------|---------|----------|------------|----------|------------------------------|------|-------|-------|
| 31. NO. | Name of the institute | Academic real | U.G. | P.G. | Ph.D. | Total | U.G. | P.G. | Ph.D. | Total |
| | | 2019-20 | 774 | 351 | 90 | 1215 | 28 | 123 | 24 | 175 |
| | | 2020-21 | 813 | 351 | 113 | 1277 | 12 | 57 | 2 | 71 |
| 12 | Patna | 2021-22 | 806 | 351 | 113 | 1270 | 13 | 111 | 34 | 158 |
| | | 2022-23 | 943 | 238 | 113 | 1294 | 27 | 91 | 16 | 134 |
| | | 2023-24 | 949 | 300 | 113 | 1362 | 17 | 180 | 14 | 211 |
| | Total | | | 1591 | 542 | 6418 | 97 | 562 | 90 | 749 |

| SI No | Name of the Institute | Academic Vear | Total Number of Sanctioned Seats | Total Number of Vacant Seats |
|-------|-----------------------|---------------|----------------------------------|------------------------------|
| | | | | |

* there is no sanctioned seats for Ph.D. program, the data given is actual intake (student admitted) in Ph.D. program

| 51. NO. | Name of the institute | Academic tear | | | | | | | | |
|---------|-----------------------|---------------|------|------|-------|-------|------|------|-------|-------|
| | | | U.G. | P.G. | Ph.D. | Total | U.G. | P.G. | Ph.D. | Total |
| | | 2019-20 | 1086 | 268 | 96 | 1450 | 24 | 33 | 30 | 87 |
| | | 2020-21 | 1197 | 296 | 84 | 1577 | 35 | 33 | 28 | 96 |
| 13 | Raipur | 2021-22 | 1158 | 296 | 0 | 1454 | 37 | 55 | 0 | 92 |
| | | 2022-23 | 1159 | 345 | 105 | 1609 | 36 | 90 | 30 | 156 |
| | | 2023-24 | 1159 | 345 | 235 | 1739 | 36 | 55 | 60 | 151 |
| | Total | | 5759 | 1550 | 520 | 7829 | 168 | 266 | 148 | 582 |

| SI. No. | Name of the Institute | Academic Year | Total N | umber o | f Sanction | ed Seats | Total Number of Vacant Seats | | | |
|---------|-----------------------|---------------|---------|---------|------------|----------|------------------------------|------|-------|-------|
| 31. NO. | Name of the institute | Academic real | U.G. | P.G. | Ph.D. | Total | U.G. | P.G. | Ph.D. | Total |
| | | 2019-20 | 1102 | 934 | 396 | 2432 | 38 | 165 | 0 | 203 |
| | | 2020-21 | 1234 | 1045 | 274 | 2553 | 40 | 152 | 0 | 192 |
| 14 | Rourkela | 2021-22 | 1234 | 1045 | 262 | 2541 | 17 | 158 | 0 | 175 |
| | | 2022-23 | 1097 | 1045 | 230 | 2372 | 35 | 310 | 0 | 345 |
| | | 2023-24 | 1066 | 985 | 184 | 2235 | 41 | 256 | 0 | 297 |
| | Total | | | 5054 | 1346 | 12133 | 171 | 1041 | 0 | 1212 |

| SI. No. | Name of the Institute | Academic Year | Total N | lumber o | f Sanction | ed Seats | Total Number of Vacant Seats | | | |
|---------|-----------------------|---------------|---------|----------|------------|----------|------------------------------|------|-------|-------|
| 31. NO. | Name of the institute | Academic rear | U.G. | P.G. | Ph.D. | Total | U.G. | P.G. | Ph.D. | Total |
| | | 2019-20 | 856 | 488 | 152 | 1496 | 9 | 193 | | 202 |
| | | 2020-21 | 884 | 488 | 232 | 1604 | 8 | 95 | | 103 |
| 15 | Silchar | 2021-22 | 884 | 518 | 211 | 1613 | 16 | 174 | | 190 |
| | | 2022-23 | 884 | 518 | 111 | 1513 | 21 | 230 | | 251 |
| | | 2023-24 | 903 | 544 | 97 | 1544 | 17 | 278 | | 295 |
| | Total | | 4411 | 2556 | 803 | 7770 | 71 | 970 | 0 | 1041 |

| SI. No. | Name of the Institute | Academic Year | Total Number of Sanctioned Seats | | | | Total Number of Vacant Seats | | | |
|---------|-----------------------|---------------|----------------------------------|------|-------|-------|------------------------------|------|-------|-------|
| 31. NO. | Name of the institute | Academic real | U.G. | P.G. | Ph.D. | Total | U.G. | P.G. | Ph.D. | Total |
| | | 2019-20 | 778 | 228 | 194 | 1200 | 51 | 80 | 10 | 141 |
| | | 2020-21 | 899 | 321 | 0 | 1220 | 35 | 88 | 0 | 123 |
| 16 | Srinagar | 2021-22 | 899 | 321 | 130 | 1350 | 27 | 108 | 47 | 182 |
| | | 2022-23 | 899 | 341 | 187 | 1427 | 52 | 110 | 10 | 172 |
| | | 2023-24 | 899 | 391 | 135 | 1425 | 58 | 197 | 45 | 300 |
| | Total | | 4374 | 1602 | 646 | 6622 | 223 | 583 | 112 | 918 |

* Ph.D. Advertisement in 2020 has not been issued.

| SI. No. | Name of the Institute | Academic Year | Total N | umber o | f Sanction | ed Seats | Total Number of Vacant Seats | | | |
|---------|-----------------------|---------------|---------|---------|------------|----------|------------------------------|------|-------|-------|
| 31. NO. | Name of the institute | Academic rear | U.G. | P.G. | Ph.D. | Total | U.G. | P.G. | Ph.D. | Total |
| | | 2019-20 | 785 | 583 | 0 | 1368 | 6 | 51 | 0 | 57 |
| | | 2020-21 | 866 | 700 | 0 | 1566 | 10 | 67 | 0 | 77 |
| 17 | Surat | 2021-22 | 866 | 700 | 0 | 1566 | 14 | 116 | 0 | 130 |
| | | 2022-23 | 866 | 700 | 0 | 1566 | 25 | 236 | 0 | 261 |
| | | 2023-24 | 1100 | 855 | 0 | 1955 | 33 | 376 | 0 | 409 |
| | Total | | 4483 | 3538 | 0 | 8021 | 88 | 846 | 0 | 934 |

* No specific sectioned seats in PhD program

| SI. No. | Name of the Institute | Academic Year | Total N | lumber o | f Sanction | ed Seats | Total Number of Vacant Seats | | | |
|---------|-----------------------|---------------|---------|----------|------------|----------|------------------------------|------|-------|-------|
| 31. NO. | Name of the institute | Academic rear | U.G. | P.G. | Ph.D. | Total | U.G. | P.G. | Ph.D. | Total |
| | | 2019-20 | 866 | 876 | 165 | 1907 | 5 | 149 | 55 | 209 |
| | | 2020-21 | 981 | 1001 | 188 | 2170 | 12 | 118 | 69 | 199 |
| 18 | Surathkal | 2021-22 | 926 | 1001 | 188 | 2115 | 16 | 128 | 72 | 216 |
| | | 2022-23 | 959 | 1001 | 188 | 2148 | 21 | 183 | 129 | 333 |
| | | 2023-24 | 956 | 1001 | 188 | 2145 | 21 | 183 | 129 | 333 |
| | Total | | 4688 | 4880 | 917 | 10485 | 75 | 761 | 454 | 1290 |

| SI. No. Name of the Institute | | Academic Year | Total N | umber of | Sanction | ed Seats | Total Number of Vacant Seats | | | | |
|-------------------------------|-------------------------------------|---------------|---------|----------|----------|----------|------------------------------|------|-------|-------|--|
| 31. NO. | Name of the institute Academic Teal | | U.G. | P.G. | Ph.D. | Total | U.G. | P.G. | Ph.D. | Total | |
| | | 2019-20 | | | 146 | 146 | 24 | 121 | 10 | 155 | |
| | | 2020-21 | 1174 | 1014 | 146 | 2334 | 17 | 140 | 20 | 177 | |

| | 19 | Tiruchirappalli | 2021-22 | 1038 | 1077 | 146 | 2261 | 19 | 139 | 67 | 225 |
|---|----|-----------------|---------|------|------|-----|------|----|-----|-----|------|
| | | | 2022-23 | 1038 | 1077 | 146 | 2261 | 11 | 189 | 73 | 273 |
| | | | 2023-24 | 1038 | 1077 | 146 | 2261 | 6 | 185 | 60 | 251 |
| Ī | | Total | | 4288 | 4245 | 730 | 9263 | 77 | 774 | 230 | 1081 |

| SI. No. | Name of the Institute | Academic Year | Total N | umber of | Sanction | ed Seats | Total Number of Vacant Seats | | | | |
|---------|-----------------------|---------------|---------|----------|----------|----------|------------------------------|------|-------|-------|--|
| 31. NO. | Name of the institute | Academic real | U.G. | P.G. | Ph.D. | Total | U.G. | P.G. | Ph.D. | Total | |
| | | 2019-20 | 1004 | 1003 | 120 | 2127 | 0 | 155 | 0 | 155 | |
| | | 2020-21 | 945 | 1003 | 120 | 2068 | 11 | 108 | 12 | 131 | |
| 20 | Warangal | 2021-22 | 989 | 1003 | 150 | 2142 | 18 | 108 | 3 | 129 | |
| | | 2022-23 | 989 | 1003 | 200 | 2192 | 10 | 222 | 95 | 327 | |
| | | 2023-24 | 989 | 1003 | 200 | 2192 | 24 | 245 | 28 | 297 | |
| | Total | | 4916 | 5015 | 790 | 10721 | 63 | 838 | 138 | 1039 | |

| SI. No. | Name of the Institute | Academic Year | Total N | umber o | f Sanction | ed Seats | Total Number of Vacant Seats | | | |
|---------|-----------------------|---------------|------------|---------|------------|----------|------------------------------|------|-------|-------|
| 31. NO. | Name of the mistitute | Academic rear | U.G. | P.G. | Ph.D. | Total | U.G. | P.G. | Ph.D. | Total |
| | | 2019-20 | 190 | 100 | 0 | 290 | 45 | 69 | 0 | 114 |
| | | 2020-21 | 190 | 100 | 0 | 290 | 31 | 44 | 0 | 75 |
| 21 | Arunachal Pradesh | 2021-22 | 390 | 100 | 0 | 490 | 52 | 75 | 0 | 127 |
| | | 2022-23 | 190 | 110 | 0 | 300 | 27 | 98 | 0 | 125 |
| | | 2023-24 | 160 | 120 | 0 | 280 | 34 | 112 | 0 | 146 |
| | Total | | 1120 530 0 | | | 1650 | 189 | 398 | 0 | 587 |

* No intake in PhD program

| SI. No. | Name of the Institute | Academic Year | Total N | umber o | f Sanction | ed Seats | Total Number of Vacant Seats | | | | |
|---------|-----------------------|---------------|---------|---------|------------|----------|------------------------------|------|-------|-------|--|
| 31. NO. | Name of the institute | Academic fear | U.G. | P.G. | Ph.D. | Total | U.G. | P.G. | Ph.D. | Total | |
| | | 2019-20 | 182 | 75 | 0 | 257 | 21 | 16 | 0 | 37 | |
| | | 2020-21 | 182 | 75 | 0 | 257 | 21 | 6 | 0 | 27 | |
| 22 | Delhi | 2021-22 | 227 | 94 | 0 | 321 | 29 | 22 | 0 | 51 | |
| | | 2022-23 | 363 | 131 | 0 | 494 | 22 | 54 | 0 | 76 | |
| | | 2023-24 | 362 | 113 | 0 | 475 | 20 | 36 | 0 | 56 | |
| | Total | | 1316 | 488 | 0 | 1804 | 113 | 134 | 0 | 247 | |

| SI. No. | Name of the Institute | Institute | | | | Total Number of Vacant Seats | | | | |
|---------|-----------------------|---------------|------|------|-------|------------------------------|------|------|-------|-------|
| 31. NO. | Name of the institute | Academic real | U.G. | P.G. | Ph.D. | Total | U.G. | P.G. | Ph.D. | Total |
| | | 2019-20 | 202 | 60 | 20 | 282 | 53 | 1 | 0 | 54 |
| | | 2020-21 | 202 | 68 | 0 | 270 | 18 | 2 | 0 | 20 |
| 23 | Goa | 2021-22 | 216 | 68 | 42 | 326 | 33 | 10 | 0 | 43 |
| | | 2022-23 | 216 | 68 | 36 | 320 | 25 | 36 | | 61 |
| | | 2023-24 | 258 | 80 | 41 | 379 | 26 | 48 | 10 | 84 |
| | Total | | 1094 | 344 | 139 | 1577 | 155 | 97 | 10 | 262 |

| SI. No. | Name of the Institute | Academic Year | Total N | umber o | f Sanction | ed Seats | Total Number of Vacant Seats | | | | |
|---------|-----------------------|---------------|---------|---------|------------|----------|------------------------------|------|-------|-------|--|
| 31. NO. | Name of the institute | Academic rear | U.G. | P.G. | Ph.D. | Total | U.G. | P.G. | Ph.D. | Total | |
| | | 2019-20 | 180 | 120 | 45 | 345 | 20 | 69 | 18 | 107 | |
| | | 2020-21 | 180 | 120 | 45 | 345 | 15 | 40 | 8 | 63 | |
| 24 | Manipur | 2021-22 | 226 | 120 | 45 | 391 | 17 | 49 | 4 | 70 | |
| | | 2022-23 | 226 | 153 | 45 | 424 | 11 | 74 | 22 | 107 | |
| | | 2023-24 | 226 | 163 | 45 | 434 | 24 | 83 | 3 | 110 | |
| | Total | | | 676 | 225 | 1939 | 87 | 315 | 55 | 457 | |

| SI. No. | Name of the Institute | Total N | umber of | Sanction | ed Seats | Total Number of Vacant Seats | | | | |
|----------|-----------------------|---------------|----------|----------|----------|------------------------------|------|------|-------|-------|
| 31. IVO. | Name of the institute | Academic Year | U.G. | P.G. | Ph.D. | Total | U.G. | P.G. | Ph.D. | Total |
| | | 2019-20 | 152 | 148 | 75 | 375 | 7 | 66 | 0 | 73 |
| | | 2020-21 | 152 | 148 | 5 | 305 | 7 | 80 | 0 | 87 |
| 25 | Meghalaya | 2021-22 | 165 | 148 | 123 | 436 | 7 | 81 | 0 | 88 |
| | | 2022-23 | 165 | 185 | 43 | 393 | 12 | 138 | 0 | 150 |
| | | 2023-24 | 165 | 185 | 25 | 375 | 12 | 120 | 0 | 132 |

| | Total | | 799 | 814 | 271 | 1884 | 45 | 485 | 0 | 530 |
|---------|-----------------------|---------------|----------------------------------|------|-------|-------|------|----------|-----------|-----------|
| | | | | | | | | | | |
| SI. No. | Name of the Institute | Academic Year | Total Number of Sanctioned Seats | | | | Tot | al Numbe | er of Vac | ant Seats |
| 31. NO. | Name of the institute | Academic real | U.G. | P.G. | Ph.D. | Total | U.G. | P.G. | Ph.D. | Total |
| | | 2019-20 | 150 | 40 | 10 | 200 | 31 | 31 | 0 | 62 |
| | | 2020-21 | 150 | 40 | 11 | 201 | 10 | 12 | 0 | 22 |
| 26 | Mizoram | 2021-22 | 190 | 40 | 5 | 235 | 27 | 30 | 0 | 57 |
| | | 2022-23 | 190 | 50 | 29 | 269 | 33 | 45 | 0 | 78 |
| | | 2023-24 | 190 | 50 | 45 | 285 | 42 | 31 | 0 | 73 |
| | Total | | 870 220 100 1190 | | | | | 149 | 0 | 292 |

| SI. No. | Name of the Institute | Academic Year | Total N | umber o | f Sanction | ed Seats | Total Number of Vacant Seats | | | | |
|---------|-----------------------|---------------|---------|---------|------------|----------|------------------------------|------|-------|-------|--|
| 31. NO. | Name of the institute | Academic real | U.G. | P.G. | Ph.D. | Total | U.G. | P.G. | Ph.D. | Total | |
| | | 2019-20 | 180 | 60 | 22 | 262 | 12 | 41 | 0 | 53 | |
| | | 2020-21 | 198 | 66 | 50 | 314 | 0 | 35 | 0 | 35 | |
| 27 | Nagaland | 2021-22 | 198 | 66 | 46 | 310 | 27 | 30 | 0 | 57 | |
| | | 2022-23 | 198 | 66 | 41 | 305 | 22 | 33 | 0 | 55 | |
| | | 2023-24 | 198 | 66 | 53 | 317 | 28 | 44 | 0 | 72 | |
| | Total | | 972 | 324 | 212 | 1508 | 89 | 183 | 0 | 272 | |

| SI. No. | Name of the Institute | Academic Year | Total N | umber o | f Sanction | ed Seats | Total Number of Vacant Seats | | | | |
|---------|-----------------------|---------------|---------|---------|------------|----------|------------------------------|------|-------|-------|--|
| 31. NO. | Name of the institute | Academic real | U.G. | P.G. | Ph.D. | Total | U.G. | P.G. | Ph.D. | Total | |
| | | 2019-20 | 240 | 35 | 10 | 285 | 14 | 4 | 0 | 18 | |
| | | 2020-21 | 240 | 35 | 37 | 312 | 2 | 9 | 0 | 11 | |
| 28 | Puducherry | 2021-22 | 240 | 35 | 36 | 311 | 10 | 10 | 0 | 20 | |
| | | 2022-23 | 275 | 50 | 37 | 362 | 15 | 41 | 0 | 56 | |
| | | 2023-24 | 325 | 80 | 32 | 437 | 39 | 45 | 0 | 84 | |
| | Total | | 1320 | 235 | 152 | 1707 | 80 | 109 | 0 | 189 | |

| SI. No. | Name of the Institute | Academic Year | Total N | umber o | f Sanction | ed Seats | Total Number of Vacant Seats | | | |
|---------|-----------------------|---------------|------------|---------|------------|----------|------------------------------|------|-------|-------|
| 31. NO. | Name of the institute | Academic real | U.G. | P.G. | Ph.D. | Total | U.G. | P.G. | Ph.D. | Total |
| | | 2019-20 | 160 | 60 | 9 | 229 | 9 | 34 | 0 | 43 |
| | | 2020-21 | 160 | 60 | 19 | 239 | 4 | 5 | 0 | 9 |
| 29 | Sikkim | 2021-22 | 160 | 68 | 14 | 242 | 10 | 15 | 0 | 25 |
| | | 2022-23 | 160 | 60 | 45 | 265 | 4 | 48 | 0 | 52 |
| | | 2023-24 | 160 | 60 | 13 | 233 | 14 | 31 | 0 | 45 |
| | Total | | 800 308 10 | | | 1208 | 41 | 133 | 0 | 174 |

| SI. No. | Name of the Institute | Academic Year | Total N | umber o | f Sanction | ed Seats | Total Number of Vacant Seats | | | | |
|----------|-----------------------|---------------|---------|---------|------------|----------|------------------------------|------|-------|-------|--|
| 31. 140. | Name of the institute | Academic real | U.G. | P.G. | Ph.D. | Total | U.G. | P.G. | Ph.D. | Total | |
| | | 2019-20 | 100 | 95 | 40 | 235 | 11 | 54 | 24 | 89 | |
| | | 2020-21 | 100 | 95 | 40 | 235 | 4 | 41 | 16 | 61 | |
| 30 | Uttarakhand | 2021-22 | 180 | 95 | 40 | 315 | 18 | 73 | 37 | 128 | |
| | | 2022-23 | 180 | 95 | 40 | 315 | 10 | 82 | 23 | 115 | |
| | | 2023-24 | 180 | 95 | 40 | 315 | 18 | 85 | 22 | 125 | |
| | Total | | 740 | 475 | 200 | 1415 | 61 | 335 | 122 | 518 | |

| Name of the Institute | Acadomic Voar | Total N | umber o | f Sanction | ed Seats | Total Number of Vacant Seats | | | | |
|-----------------------|----------------|--|--|---|---|---|--|--|---|--|
| Name of the institute | Academic real | U.G. | P.G. | Ph.D. | Total | U.G. | P.G. | Ph.D. | Total | |
| | 2019-20 | 486 | 0 | 54 | 540 | 24 | 0 | 18 | 42 | |
| | 2020-21 | 603 | 65 | 54 | 722 | 19 | 16 | 15 | 50 | |
| Andhra Pradesh | 2021-22 | 750 | 85 | 54 | 889 | 34 | 30 | 21 | 85 | |
| | 2022-23 | 750 | 85 | 54 | 889 | 34 | 70 | 34 | 138 | |
| | 2023-24 | 480 | 0 | 54 | 534 | 22 | 0 | 34 | 56 | |
| Total | | 3069 235 270 3574 | | | 133 | 116 | 122 | 371 | | |
| | Andhra Pradesh | 2019-20 2020-21 Andhra Pradesh 2021-22 2022-23 2023-24 | Andhra Pradesh Andhra | Andhra Pradesh Academic Year U.G. P.G. 2019-20 486 0 2020-21 603 65 2021-22 750 85 2022-23 750 85 2023-24 480 0 | Name of the Institute Academic Year U.G. P.G. Ph.D. 2019-20 486 0 54 2020-21 603 65 54 2021-22 750 85 54 2022-23 750 85 54 2023-24 480 0 54 | Andhra Pradesh 2021-22 750 85 54 889 2023-24 480 0 54 534 | Name of the Institute Academic Year U.G. P.G. Ph.D. Total U.G. 2019-20 486 0 54 540 24 2020-21 603 65 54 722 19 Andhra Pradesh 2021-22 750 85 54 889 34 2022-23 750 85 54 889 34 2023-24 480 0 54 534 22 | Name of the Institute Academic Year U.G. P.G. Ph.D. Total U.G. P.G. 2019-20 486 0 54 540 24 0 2020-21 603 65 54 722 19 16 Andhra Pradesh 2021-22 750 85 54 889 34 30 2022-23 750 85 54 889 34 70 2023-24 480 0 54 534 22 0 | Name of the Institute Academic Year U.G. P.G. Ph.D. Total U.G. P.G. Ph.D. 2019-20 486 0 54 540 24 0 18 2020-21 603 65 54 722 19 16 15 Andhra Pradesh 2021-22 750 85 54 889 34 30 21 2022-23 750 85 54 889 34 70 34 2023-24 480 0 54 534 22 0 34 | |

| SI No | Name of the Institute | Acadomic Voar | Total Number of Sanctioned Seats | Total Number of Vacant Seats |
|-------|-----------------------|-----------------|----------------------------------|------------------------------|
| SINO | Name of the institute | □ ∆cademic Year | | |

RSUQ NO.3551 Vacant Positions in NITs, IITs, Super-Speciality and Medical Institutions

| 51. NO. | Name of the institute | Academic fear | U.G. | P.G. | Ph.D. | Total | U.G. | P.G. | Ph.D. | Total |
|---------|-----------------------|---------------|------|------|-------|-------|------|------|-------|-------|
| | | 2019-20 | 727 | 640 | 182 | 1549 | 20 | 247 | 75 | 342 |
| | | 2020-21 | 764 | 704 | 200 | 1668 | 39 | 158 | 97 | 294 |
| 32 | IIEST Shibpur | 2021-22 | 764 | 704 | 200 | 1668 | 18 | 219 | 107 | 344 |
| | | 2022-23 | 764 | 704 | 200 | 1668 | 32 | 324 | 94 | 450 |
| | | 2023-24 | 764 | 704 | 200 | 1668 | 27 | 442 | 94 | 563 |
| | Total | | 3783 | 3456 | 982 | 8221 | 136 | 1390 | 467 | 1993 |

| SI. No. | Name of the Institute | Academic Year | Total N | umber of | f Sanction | ed Seats | Tot | al Numbe | er of Vac | ant Seats |
|---------|-----------------------|---------------|---------|----------|------------|----------|------|----------|-----------|-----------|
| 31. NO. | Name of the institute | Academic rear | U.G. | P.G. | Ph.D. | Total | U.G. | P.G. | Ph.D. | Total |
| | | 2019-20 | 20813 | 12899 | 2965 | 36677 | 766 | 3925 | 421 | 5112 |
| | | 2020-21 | 23628 | 14831 | 2614 | 41073 | 704 | 2640 | 561 | 3905 |
| 1 | Sub Total | 2021-22 | 24027 | 15137 | 2775 | 41939 | 802 | 3815 | 696 | 5313 |
| | | 2022-23 | 24024 | 15070 | 2981 | 42075 | 827 | 5394 | 812 | 7033 |
| | | 2023-24 | 24172 | 15713 | 3119 | 43004 | 968 | 6582 | 771 | 8321 |
| | Total | | 116664 | 73650 | 14454 | 204768 | 4067 | 22356 | 3261 | 29684 |



NATIONAL INSTITUTE OF TECHNOLOGY SRINAGAR

(An autonomous Institute of National Importance under the aegis of Ministry of Education, Govt. of India)

हजरतबल, श्रीनगर,जम्मू-कश्मीर, 190006,भारत Hazratbal, Srinagar Jammu and Kashmir, 190006, INDIA

Technical Section - III (NITs Desk), Department of Higher Education, Ministry of Education (Shiksha Mantralaya), Government of India, Room No.435, C - Wing, Shastri Bhawan, New Delhi - 110115

Subject: Inputs for provisionally admitted Rajya Sabha Question Dy. No. S1010/U580 for 07.02.2024 regarding "Sexual Harassment in Higher Education Institutions"

Sir,

This has reference to an email dated Feb 1, 2024, received from NITs Division of MoE regarding the above-cited subject. In this regard, the required information pertaining to NIT Srinagar is as under:

| Information Sought | Reply |
|--|---|
| (a) whether all the central universities, IITs, IIITs, IIMs, and NITs have an Internal Complaints Committee (ICC), if so, the details thereof, institute-wise; | Yes, the committee was constituted in Aug 2014 |
| (b) if not, the reasons therefor; | - |
| (c) the details of the number of vacant positions on the ICC panels, institute-wise and | None |
| (d) the details of the sexual harassment cases reported by students, faculty and non-faculty staff in the central universities, IITs, IIITs, IIMs, and NITs, institute-wise, year-wise, in the past ten years; | 10 |
| (e) the details of the action taken on the above-mentioned cases, along with the details of cases resolved | The complete details are attached at Annexure A |

With regards,



NATIONAL INSTITUTE OF TECHNOLOGY SRINAGAR

(An autonomous Institute of National Importance under the aegis of Ministry of Education, Govt. of India)

हजरतबल, श्रीनगर,जम्मू-कश्मीर, 190006,भारत Hazratbal, Srinagar Jammu and Kashmir, 190006, INDIA

Annexure A

| S. No | Matter | ICC Report Date | Action Taken |
|----------|---|-----------------------|--|
| 1 | Ms. Sriya (Student) vs Raees Hamid (Temporary Faculty) | 17-05-2019 | Alleged Faculty Member was terminated with immediate effect. |
| 2 | Dr. Neyaz Ahmad Sheikh Vs Dr. Zamrooda Jabeen (Both Permanent Faculty Members) | 06-02-2020 | Alleged faculty member was removed as HoD of the department. |
| 3 | Iqra Akhbar (Temporary Faculty) Vs Dr. Faisal Qayoom (Permanent Faculty Member) | 12-03-2020 | Allegations made by the complainant were found baseless and not on merit. Hence, no action was taken. |
| 4 | Dr. Kowsar Majid Vs Dr. Tanweer Jalal (Both Permanent Faculty Members) | 26-05-2021 | Dr. Tanweer Jalal apologised and accepted his mistake and both parties settled. |
| 5 | Marya Andleeb (Student) Vs Dr. Farhad Illahi (Permanent Faculty Member) | 26-07-2021 | The committee could not establish the facts as such the committee arrived at the conclusion that the charges against Faculty are baseless. |
| 6 | Nimaan Imtiyaz Vs Arif Shah (Both Research Scholars) | 12-12-2022 | Sexual Harassment was not established. However, the respondent being ex Research scholar of the Institute, has been kept out of the bounds of campus owing to his rude behaviour. |
| 7 | Aparna Kashayp Vs Arpit Anand & Others (All Students) | 03-05-2023 | The respondent faced academic debarment from the Institute for the spring semester of 2023. However, due to the sustained repetition of the same behaviour, the respondent is currently under debarment from the Institute for a duration of one year. |
| 8 | Sonam Sharma Vs Abhinna Kumar (Students) | 25-05-2023 | Warning was served to all to refrain from online bullying of their fellow students. Further, one unofficial WhatsApp group was instructed to be deleted with immediate effect. |
| 9 | Safoora Shabir Vs Sumit Kumar (Both Research Scholars) | 16-11-2023 | Two preliminary meetings have been conducted, and the case is under process. |
| 10 | Sadaf Rauf (Student) Vs Dr. Nasir Fareed Butt (Permanent Faculty Member) | 22-11-2023 | The respondent Faculty Member is being served a formal warning to refrain from indulging unprofessional behaviour towards women. |



NATIONAL INSTITUTE OF TECHNOLOGY SRINAGAR

(An autonomous Institute of National Importance under the aegis of Ministry of Education, Govt. of India)

हजरतबल, श्रीनगर,जम्मू-कश्मीर, 190006,भारत Hazratbal, Srinagar Jammu and Kashmir, 190006, INDIA

Technical Section - III (NITs Desk), Department of Higher Education, Ministry of Education (Shiksha Mantralaya), Government of India, Room No.435, C - Wing, Shastri Bhawan, New Delhi - 110115

Subject: Rajya Sabha Unstarred Question No. 507 for 07.02.2024 asked by Shri Sandeep Kumar

Pathak regarding Recruitment of Assistant Professor

Sir,

This has reference to email dated Tue, 6 Feb, 2024, received from **NITs Division of MoE** regarding above cited subject. In this regard, required information pertaining to NIT Srinagar is as under:

| Information Sought | Reply |
|---|----------------|
| (a) whether Government plans to recruit Assistant Professors of Universities/Colleges through a centralized transparent process like recruitment of administrators through the Union Public Service Commission, if so, the details thereof, if not, the reasons for the same; and | Not Applicable |
| (b) whether Government has conducted any study or constituted any committee to assess the process and limitation of current recruitment of Assistant Professors based on an interview (after primary qualification of NET) between 2014-2019 & 2019-24, if so, the details of such research agency/commission and the findings along with the recommendation, if not, the reasons for the same? | Not Applicable |

With regards,



NATIONAL INSTITUTE OF TECHNOLOGY SRINAGAR

(An autonomous Institute of National Importance under the aegis of Ministry of Education, Govt. of India)

हजरतबल, श्रीनगर,जम्मू-कश्मीर, 190006,भारत Hazratbal, Srinagar Jammu and Kashmir, 190006, INDIA

Technical Section - III (NITs Desk), Department of Higher Education, Ministry of Education (Shiksha Mantralaya), Government of India, Room No.435, C - Wing, Shastri Bhawan, New Delhi - 110115

Subject: Lok Sabha Unstarred Diary No. 623 for answer on 05.02.2024 regarding Vacant Post of Professors/Associate Professors and Assistant Professors

Sir,

This has reference to email dated Tue, 30 Jan, 2024, received from **NITs Division of MoE** regarding above cited subject. In this regard, required information pertaining to NIT Srinagar is as under:

| Simugur is as under: | |
|--|--|
| Information sought | Reply |
| (a) the details of OBC, SC, ST backlog vacancies of | Annexure-I |
| Professors, Associate Professors and Assistant | |
| Professors belonging to OBC, Scheduled Castes and | |
| Scheduled Tribes in various Central Universities, | |
| Institutions and IITs in the country during the last 5 | |
| years as on 31st March every year (2019-2024); | |
| Year-wise; | |
| (b) whether the Government contemplated/initiated | Not applicable |
| action against IITs and CUs for not adhering to the | |
| provisions of The Central Educational Institutions | |
| (Reservation in Teachers' Cadre) Act, 2019 | |
| (c) if so, the details thereof; and | - |
| (d) the reasons for non-fulfilment of backlog | The backlog vacancies have occurred |
| vacancies as per Act? | due to non-availability of suitable |
| | candidates belonging to reserved |
| | categories in the previous recruitment |

With regards,



NATIONAL INSTITUTE OF TECHNOLOGY SRINAGAR

(An autonomous Institute of National Importance under the aegis of Ministry of Education, Govt. of India)

हजरतबल, श्रीनगर,जम्मू-कश्मीर, 190006,भारत Hazratbal, Srinagar Jammu and Kashmir, 190006, INDIA

Annexure-I

<u>Information regarding backlog reserved vacancies of SCs/STs/OBCs</u>

| SL No | Name of NITs | Years | Assoc Sched Unive | iate Pro luled o rsities, | ofessor castes Institut | s and A and So | ssistan chedule d IITs ii | t Profes d Tribe | cancies sors bele s in vo ountry de | onging t | o OBC, Central | | |
|----------|-----------------|---------|-------------------------|--|-------------------------------|----------------|---------------------------------|---------------------|--|----------|-------------------|--|--|
| | | | Pr | Professors Assistant Profes Professors | | | | | | | | | |
| | | | SC | ST | ОВС | sc | ST | ОВС | SC | ST | OBC | | |
| | | 2019-20 | 0 | 0 | 0 | 0 | 0 | 0 | 0 | 0 | 0 | | |
| | | 2020-21 | 0 | 0 | 1 | 2 | 1 | 3 | 2 | 4 | 3 | | |
| 16 | Srinagar | 2021-22 | 0 | 0 | 1 | 2 | 1 | 3 | 2 | 4 | 3 | | |
| | | 2022-23 | 0 | 0 | 1 | 2 | 1 | 3 | 1 | 4 | 3 | | |
| | | 2023-24 | 0 | 0 | 1 | 2 | 1 | 3 | 1 | 4 | 3 | | |

| | | | | | NIT | Division | | | | | |
|------------|-----------------|-------------|---------------|---------------|-------------------------------|-------------------------------|---------------------------|-----|-------|--|--|
| | | Number of r | eserved categ | ory candidate | es who were n NITs and III | ot found suita EST Shibpur | Action taken for ensuring | | | | |
| SI. No. | Name of NITs | | Faculty | | Total | | Non- Faculty | , | Total | adequate representation of reserved category candidates on teaching posts in NITs and IIEST Shibpur | |
| | | sc | ST | ОВС | | sc | ST | ОВС | | III 201 Gillippal | |
| 1 | NIT- Agartala | | | | 0 | | | | 0 | | |
| 2 | NIT- Allahabad | 20 | 1 | 24 | 45 | 0 | 0 | 0 | 0 | ar basis. Faculty recruitment (under Rolling Advertisement) is in process | |
| 3 | NIT- Bhopal | 0 | 0 | 0 | 0 | 0 | 0 | 0 | 0 | nder process for the post published during last year. | |
| 4 | NIT- Calicut | | | | 0 | | | | 0 | | |
| 5 | NIT-Durgapur | | | | 0 | | | | 0 | | |
| 6 | NIT- Hamirpur | 0 | 0 | 0 | 0 | 0 | 0 | 0 | 0 | | |
| 7 | NIT- Jaipur | 0 | 0 | 0 | 0 | 0 | 0 | 0 | 0 | ne faculty and non-teaching positions are under process. | |
| 8 | NIT- Jalandhar | 4 | 7 | 10 | 21 | 0 | 0 | 0 | 0 | | |
| 9 | NIT- Jamshedpur | 12 | 6 | 24 | 42 | 0 | 0 | 0 | 0 | nt Posts are advertised on regular basis aculty Recruitment is under process | |
| 10 | NIT-Kurukshetra | | | | 0 | | | | 0 | | |
| 11 | NIT- Nagpur | 0 | 0 | 0 | 0 | 0 | 0 | 0 | 0 | | |
| 12 | NIT- Patna | 2 | 0 | 6 | 8 | 0 | 0 | 1 | 1 | | |
| 13 | NIT- Raipur | 0 | 0 | 0 | 0 | 0 | 0 | 0 | 0 | In NIT Raipur, the Reservation Rosters for the post of faculty and non-faculty are followed as per the rules from Central Government of India and candidates belonging to the reserved catergories are appointed against the reserved vacancies earmarked for them. Even in the recruitments held in last around one year for the post of faculty, 05 posts of ST, 16 posts of SC and 23 posts of OBC have been filled and in the recent non-teaching recruitments, 02 ST, 05 SC and 04 OBC candidates were given appointment letters. Futher, the interviews for the post of Assistant Professors are currently going-on in the Institute and the candidates against the reserved vacancies will be filled. | |
| 14 | NIT-Rourkela | | | | 0 | | | | 0 | | |
| 15 | NIT- Silchar | 32 | 7 | 16 | 55 | | | | 0 | nt Posts are advertised on regular basis | |
| 16 | NIT- Srinagar | 8 | 2 | 20 | 30 | 0 | 0 | 0 | 0 | | |
| 17 | NIT- Surat | | | | 0 | | | | 0 | | |
| 18 | NIT- Surathkal | | | | 0 | | | | 0 | | |

| | | Number of r | eserved categ | ory candidate | | ot found suita EST Shibpur | Action taken for ensuring adequate representation of | | | |
|------------|------------------------|-------------|---------------|---------------|-------|-------------------------------|--|-----|---------|--|
| SI. No. | Name of NITs | | Faculty | | Total | | Non- Faculty | | Total | reserved category candidates on teaching posts in NITs and IIEST Shibpur |
| | | sc | ST | ОВС | lotai | sc | ST | ОВС | - Total | IIES1 SIIIDPUR |
| 19 | NIT- Tiruchirappalli | 0 | 0 | 0 | 0 | 0 | 0 | 0 | 0 | nt Posts are advertised on regular basis -Faculty Recruitement is under process. |
| 20 | NIT-Warangal | 9 | 3 | 26 | 38 | 17 | 4 | 32 | 53 | |
| 21 | NIT- Arunachal Pradesh | 0 | 0 | 0 | 0 | 0 | 0 | 0 | 0 | |
| 22 | NIT- Delhi | 0 | 1 | 1 | 2 | 0 | 0 | 1 | 1 | Posts are advertised on regular basis |
| 23 | NIT-Goa | 0 | 0 | 0 | 0 | 0 | 0 | 0 | 0 | |
| 24 | NIT-Manipur | 0 | 0 | 0 | 0 | 0 | 0 | 0 | 0 | |
| 25 | NIT-Meghalaya | 0 | 0 | 0 | 0 | 0 | 0 | 0 | 0 | |
| 26 | NIT- Mizoram | 1 | 0 | 1 | 2 | 0 | 0 | 1 | 1 | ised during December, 2023 after a |
| 27 | NIT- Nagaland | | | | 0 | | | | 0 | |
| 28 | NIT-Puducherry | 0 | 0 | 0 | 0 | 0 | 0 | 0 | 0 | |
| 29 | NIT- Sikkim | 0 | 0 | 0 | 0 | 0 | 0 | 0 | 0 | |
| 30 | NIT- Uttarakhand | | | | 0 | | | | 0 | |
| 31 | NIT- Andhra Pradesh | 0 | 0 | 0 | 0 | 0 | 0 | 0 | 0 | 24 Vacant posts as per the Roster register of the Institute were notified in the month of October, 2023. Currently scrutiny is under process. Roster is approved as per the existing guidelines. |
| 32 | IIEST Shibpur | 26 | 0 | 13 | 39 | | | | 0 | Advertisements for the recruitment of vacant faculty positions to clear the Backlog Reserved vacancies have been published and the applications received are currently under process. |
| | Total | 114 | 27 | 141 | 282 | 17 | 4 | 35 | 56 | |



NATIONAL INSTITUTE OF TECHNOLOGY SRINAGAR

(An autonomous Institute of National Importance under the aegis of Ministry of Education, Govt. of India)

हजरतबल, श्रीनगर,जम्मू-कश्मीर, 190006,भारत Hazratbal, Srinagar Jammu and Kashmir, 190006, INDIA

Technical Section - III (NITs Desk), Department of Higher Education, Ministry of Education (Shiksha Mantralaya), Government of India, Room No.435, C - Wing, Shastri Bhawan, New Delhi - 110115

Subject: RSUSQ No. 1143 for 13.12.2023 regarding Lateral Entry in teaching

Sir,

This has reference to email dated Mon, 11 Dec, 2023, received from **NITs Division of MoE** regarding above cited subject. In this regard, required information pertaining to NIT Srinagar is as under:

| Information Sought | Reply |
|--|-------|
| (a) the total number of persons appointed so far as "Professors of Practice" in the higher educational institutions by way of lateral entry recruitment recently introduced by UGC as per National Education Policy 2020 | Nil |
| (b) the details thereof, State-wise and category-wise; | Nil |
| (c)whether extant reservation policy is applicable for such recruitments; | Nil |
| (d) if not, the reasons therefor; | Nil |
| (e) the number of persons belonging to SC, ST and OBC categories appointed as 'Professors of Practice" till date either under general category or under reservation category | Nil |
| (f) the details thereof, State-wise and category-wise | Nil |

With regards,

| | NIT DIVISION | | | | | | | | | | | | | | | | | | | | | | | | | | | | | |
|---------------|---------------------------|---|--------------------------------|-------|------|--------------|-----------|----|-----|--------------|----------------|--------------------------|-------|------|---------|----------|------|-------|------|---------|---------|------|-------|--|--------------------|------------------|---------------------|------------------------------------|-----------------------|--------------|
| | | Rajya Sabh Unstarred Q No. 1159 for 13.12.2023 regarding EWS faculty for Associate professors in Central Universities | | | | | | | | | | | | | | | | | | | | | | | | | | | | |
| | | Number of Approved EWS Faculty The number of faculty position for Associate Professors and Professors under EWS filled in last four years and how many remain vacant The percentage of Assistant Professor post under EWS vacant in | | | | | | | | | | ssistant VS vacant in | | | | | | | | | | | | | | | | | | |
| SI. No. | Name of NITs | EWST | acuity | Assoc | | ofesso ip | or filled | | Ass | ociate Va | Profes cant | sor | | P | rofesso | r filled | up | Total | P | rofesso | r Vacaı | nt | | | NIT'S? | | | | | |
| | | Associate Professor | Professor | 2021 | 2022 | | 3 2024 | | | 2022 | | 2024 | Total | 2021 | 2022 | | 2024 | | 2021 | 2022 | | 2024 | Total | Total Assistant Prof recruited under EWS | Vacancy ocurred | % of vacancy | | | | |
| | NIT- Agartala | 6 | 3 | 0 | 0 | 0 | | 0 | | | 6 | | 6 | 0 | 0 | 0 | 0 | 0 | | | 3 | | 3 | 4 | 8 | 66.66% | | | | |
| 2 | NIT- Allahabad | 10 | 5 | 0 | 0 | 0 | - | 0 | | 10 | | - | 10 | 0 | 0 | 0 | - | 0 | | 5 | | - | 5 | 4 | 15 | 78.94 | | | | |
| 3 | NIT- Bhopal | As per current vacancies | As per current vacancies | 0 | 0 | 0 | - | 0 | 0 | 0 | 2 | - | 2 | 0 | 0 | 0 | - | 0 | 0 | 0 | 1 | - | 1 | 0 | 4 | 10% | | | | |
| 4 | NIT- Calicut | 0 | 0 | 0 | 0 | 0 | 0 | 0 | 0 | 0 | 0 | 0 | 0 | 0 | 0 | 0 | 0 | 0 | 0 | 0 | 0 | 0 | 0 | 5 | 10 | 50% | | | | |
| 5 | NIT-Durgapur | | | | | | | 0 | | | | | 0 | | | | | 0 | | | | | 0 | | | | | | | |
| 6 | NIT- Hamirpur | 1 | 2 | 0 | 0 | 0 | - | 0 | 0 | 1 | 1 | 0 | 2 | 0 | 0 | 0 | - | 0 | 0 | 2 | 2 | - | 4 | 1 | 3 | 75% | | | | |
| 7 | NIT- Jaipur | 5 | 2 | 0 | 0 | 0 | 5 | 5 | 0 | 0 | 5 | 0 | 5 | 0 | 0 | 0 | | 0 | | | 2 | | 2 | 0 | 12 | 100 | | | | |
| 8 | NIT- Jalandhar | 0 | 1 | 0 | 0 | 0 | 0 | 0 | 1 | 0 | 0 | 0 | 1 | 0 | 0 | 0 | 0 | 0 | 0 | 0 | 0 | 0 | 0 | 3 | 8 | 72 | | | | |
| 9 | NIT- Jamshedpur | | | | | | | 0 | | | | | 0 | | | | | 0 | | | | | 0 | | | | | | | |
| _ | NIT- Kurukshetra | 6 | 6 | 0 | 0 | 0 | 0 | 0 | 6 | 6 | 6 | 6 | 24 | 0 | 0 | 0 | 0 | 0 | 6 | 6 | 6 | 6 | 24 | 1 | 16 | 94.11 | | | | |
| | NIT- Nagpur | 0 | 0 | 0 | 0 | 0 | _ | 0 | 0 | 0 | 0 | 0 | 0 | 0 | 0 | 0 | 0 | 0 | 0 | 0 | 0 | 0 | 0 | 4 | 1 | 10 | | | | |
| | NIT- Patna | 1 | 0 | 0 | 0 | 0 | | 0 | 0 | 0 | 0 | 0 | 0 | 0 | 0 | 0 | 0 | 0 | 0 | 0 | 0 | 0 | 0 | 1 | 2 | 50 | | | | |
| | NIT- Raipur | 3 | 2 | 0 | 0 | 0 | | 0 | 3 | 3 | 3 | 3 | 12 | 0 | 0 | 0 | 0 | 0 | 2 | 2 | 2 | 2 | 8 | 2 | 2 | 50 | | | | |
| - | NIT-Rourkela | 1 | 0 | 0 | 0 | 0 | | 0 | 0 | 1 | 1 | 1 | 3 | 0 | 0 | 0 | 0 | 0 | 0 | 0 | 0 | 0 | 0 | 0 | 10 | 100 | | | | |
| $\overline{}$ | NIT- Silchar | 0 | 0 | 0 | 0 | 0 | | 0 | 0 | 0 | 0 | 0 | 0 | 0 | 0 | 0 | 0 | 0 | 0 | 0 | 0 | 0 | 0 | 2 | 3 | 60 | | | | |
| 16 | NIT- Srinagar | 1 | 0 | 0 | 0 | 0 | _ | 0 | 0 | 0 | 1 | 0 | 1 | 0 | 0 | 0 | 0 | 0 | 0 | 0 | 0 | 0 | 0 | 1 | 2 | 50 | | | | |
| | NIT- Surat | 1 | 0 | 0 | 0 | 0 | 0 | 0 | 0 | 0 | 1 | 0 | 1 | 0 | 0 | 0 | 0 | 0 | 0 | 0 | 0 | 0 | 0 | 2 | 5 | 10 | | | | |
| 18 | NIT- Surathkal | | | _ | _ | - | | 0 | 1 | | _ | | 0 | | | | | 0 | | | | | 0 | | | | | | | |
| 19 | NIT- Tiruchirappalli | 0 | 0 | 0 | 0 | 0 | 0 | 0 | 0 | 0 | 0 | 0 | 0 | 0 | 0 | 0 | 0 | 0 | 0 | 0 | 0 | 0 | 0 | 3 | 2 | 10 | | | | |
| 20 | NIT-Warangal | 8 | 3 | 0 | 0 | 0 | 0 | 0 | 0 | 5 | 8 | 0 | 13 | 0 | 3 | 3 | 0 | 6 | 3 | 0 | 0 | 0 | 3 | 1 | 15 | 93% | | | | |
| | NIT- Arunachal Pradesh | 0 | 0 | 0 | 0 | 0 | 0 | 0 | 0 | 0 | 0 | 0 | 0 | 0 | 0 | 0 | 0 | 0 | 0 | 0 | 0 | 0 | 0 | 1 | 0 | | | | | |
| | NIT- Delhi | 1 | 0 | 0 | 0 | 0 | | 0 | 0 | 0 | 0 | 1 | 1 | 0 | 0 | 0 | 0 | 0 | 0 | 0 | 0 | 0 | 0 | 0 | 1 | 18.18 | | | | |
| - | NIT-Goa | 2 | 0 | 0 | 0 | 0 | | 0 | 0 | 0 | 2 | 0 | 2 | 0 | 0 | 0 | 0 | 0 | 0 | 0 | 2 | 0 | 2 | 0 | 1 | | | | | |
| | NIT-Manipur | 1 | 0 | 0 | 0 | 0 | | 0 | 0 | 0 | 1 | 0 | 1 | 0 | 0 | 0 | 0 | 0 | 0 | 0 | 0 | 0 | 0 | 0 | 0 | 0 The vacant | ost has already bee | n advertised however the Interview | w process is yet to I | be conducted |
| - | NIT-Meghalaya | 0 | 0 | 0 | 0 | 0 | | 0 | 0 | 0 | 0 | 0 | 0 | 0 | 0 | 0 | 0 | 0 | 0 | 0 | 0 | 0 | 0 | 0 | 1 | | | | | |
| | NIT- Mizoram | 0 | 0 | 0 | 0 | 0 | 0 | 0 | 0 | 0 | 0 | 0 | 0 | 0 | 0 | 0 | 0 | 0 | 0 | 0 | 0 | 0 | 0 | 0 | 0 | 0 | | | | |
| 27 | NIT- Nagaland | | | | 1 | | _ | 0 | | | | | 0 | | | | | 0 | | | | | 0 | | | | | | | |
| - | NIT-Puducherry | 2 | 1 | 0 | 0 | 0 | | 0 | 1 | 0 | 1 | - | 2 | 0 | 0 | 0 | - | 0 | 0 | 0 | 1 | - | 1 | 2 | 3 | 60% | | | | |
| 29 | NIT- Sikkim | 0 | 0 | 0 | 14 | 0 | 0 | 14 | 0 | 0 | 0 | 0 | 0 | 0 | 0 | 0 | 0 | 0 | 0 | 0 | 0 | 0 | 0 | 0 | 1 | 8% | | | | |
| 30 | NIT- Uttarakhand | 0 | 0 | 0 | 0 | 0 | 0 | 0 | 0 | 0 | 0 | 0 | 0 | 0 | 0 | 0 | 0 | 0 | 0 | 0 | 0 | 0 | 0 | 1 | 1 | 100% | | | | |
| 31 | NIT- Andhra Pradesh | 0 | 0 | 0 | 0 | 0 | 0 | 0 | 0 | 0 | 0 | 0 | 0 | 0 | 0 | 0 | 0 | 0 | 0 | 0 | 0 | 0 | 0 | 1 | 5 | 83.33% | | | | |
| 32 | IIEST Shibpur | 1 | 0 | 0 | 0 | 0 | - | 0 | 1 | 0 | 0 | - | 1 | 0 | 0 | 0 | 0 | 0 | 0 | 0 | 0 | - | 0 | 0 | 6 | 0 In the recruit | ment year 2022-23 | none found suitable under EWS of | ategory | |
| | Total | 50 | 25 | 0 | 14 | 0 | 5 | 19 | 22 | 16 | 38 | 11 | 87 | 0 | 3 | 3 | 0 | 6 | 16 | 10 | 19 | 8 | 53 | 39 | 137 | 53.43 | | | | |



NATIONAL INSTITUTE OF TECHNOLOGY SRINAGAR

(An autonomous Institute of National Importance under the aegis of Ministry of Education, Govt. of India)

हजरतबल, श्रीनगर,जम्मू-कश्मीर, 190006,भारत Hazratbal, Srinagar Jammu and Kashmir, 190006, INDIA

Technical Section - III (NITs Desk), Department of Higher Education, Ministry of Education (Shiksha Mantralaya), Government of India, Room No.435, C - Wing, Shastri Bhawan, New Delhi - 110115

Subject: RSUSQ No. 1143 for 13.12.2023 regarding Lateral Entry in teaching

Sir,

This has reference to email dated Mon, 11 Dec, 2023, received from **NITs Division of MoE** regarding above cited subject. In this regard, required information pertaining to NIT Srinagar is as under:

| Information Sought | Reply |
|--|-------|
| (a) the total number of persons appointed so far as "Professors of Practice" in the higher educational institutions by way of lateral entry recruitment recently introduced by UGC as per National Education Policy 2020 | Nil |
| (b) the details thereof, State-wise and category-wise; | Nil |
| (c)whether extant reservation policy is applicable for such recruitments; | Nil |
| (d) if not, the reasons therefor; | Nil |
| (e) the number of persons belonging to SC, ST and OBC categories appointed as 'Professors of Practice" till date either under general category or under reservation category | Nil |
| (f) the details thereof, State-wise and category-wise | Nil |

With regards,

NIT Division Rajya Sabha Unstarred Question No. 357 Dated 06.12.2023 **Recruitments under PwD- general Categories** Remarks Name of SI.No. **Assistant Professor Associate Professor Professor** Institute **Candidates Application Candidates Application** Candidates **Application** Received Selection Received Selection Received Selection Agartala 1 Allahabad 2 Bhopal 3 Calicut 4 Durgapur 5 Hamirpur 6 7 Jaipur Jalandhar 8 1 0 0 0 0 0 9 Jamshedpur 10 Kurukshetra 11 Nagpur 12 Patna 1 0 0 0 0 0 13 Raipur Rourkela 14 15 Silchar 16 Srinagar 18 1 0 0 0 0 17 Surat 18 Surathkal Tiruchirapalli 19 20 Warangal 21 Arunachal Pradesh 22 Delhi 23 Goa 0 0 0 0 0 ol 0

| 24 | Manipur | | | | | | | |
|----|----------------|----|---|---|---|---|---|-----|
| 25 | Meghalaya | | | | | | | |
| 26 | Mizoram | 0 | 0 | 0 | 0 | 0 | 0 | Nil |
| 27 | Nagaland | | | | | | | |
| 28 | Puducherry | | | | | | | |
| 29 | Sikkim | | | | | | | |
| 30 | Uttarakhand | | 0 | | 0 | | 0 | |
| 31 | Andhra Pradesh | | | | | | | |
| 32 | IIEST, Shibpur | | | | | | | |
| | Total | 20 | 1 | 0 | 0 | 0 | 0 | |

NATIONAL INSTITUTE OF TECHNOLOGY SRINAGAR

(An autonomous Institute of National Importance under the aegis of Ministry of Education, Govt. of India)

हजरतबल, श्रीनगर,जम्मू-कश्मीर, 190006,भारत Hazratbal, Srinagar Jammu and Kashmir, 190006, INDIA

Technical Section - III (NITs Desk), Department of Higher Education, Ministry of Education (Shiksha Mantralaya), Government of India, Room No.435, C - Wing, Shastri Bhawan, New Delhi - 110115

Subject: Admitted Lok Sabha Question No. 2954 for 07-08-2023 regarding "Achievement of NEP, 2020"

Sir,

This has reference to email dated Thu, 03 Aug, 2023, received from **NITs Division of MoE** regarding above cited subject. In this regard, required information pertaining to NIT Srinagar is as under:

| ormagar is as under. | | | |
|--|--------------------|--|--|
| Information Sought | Reply | | |
| a) The details of the significant achiever made after the announcement of NEP 202 the past 3 years; | | | |
| b) Whether the expected raise in investme public education system substantially the private partnership under NEP, 2020 is reduring the past three years and if so, the othereof; | rough alised NA | | |
| c) The details of the increased participation global Universities and research instantional through partnership and also on single instantity basis; and | titutes NA | | |
| d) Whether high performing Indian Universities are setting up their campuses in other coulom and whether Universities from top 100 for Universities in the world are setting up campuses in India as envisaged in NEP, and if so, the details thereof? | oreign NA | | |

With regards,

The details of the significant achievements made after the announcement of NEP 2020 for the past 3 years;

Following achievements have been made:

1. Adoption of Multiple exit policy for B.Tech. and M.Tech. programmes

(a). Multiple Exit Policy: B.Tech. Programme (4 Year Duration)

NIT Srinagar has adopted an exit policy with three intermediate exit points during the B.Tech. programme, as shown below.

| Exit | Minimum Requirement | Nomenclature of |
|-------------|----------------------------------|----------------------------|
| Level | | certification |
| Certificate | Successfully earned at least 40% | Certificate in |
| | credits. | e.g., Certificate in Civil |
| | | Engineering |
| Diploma | Successfully earned at least 55% | Diploma in |
| | credits. | e.g., Diploma in |
| | | Mechanical Engineering |
| Advance | Successfully earned at least 70% | Advance Diploma in |
| Diploma | credits. | |
| | | e.g., Advance Diploma in |
| | | Chemical Engineering |

A student can have a maximum of two exits during the entire programme obviously rejoining with a gap (not less than two academic semesters) after each exit. If a candidate wants to rejoin within a gap of less than two academic semesters he/ she has to surrender the already issued certificate/ Diploma. The maximum duration for completing B.Tech. programme including the gap between exit and rejoining should not be more than 8 (Eight) years.

(b). Multiple Exit Policy: M.Tech./ M.Sc. Programme (2 Year Duration):

A single intermediate exit point as shown below has been adopted by NIT Srinagar. Also the maximum duration of completion of programme should be 5 years for the students who have taken an intermediate exit and rejoined for acquiring the substantive M.Tech./M.Sc. degree.

| Exit | Minimum Requirement | Nomenclature of |
|----------|---------------------------------------|------------------------|
| Level | | certification |
| Post- | Successfully earned credits more than | PG Diploma in |
| Graduate | 50% but less than 100%. | |
| Diploma | | e.g.,PG Diploma in |
| | | Structural Engineering |

2. Creation of Academic bank of credits (ABC) in NAD (National Academic Depository)

From 2022 B.Tech. admission batch the students are being registered on ABC and their ABC IDs have been generated. For previous batches the degree certificates of B.Tech pass out batches of 2018,2019 and 2020 have been uploaded in NAD.

3. Accessibility

Most of the infrastructure (buildings, etc.) at the Institute has been made friendly for differently abled persons by way of provision of ramps and lifts.

4. Ph.D. Regulations

The Institute has adopted Ph.D. regulations which are in tune with NEP-2020. Direct Ph.D. after bachelors' degree has been introduced. Ph.D. for self financed candidates has been introduced.

5. Environmental Education

A core course on Environmental Studies has been introduced at first year B.Tech. level to enhance environmental awareness and sensitivity towards its conservation and sustainable development.

6. Online Courses for B Tech (at present 10 credits)

The students are required to opt for online courses like SWAYAM, NPTEL, etc. amounting to a maximum of 10 credits during their B.Tech. programme.

7. ERP based Governance

The Institute is using Enterprise Resource Planning softwares (ERP) for management of students from admission to award of degree. Recently from Autumn-2022 session the Institute has adopted the SAMARTH for mangement of academic progression of students. For earlier batches a different ERP was in place.

8. MOUs with Industry

The Institute has signed MOUs with following Industries:

- (i). Maruti Udyog Limited.
- (ii). National Highway Authority of India.
- (iii). Jammu and Kashmir Lake Conservation and Management Authority.
- (iv). Ministry of MSME Govt. of India. Through this Institute has liaison with many medium, small and micro industries.
- (v). Electronics Sector Skills Council of India (ESSCI)
- (vi). SAP Automations India Pvt. Ltd., New Delhi.
- (vii). Jani-IEF Entrepreneurship Foundation

9. Academic Collaboration with Indian and Foreign Higher Education Institutions

The Institute has academic and research collaboration with following foreign and national Institutes.

- (i). Russian Academy of Sciences.
- (ii). Texas University
- (iii). ESES Kentucky University, USA.
- (iv). Babol Noshirvani University of Technology (BNUT), Iran
- (v). SFAX University, Tunis.

- (vi). Tashkent University.
- (vii). Indian Institute of Technology, Delhi.
- (viii). Indian Institute of Technology, Hyderabad
- (ix). Indian Institute of Technology, Jammu.

10. Innovation, Incubation and Entrepreneurship Development Centre (IIEDC)

The IIEDC has been established to provide technical as well as financial assistance to the students' startups, idea generators, and grass roots innovators. The centre is committed to offer meaningful and impactful assistance to the startup ecosystem of the UT of Jammu and Kashmir.

IIED centre is presently carrying various activities like skill development, entrepreneurship support, incubation of ideas, development of grass root technologies, and so forth.

The IIEDC has a tinkering lab where youngsters can experiment with new ideas.

11. Smart India Hackathon (SIH):

NIT Srinagar is a member of the Smart India Hackathon (SIH) and has obtained a 3.5 * rating.

12. Creation of supportive learning environment by providing suitable resources and infrastructure

NIT Srinagar is constantly trying to enhance the student support facilities and upgrading the resources and infrastructure to improve the learning environment. The following student facilities are worth mentioning.

- (i) Upgradation of Classrooms by way of upgradation and conversion into smart classrooms.
- (ii) Augmenting the seating capacity of Girls Hostel by 120.
- (iii) Augmenting the seating capacity of Boys Hostel by 1000 through construction of Mega Hostel (Under Construction).



NATIONAL INSTITUTE OF TECHNOLOGY SRINAGAR

(An autonomous Institute of National Importance under the aegis of Ministry of Education, Govt. of India)

हजरतबल, श्रीनगर,जम्मू-कश्मीर, 190006,भारत Hazratbal, Srinagar Jammu and Kashmir, 190006, INDIA

Technical Section - III (NITs Desk), Department of Higher Education, Ministry of Education (Shiksha Mantralaya), Government of India, Room No.435, C - Wing, Shastri Bhawan, New Delhi - 110115

Subject: Lok Sabha Unstarred Question No. 2822 for 07-08-2023 regarding Funds for Research

& Training Facilities for Teachers – regarding

Sir,

This has reference to email dated Thu, 03 Aug, 2023, received from **NITs Division of MoE** regarding above cited subject. In this regard, required information pertaining to NIT Srinagar is as under:

[Information Sought]

[Poply]

| Information Sought | Reply | |
|---|--|--|
| a) The amount on research and training facilities for teachers since 2014 onwards to improve the quality of education as well as the level of research in the higher educational institutions and to further strengthen their performance in the grading provided by NAAC | Rs. 47,80,76,582/- | |
| b) Whether the selected teachers would learn about new technologies and innovations which could be applied while teaching the students, if so, the details thereof and present status thereof along with funds sanctioned/spent thereon till date, State-wise | Yes, the selected teachers at NIT Srinagar would have opportunities to learn about new technologies and innovations that can be applied while teaching the students. NIT Srinagar, like other notable institutions, aims to provide a conducive environment for professional growth and development. The institute organizes various workshops, seminars, and training programs (FDPs) specifically designed to enhance the teaching abilities of faculty members. Additionally, the teachers will also have access to research and development facilities where they can learn new technologies and teaching methodologies. The goal is to ensure that the teachers are well-equipped with the latest knowledge and skills, enabling them to effectively teach and engage students in the learning process. NIT Srinagar has smart classrooms which are equipped with all modern teaching aids such as smart boards, podiums, projectors, | |



NATIONAL INSTITUTE OF TECHNOLOGY SRINAGAR

(An autonomous Institute of National Importance under the aegis of Ministry of Education, Govt. of India)

हजरतबल, श्रीनगर,जम्मू-कश्मीर, 190006,भारत Hazratbal, Srinagar Jammu and Kashmir, 190006, INDIA

| | | high-Speed Internet, etc. NIT Srinagar also hires resource persons to train faculty in the use of the latest technology in teaching aids. |
|----|--|--|
| c) | If not, the reasons therefor and the steps being taken in future in coordination with the states; and | NA |
| d) | Whether the training will be imparted to the teachers in the prestigious Foreign Institutions with the Quacquarelli Symonds ranking of 1 to 100 and National Institutions with the NIRF work ranking of 1 to 100 and if so, the details thereof? | 02 Faculty Members of the Institute have been permitted to visit Foreign Institutions with QS ranking 179 and 326 under SIRE & SIRF fellowships respectively. In addition to it, 08 faculty members under Trainee Teacher Scheme have pursued/pursuing Ph.D from IIT Delhi having NIRF ranking of 02 |

With regards,



NATIONAL INSTITUTE OF TECHNOLOGY SRINAGAR

(An autonomous Institute of National Importance under the aegis of Ministry of Education, Govt. of India)

हजरतबल, श्रीनगर,जम्मू-कश्मीर, 190006,भारत Hazratbal, Srinagar Jammu and Kashmir, 190006, INDIA

Technical Section - III (NITs Desk), Department of Higher Education, Ministry of Education (Shiksha Mantralaya), Government of India, Room No.435, C - Wing, Shastri Bhawan, New Delhi - 110115

Subject: Lok Sabha admitted Starred Question No. *158 for 31-07-2023 regarding 'Permanent Academic Positions held by Women' – request for inputs

Sir,

This has reference to email dated Wed, 26 Jul, 2023, received from **NITs Division of MoE** regarding above cited subject. In this regard, required information pertaining to NIT Srinagar is as under:

| Information Sought | Reply |
|---|-------------------------|
| (a) whether the Government has a list of total number of women | Yes |
| who currently hold permanent academic positions in the Indian | |
| Universities and other academic Institutions of Eminence; | |
| (b) if so, the details thereof as compared to the total number of | No. of Men holding |
| men holding such positions in Indian Universities and other | Academic positions: 136 |
| academic Institutions of Eminence and if not, the reasons therefor; | |
| | No. of Women holding |
| | Academic positions: 25 |
| (c) the steps taken/being taken by the Government to increase the | NIA |
| gender diversity at these positions; | NA |
| (d) whether the Government is planning to launch a policy to | NIA |
| prioritize recruitment of women in such institutions; and | NA |
| (e) if so, the details thereof and if not, the reasons therefor? | NA |

With regards,



NATIONAL INSTITUTE OF TECHNOLOGY SRINAGAR

(An autonomous Institute of National Importance under the aegis of Ministry of Education, Govt. of India)

हजरतबल, श्रीनगर,जम्मू-कश्मीर, 190006,भारत Hazratbal, Srinagar Jammu and Kashmir, 190006, INDIA

Technical Section - III (NITs Desk), Department of Higher Education, Ministry of Education (Shiksha Mantralaya), Government of India, Room No.435, C - Wing, Shastri Bhawan, New Delhi - 110115

Subject: Inputs for Lok Sabha Admitted Unstarred Question No. 1708 due for answer on 31.07.2023 regarding-"Women Cells in HEIs"

Sir,

This has reference to email dated Wed, 26 Jul, 2023, received from **NITs Division of MoE** regarding above cited subject. In this regard, required information pertaining to NIT Srinagar is as under:

| Information Sought | Reply |
|--|--|
| (a) whether it is a fact that Government proposes to layout guidelines for Universities to ensure basic facilities and amenities for a secure environment for female students; | NA Nicitary & Education |
| (b) whether the Government has a proposal to recommend the setting up of women cells in Higher Educational Institutions for sensitization and policy implementation, monitoring and grievance redressal; and | Pertains to Ministry of Education. However, Internal Complaints Committee (ICC) has already been constituted under the Sexual Harassment of Women at Workplace (Prevention, Prohibition and Redressal) Act, 2013 for monitoring and grievance redressal of women at workplace. |
| (c) if so, the details of the guidelines and other steps being taken by the Government to make College and University campus safer for women and the details thereof? | NA |

With regards,



NATIONAL INSTITUTE OF TECHNOLOGY SRINAGAR

(An autonomous Institute of National Importance under the aegis of Ministry of Education, Govt. of India)

हजरतबल, श्रीनगर,जम्मू-कश्मीर, 190006,भारत Hazratbal, Srinagar Jammu and Kashmir, 190006, INDIA

Technical Section - III (NITs Desk), Department of Higher Education, Ministry of Education (Shiksha Mantralaya), Government of India, Room No.435, C - Wing, Shastri Bhawan, New Delhi - 110115

Subject: Lok Sabha Unstarred Question No. 1738 for 31-07-2023

Sir,

This has reference to email dated Wed, 26 Jul, 2023, received from **NITs Division of MoE** regarding above cited subject. In this regard, required information pertaining to NIT Srinagar is as under:

| Information Sought | Reply |
|--|--|
| (a) whether the Government has recently released the National Institutional Ranking Framework (NIRF) Ranking 2023 and if so, the details thereof; | Yes |
| (b) the institution that has secured top position in the ranking; | Indian Institute of Technology Madras |
| (c) whether conducting such ranking has helped in enhancing the quality and performance of Educational Institutions across the country and if so, the details thereof; | Yes, such rankings have helped enhancing the quality by way of sensitizing and evaluating Institutions on parameters like (a) Teaching, Learning & Resources, (b) Research & Professional Practice, (c) Outreach and Inclusivity, (d) Graduation Outcomes and (d) Perception. The Institutions are now directing their energy and efforts to better their performance on above mentioned parameters which in turn has enhanced the quality of education being imparted in these Institutions across the Country. |
| (d) whether the Government has taken any steps to improve the international ranking of the country's Educational institutes and if so, the details thereof; | Yes. The Educational Institutes are evaluated for NBA Accreditation criteria so as to make the Educational Institutes on par with international quality practices. The NBA accreditation of programmes is being done on Washington Accord. |
| (e) whether the Government has formulated any policy to promote the signing of agreements with Foreign Educational institutes; | NA |
| (f) if so, the details thereof; and | NA |
| (g) the steps taken by the Government to promote research in private and public sectors in close association with Universities? | NA |

With regards,



NATIONAL INSTITUTE OF TECHNOLOGY SRINAGAR

(An autonomous Institute of National Importance under the aegis of Ministry of Education, Govt. of India)

हजरतबल, श्रीनगर,जम्मू-कश्मीर, 190006,भारत Hazratbal, Srinagar Jammu and Kashmir, 190006, INDIA

Technical Section - III (NITs Desk), Department of Higher Education, Ministry of Education (Shiksha Mantralaya), Government of India, Room No.435, C - Wing, Shastri Bhawan, New Delhi - 110115

Subject: LSUQ NO. 529 dated 27.07.2023 on Use of Artificial Intelligence

Sir,

This has reference to email dated Thu, 20 Jul, 2023, received from **NITs Division of MoE** regarding above cited subject. In this regard, required information pertaining to NIT Srinagar is as under:

| Simagai is as under. | |
|--|--|
| Information Sought | Reply |
| (a) whether the Government concurs with the view that integrating Artificial Intelligence (AI), specifically Generative Pretrained Transformer (GPT), into the education system is a crucial step to keeping pace with the rapidly changing technological landscape; | Yes |
| (b) if so, the details of the steps that are proposed to be taken by the Government keeping in mind that it could also transform the traditional education model into a more personalised, adaptive, and effective learning experience and if not, the reasons therefor; | The proposed steps should be; To incorporate courses related to AI and Machine Learning for spreading the information and better understanding of AI. Teaching students and staff the utilization of GPT in constructive and useful way and incorporate it as a tool in teaching-learning process. The impact of AI and GPT would be the improved efficiency, enhanced creativity and increased accuracy. |
| (c) whether the Government is cognizant that educators can harness the power of Chat Generative Pre-training Transformer (ChatGPT) to monitor student progress, create customized learning paths, and provide targeted tutoring; (d) if so, the details of the steps proposed to be taken by the Government with this innovative | Yes With the use of AI and GPT, proposal is to |
| language model, along with other AI advancements, presents significant opportunities for content generation, answering student queries, grading assignments, and shaping the future of learning; | develop personalized learning material and tools for guidance and improvement of students weak in studies. This will also be used to develop an efficient administrative setup. |



NATIONAL INSTITUTE OF TECHNOLOGY SRINAGAR

(An autonomous Institute of National Importance under the aegis of Ministry of Education, Govt. of India)

हजरतबल, श्रीनगर,जम्मू-कश्मीर, 190006,भारत Hazratbal, Srinagar Jammu and Kashmir, 190006, INDIA

| (e) whether the Government proposes to address the challenges associated with Chat Generative Pre-training Transformer (ChatGPT)'s implementation to ensure effective learning outcomes and overcome potential inequities and distractions in the classroom; and | Yes | |
|--|---|--|
| (f) if so, the initiatives proposed to be taken by the Government in this regard and if not, the | The initiative proposed to address challenges associated with Chat GPT | |
| reasons therefor? | implementation is primarily to check the plagiarism from GPT generated texts and | |
| | excessive dependence on Chat GPT. This can be checked by having an AI based plagiarism checking software. | |

With regards,



NATIONAL INSTITUTE OF TECHNOLOGY SRINAGAR

(An autonomous Institute of National Importance under the aegis of Ministry of Education, Govt. of India)

हजरतबल, श्रीनगर,जम्मू-कश्मीर, 190006,भारत Hazratbal, Srinagar Jammu and Kashmir, 190006, INDIA

Technical Section - III (NITs Desk), Department of Higher Education, Ministry of Education (Shiksha Mantralaya), Government of India, Room No.435, C - Wing, Shastri Bhawan, New Delhi - 110115

Subject: Rajya Sabha Parliament Question No.U1310, S1989, U1400 to be answered on 26.072023 regarding Rising number of suicides in educational institutions

Sir,

This has reference to email dated Tue, 18 Jul, 2023, received from **NITs Division of MoE** regarding above cited subject. In this regard, required information pertaining to NIT Srinagar is as under:

| Information Sought | Reply |
|--|-------|
| (a) the number of suicides reported in higher education institutions including IITs, NITs, Central Universities and IISERs since the year 2014; | Nil |
| (b) the number of suicides due to caste discrimination and the plans of the Government to deal with the issue of increasing incidents of caste discrimination in educational institutions; and | Nil |
| (c) whether the Government has conducted any study to analyse the root cause behind the increasing number of suicides in educational institutions; if so, the details thereof and if not, the reasons therefor? | NA |

With regards,



NATIONAL INSTITUTE OF TECHNOLOGY SRINAGAR

(An autonomous Institute of National Importance under the aegis of Ministry of Education, Govt. of India)

हजरतबल, श्रीनगर,जम्मू-कश्मीर, 190006,भारत Hazratbal, Srinagar Jammu and Kashmir, 190006, INDIA

Technical Section - III (NITs Desk), Department of Higher Education, Ministry of Education (Shiksha Mantralaya), Government of India, Room No.435, C - Wing, Shastri Bhawan, New Delhi - 110115

Subject: Provisionally Admitted Question for the Lok Sabha - Starred Diary No- 1240 for

24.07.2023 - vacant posts under mission mode drive-reg

Sir,

This has reference to email dated Tue, 18 Jul, 2023, received from **NITs Division of MoE** regarding above cited subject. In this regard, required information pertaining to NIT Srinagar is as under:

| Information Sought | Reply |
|--|--|
| (a) whether the Government is proposing of filling up of all the vacant positions under Mission Mode drive across the country including Assam; | Yes |
| (b) if so, the details thereof; | Vacant Faculty Posts: 37 Vacant Non-Faculty Posts: 23 |
| (c) whether the Government is aware that a large number of REC Employees under various institutions are working under the Muster Roll scheme for quite a long time with a very low salary; | No such Employees in NIT Srinagar |
| (d) whether the Government is also aware that there is an urgent need for their permanent absorption under the Mission Mode drive so that their jobs may secure permanently; | NA |
| (e) whether the Government is proposing to consider them under Mission Mode drive; and | NA |
| (f) if so; the details thereof and if not, the reasons therefore | NA |

With regards,



NATIONAL INSTITUTE OF TECHNOLOGY SRINAGAR

(An autonomous Institute of National Importance under the aegis of Ministry of Education, Govt. of India)

हजरतबल, श्रीनगर,जम्मू-कश्मीर, 190006,भारत Hazratbal, Srinagar Jammu and Kashmir, 190006, INDIA

Technical Section - III (NITs Desk), Department of Higher Education, Ministry of Education (Shiksha Mantralaya), Government of India, Room No.435, C - Wing, Shastri Bhawan, New Delhi - 110115

Subject: LSUSQ No. 491 for 24.07.2023 regarding developing the New Future of Youth

Sir,

This has reference to email dated Wed, 19 Jul, 2023, received from **NITs Division of MoE** regarding above cited subject. In this regard, required information pertaining to NIT Srinagar is as under:

| Simagai is as ander. | T |
|---|---|
| Information Sought | Reply |
| (a) the efforts being made by the Government for developing the new future of youth through intellectual capabilities innovations and concrete | The Provisions for developing intellectual capabilities have been anyisograd in NEP 2020. The thoughtful |
| intellectual capabilities, innovations and concrete policies; | envisaged in NEP-2020. The thoughtful implementation of NEP-2020 in the Education Institutions shall ensure enhanced intellectual capabilities of future youth. Many schemes have been launched to promote Innovations, Incubation and Entrepreneurship development by the GoI such as research funding through DST under NIDHI, iTBI Scheme etc. |
| (b) the effort being made by the Government for making the country particularly, Gujarat self- reliant in the field of Higher Education in ensuing years; and | NA |
| (c) the efforts being made by the Government to transform the scenario of the country from brain drain to brain reservoir and make the country a storehouse of knowledge? | In order to transform the scenario of the country from brain drain to brain reservoir various prestigious fellowships like Ramanujan Fellowships, Inspire Faculty etc have been initiated by the Government in addition to the establishment of R&D Labs etc to make the country a storehouse of knowledge |

With regards,



NATIONAL INSTITUTE OF TECHNOLOGY SRINAGAR

(An autonomous Institute of National Importance under the aegis of Ministry of Education, Govt. of India)

हजरतबल, श्रीनगर,जम्मू-कश्मीर, 190006,भारत Hazratbal, Srinagar Jammu and Kashmir, 190006, INDIA

Technical Section - III (NITs Desk), Department of Higher Education, Ministry of Education (Shiksha Mantralaya), Government of India, Room No.435, C - Wing, Shastri Bhawan, New Delhi - 110115

Subject: Lok Sabha Unstarred Question No. 651 regarding Increase of Drug Abuse cases in Educational Institution - regarding

Sir,

This has reference to email dated Thu, 20 Jul, 2023, received from **NITs Division of MoE** regarding above cited subject. In this regard, required information pertaining to NIT Srinagar is as under:

| Information Sought | Reply |
|--|-------|
| (a) whether the Government is aware of the increasing cases of drug abuse in the educational institutions in the Country; | NA |
| (b) if so, the details thereof, State/UT-wise; | NA |
| (c) whether the Government has seized narcotics and psychotropic substances in educational institutions of the Country; and | Nil |
| (d) if so, the number of such cases reported during the last five years and current year, State/UT-wise and year-wise including Uttar Pradesh? | Nil |

With regards,



राष्ट्रीय प्रौद्योगिकी संस्थानश्रीनगर NATIONAL INSTITUTE OF TECHNOLOGY SRINAGAR

(An autonomous Institute of National Importance under the aegis of Ministry of Education, Govt. of India)

हजरतबल, श्रीनगर,जम्मू-कश्मीर, 19000**6,**भारत Hazratbal, Srinagar Jammu and Kashmir, 190006, INDIA

Technical Section - III (NITs Desk), Department of Higher Education, Ministry of Education (Shiksha Mantralaya), Govt. of India, Shastri Bhawan, New Delhi - 110115,

Subject: Lok Sabha Starred Question No. 441to be answered on 30.04.2023 regarding vacant posts in IITs/NITs - regarding.

Sir/Madam

This has reference to above cited subject. In this regard, the required information pertaining to National Institute of Technology Srinagar is as under:

| S. No. | Provision under Section 11 of NITSER Act | Present Position (Vacant/In position) | Vacant Since |
|-----------|--|--|--------------|
| 1. | Clause (a) – Chairperson, BoGs | Vacant | 25-11-2017 |
| 2. | Clause (d) – two State Government nominees | One vacant One In position | 30-11-2022 |
| 3. | Clause (e)- two Council's nominees | Vacant | 15-07-2019 |
| 4. | Clause (f) – two Senate nominees | In position | NA |
| 5. | Clause (g) – Director of IIT in whose zone the Institute is located or his nominee | In position | NA |

With regards,

Sd/-Prof. Kaiser Bukhari Registrar



राष्ट्रीय प्रौद्योगिकी संस्थानश्रीनगर NATIONAL INSTITUTE OF TECHNOLOGY SRINAGAR

(An autonomous Institute of National Importance under the aegis of Ministry of Education, Govt. of India)

हजरतबल, श्रीनगर,जम्मू-कश्मीर, 19000**6,**भारत Hazratbal, Srinagar Jammu and Kashmir, 190006, INDIA

Technical Section - III (NITs Desk), Department of Higher Education, Ministry of Education (Shiksha Mantralaya), Government of India, Room No.435, C - Wing, Shastri Bhawan, New Delhi - 110115

Subject: URGENT - Rajya Sabha Unstarred Question No. 2432 for 22.03.2023- reg

Sir,

This has reference to email dated Fri, 17 Mar 2023, received from **NITs Division of MoE** regarding above cited subject. In this regard, required information is as under:

| Information Sought | Reply |
|--|-------------|
| a) whether Government keeps the details of the students | Yes |
| being selected by the private institutions in the Country as | |
| part of placement course in the employment and job sector; | |
| b) if so, the details of the students selected | Annexure-I |
| during the last two years, year-wise, institute- | |
| wise and company-wise; | |
| c) the manner in which the impediments in the selection | Annexure-II |
| process of students are being removed by these private | |
| institutions, company-wise; and | |
| (d) the other reformative measures being taken by Government in the field of education and employment considering the bright future of the students? | Annexure-II |

With regards,

2018- 2022 offers

| S.No | Registration/Enrollment No. of the student in your institution | Name of the Student | Organization Placed in |
|------|--|---------------------|------------------------|
| 1. | 2017BCHE050 | Shakshi | BYJU'S |
| 2. | 2018BCHE002 | Gurcharan Maandi | Vedanta |
| 3. | 2018BCHE003 | Yawer Hameed | BYJU'S |
| 4. | 2018BCHE006 | Sheikh Mohd Wasif | Advantage Club |
| 5. | 2018BCHE008 | Abbas Ahmad | Vedanta |
| 6. | 2018BCHE009 | Aviral | Accenture |
| 7. | 2018BCHE010 | Akash Baghat | Cubastion |
| 8. | 2018BCHE011 | Junaid Shahnawaz | Skolar |
| 9. | 2018BCHE014 | Aga Syed Mohd | Chegg India |
| 10. | 2018BCHE015 | Irshad | JSW |
| 11. | 2018BCHE016 | Faheem Hameed | Deloitte |
| 12. | 2018BCHE023 | Aaqib Majeed | BYJU'S |
| 13. | 2018BCHE026 | Durgesh Meena | WIPRO |
| 14. | 2018BCHE031 | Wajid Shafeeq | BYJU'S |
| 15. | 2018BCHE032 | Rehan Ahmad | Vedanta |
| 16. | 2018BCHE033 | Taranum | Skolar |
| 17. | 2018BCHE037 | Chishti Manzoor | BYJU'S |
| 18. | 2018BCHE038 | Yamir Sajad | INTELLIPAAT |
| 19. | 2018BCHE039 | Ayush Kumar | Capgemini |
| 20. | 2018BCHE043 | Guguloth Sandeep | Skolar |
| 21. | 2018BCHE045 | Farmaan Khan | WIPRO |
| 22. | 2018BCHE046 | Rajan Kumar | Capgemini |
| 23. | 2018BCHE047 | Mohd Ravish | BYJU'S |
| 24. | 2018BCHE049 | Nadeem Akhter | Vedanta |
| 25. | 2018BCHE050 | Mohd Arif Sohil | Vedanta |
| 26. | 2018BCHE051 | Aman Kumar Verma | WIPRO |
| 27. | 2018BCHE053 | Kushagra Singh | Vedanta |
| 28. | 2018BCHE055 | Suhail Ahmad | BYJU'S |
| 29. | 2018BCHE058 | Sourav Chander | WIPRO |
| 30. | 2018BCHE060 | Aditi Mall | L&T |
| 31. | 2018BCHE062 | Sumit Kumar | BYJU'S |
| 32. | 2018BCHE064 | Piyush Kumar | WIPRO |
| 33. | 2018BCHE066 | Tanya | Vedanta |
| 34. | 2018BCHE067 | Abhishek Kumar | BYJU'S |
| 35. | 2018BCHE069 | Ankit Kumar | Cairn Oil and Gas |
| 36. | 2018BCHE072 | Rajnish Kumar Gupta | Skolar |
| 37. | 2018BCHE073 | Pappla Jagapathi | WIPRO |
| 38. | 2018BCHE074 | Nadupuru Sivakiran | Skolar |
| 39. | 2018BCHE075 | Aman Raj | WIPRO |

| | | ANNEXURE-I | |
|-----|-------------|--------------------|--------------------------|
| 40. | 2018BCHE076 | Pavan Kumar | Vedanta |
| 41. | 2018BCHE077 | Alisha Rao | BYJU'S |
| 42. | 2018BCHE080 | Divyanshu Pandey | Capgemini |
| 43. | 2018BCHE081 | Mihir Goswami | Infosys Systems Engineer |
| 44. | 2018BCHE082 | Sirjan Singh | BYJU'S |
| 45. | 2018BCHE083 | Ajit Kumar | Infosys Systems Engineer |
| 46. | 2018BCHE084 | Subham Kumar | WIPRO |
| 47. | 2018BCHE085 | Ashish Kumar | BYJU'S |
| 48. | 2018BCHE086 | Ambalika anand | Cairn Oil and Gas |
| 49. | 2018BCHE087 | Bushra Mukhdoomi | Vedanta |
| 50. | 2018BCSE001 | ATAL SHARMA | Capgemini |
| 51. | 2018BCSE002 | UMAIR AYUB | Not Placed |
| 52. | 2018BCSE003 | RAMANDEEP SINGH | YASH |
| 53. | | SHRESTHA | D: 1 1 . |
| | 2018BCSE004 | SRIVASTAVA | Bigbasket |
| 54. | 2018BCSE005 | MAHIN SAGOTRA | Capgemini |
| 55. | | MOHAMMAD | |
| | 2018BCSE006 | JEHANZAIB | BYJU'S |
| 56. | 2018BCSE008 | KOMAL CHALOTRA | WIPRO |
| 57. | 2018BCSE009 | ADITYA GUPTA | Sigmoid Analytics |
| 58. | 2018BCSE010 | PADMA CHOSPHEL | Capgemini |
| 59. | 2018BCSE013 | ANURAG TIWARI | Deloitte |
| 60. | 2018BCSE014 | MOIN MAJEED | Accenture |
| 61. | 2018BCSE016 | NIKSHAN SAMSYAL | Increff |
| 62. | 2018BCSE017 | AMANDEEP SINGH | ZS Associates |
| 63. | 2018BCSE020 | HIMANI | Cognizant |
| 64. | 2018BCSE021 | AHMED MALLA | Samsung R&D Noida |
| 65. | 20102022021 | SURYAPRAKASH | _ |
| | 2018BCSE022 | SINGH PATEL | OPTUM |
| 66. | 2018BCSE024 | DANISH FAYAZ NAJAR | Innominds |
| 67. | 2018BCSE025 | AROUSHA NAZIR | Sigmoid Analytics |
| 68. | | | JungleWorks by |
| | 2018BCSE026 | ASHISH KUMAR | ClickLabs |
| 69. | 2018BCSE027 | BHONU SHANKAR | WIPRO |
| 70. | 2018BCSE028 | OMAR SEYAM | BYJU'S |
| 71. | 2018BCSE029 | SUMIT KUMAR | Accenture |
| 72. | 2018BCSE030 | AYUSH DOGRA | Amazon |
| 73. | | DARSHDEEP KAUR | |
| | 2018BCSE031 | GILL | Accenture |
| 74. | 2018BCSE032 | NITISH BHARDWAJ | Capgemini |
| 75. | 2018BCSE033 | GUTTI MOUNIKA | IBM |
| 76. | 2018BCSE037 | AKSHAY KATTI | Vedanta |
| 77. | 2018BCSE042 | RAVINDER MEHRA | Amdocs |
| 78. | | KAISAR AHMAD | |
| | 2018BCSE043 | NAJAR | Samsung R&D |
| 79. | 2018BCSE047 | SHAHRUKH KHAN | Vedanta |
| 80. | 2018BCSE050 | ROQAIYYA | OPTUM |
| L . | | + | ļ |

| | | ANNEXURE-I | |
|------|-------------|--------------------------|-----------------------------|
| | | MAHMOOD | |
| 81. | 2018BCSE053 | MOHAMMAD UMMER SHEIKH | Sagacious IP |
| 82. | 2018BCSE057 | ANCHAL ANANTA BHANSE | Zensar |
| 83. | 2018BCSE058 | KISHAN ANAND | Amdocs |
| 84. | 2018BCSE059 | SHUBHAM BANGOTRA | YASH TECHNOLOGIES |
| 85. | 2018BCSE060 | SHAYAN ANSARI | Cogoport |
| 86. | 2018BCSE061 | SANJAY KUMAR | 314e Corp |
| 87. | 2018BCSE062 | MANISH GUPTA | Zensar |
| 88. | 2018BCSE063 | KUSHAL SIDDHARTH | OPTUM |
| 89. | 2018BCSE064 | ALIYA SHAIKH | OPTUM |
| 90. | 2018BCSE065 | JANARDHAN KARRAVULA | Samsung Data Systems |
| 91. | 2018BCSE066 | AEDIRA POOJITHA | Higher Studies(MS) |
| 92. | 2018BCSE067 | AYAAN MIR | HDFC Bank |
| 93. | 2018BCSE068 | ZOYA ARIEF | OPTUM |
| 94. | 2018BCSE069 | AADITYA RAJ | Increff |
| 95. | 2018BCSE070 | AMAN KUMAR | Samsung R&D |
| 96. | 2018BCSE071 | NARENDRA KUMAR | WIPRO |
| 97. | 2018BCSE072 | CHETANYA GUPTA | Publicis Sapient |
| 98. | 2018BCSE073 | NISTHA SINGH | BRILLIO |
| 99. | 2018BCSE074 | PRABHANSHU CHAUHAN | SAMSUNG |
| 100. | 2018BCSE075 | RAMAN KISHORE SINGH | 314e Corp |
| 101. | 2018BCSE076 | PRAMVEER | JungleWorks by ClickLabs |
| 102. | 2018BCSE077 | RAKESH | OPTUM |
| 103. | 2018BCSE078 | MOHIT KUMAR | WIPRO |
| 104. | 2018BCSE079 | SAZID MUGAL | Amdocs |
| 105. | 2018BCSE081 | SHIVANAND PRADHAN | Publicis Sapient |
| 106. | 2018BECE001 | Nilza Angmo | BYJU'S |
| 107. | 2018BECE002 | Syed Aga Hadi Riza | HDFC Bank |
| 108. | 2018BECE003 | Mohit Gorka | Vedanta |
| 109. | 2018BECE005 | Nalam Jaya Sankar Aditya | HDFC Bank |
| 110. | 2018BECE006 | Faizaan Choudhary | Capgemini |
| 111. | 2018BECE009 | Chirag | ReadingRight |
| 112. | 2018BECE010 | Faheem Firdous | Chegg India |
| 113. | 2018BECE012 | ABRAR ALTAF LONE | Samsung |
| 114. | 2018bece014 | Aaqib fayaz | Chegg India |
| 115. | 2018BECE015 | Vanshika Oswal | Bigbasket |
| 116. | 2018bece017 | Simran pal singh | Capgemini |
| 117. | 2018BECE019 | Anmol | Zycus |
| 118. | 2018BECE021 | ishaan badgal | Increff |

| 119. | 2018BECE025 | Tanveer Ahmad Gojer Mir | Affle |
|------|-------------|-------------------------|------------------------|
| 120. | 2018BECE026 | RAMKUNWAR Meghwal | WIPRO |
| 121. | 2018BECE027 | Aynus Sabah | BYJU'S |
| 122. | | | Samung R&D Noida |
| | 2018BECE028 | Hunain Kaisar | (Off-campus) |
| 123. | 2018BECE029 | Mohammad Zahid Mir | Vedanta |
| 124. | | POTNURU | |
| | 2018BECE039 | HANUMANTHU RAO | Sagacious IP |
| 125. | 2018BECE040 | Masroor Qadir Rather | Tata Technologies |
| 126. | 2018BECE043 | Suhashi Agrawal | HDFC Bank |
| 127. | 2018BECE044 | Adhishwar Narayan Tak | WIPRO |
| 128. | 2018BECE046 | JITENDERA MEENA | WIPRO |
| 129. | | AMRUTHA PRASANTH | |
| | 2018BECE047 | ANUSURI | Samsung Data Systems |
| 130. | 2018BECE048 | Kamran Razi | Capgemini |
| 131. | 2018BECE049 | Rajendhra Prasad vasam | Amdocs |
| 132. | 2018BECE051 | Dheeraj Singh | Zycus |
| 133. | 2018BECE052 | CHINTHALA SRINIVAS | Vedanta |
| 134. | 2018BECE053 | Qurat ul ain | BYJU'S |
| 135. | 2018BECE054 | Ratan Prakash | Vedanta |
| 136. | 2018BECE057 | Nallabariki Muralidhar | HDFC Bank |
| 137. | 2018BECE059 | Bavneet singh | Skolar |
| 138. | 2018BECE060 | Midhil Kumar Kodali | Capgemini |
| 139. | 2018BECE062 | Shivendra Tripathi | Cogoport |
| 140. | 2018BECE067 | Poornanandasai velpula | Samsung Data Systems |
| 141. | 2018BECE068 | Sara Tripathi | OPTUM |
| 142. | 2018BECE069 | S. Remi Maria | Deloitte |
| 143. | 2018BECE070 | Ifra Yousuf | WIPRO |
| 144. | 2018BECE071 | FAIZUL BARI | Qualified GATE |
| 145. | 2018BECE072 | Vivek Kumar Sharma | Qualified GATE |
| 146. | 2018BECE073 | ABDUL MANAN MIR | vTech Solutions |
| 147. | 2018BECE074 | RAVI KUMAR MEHTA | WIPRO |
| 148. | 2018BECE075 | Bheemavarapu Chandana | Vassarlabs |
| 149. | 2018BECE076 | Ravi Kumar Sharma | Logic Fruit Technology |
| 150. | 2018BECE077 | Numair Shabir Kar | Amdocs |
| 151. | | ADITYA KUMAR | |
| | 2018BECE078 | SINGH | Winjit Technologies |
| 152. | | YELAMSETTI TARUN | |
| | 2018BECE079 | KUMAR | Capgemini |
| 153. | 2018BECE080 | Yegireddy Mounik | CleverTap |
| 154. | 2018BECE081 | Shantanu Arjariya | WIPRO |
| 155. | 2018BECE082 | Alok kumar | Affle |
| 156. | | ADAPA | |
| | 2018BECE083 | LEELAKRISHNA | OPTUM |
| 157. | 2018BECE086 | Mohd Faizan | Samsung R&D |
| 158. | 2018BECE088 | Awanish Chaturvedi | Clevertap |
| 159. | 2018BECE089 | Shristi Srivastava | Arintra |

| | | ANNULAURL-I | |
|------|---|--------------------------|------------------|
| 160. | • | DEEPAK KUMAR | 0.757.77.6 |
| 4.54 | 2018BECE090 | MISHRA | OPTUM |
| 161. | 2010DECE001 | ASHISH KUMAR | . 1 |
| 1.62 | 2018BECE091 | PATEL | Amdocs |
| 162. | 2018BELE001 | SHAZAN ALI KATARIA | BYJU'S |
| 163. | 2018BELE003 | MOHAMMAD IQBAL | D |
| 164 | 2019DELE004 | MALIK MURSALEEN BASHIR | Renew Power |
| 164. | 2018BELE004 | | ThinkGas |
| 165. | 2018BELE006 | SUHAIL BILAL | LTI |
| 166. | 2018BELE009 | ABID MUSHTAQ | WIPRO |
| 167. | 2018BELE011 | AMAN RANA | Capgemini |
| 168. | 2018BELE013 | ABHISHEK ATTRI | WIPRO |
| 169. | 2018BELE015 | AHTISHAM RAFIQ RATHER | BYJU'S |
| 170. | 2018BELE016 | SAHIL KUMAR | KEC |
| 170. | 2018BELE018 | SAMIR AHMAD | KEC |
| 1/1. | 2010DELE010 | AHANGER | Vedanta (BALCO) |
| 172. | 2018BELE021 | WAMIK ASHRAF | v cuanta (DALCO) |
| 172. | 2010DLLL021 | THAKOO | OPTUM |
| 173. | 2018BELE022 | NAZUK | WIPRO |
| 174. | 2018BELE023 | ANKIT KUMAR | Capgemini |
| 175. | 2018BELE024 | WASIF BILLAH | Vedanta (BALCO) |
| 176. | 2018BELE025 | BASIT HAMEED | WIPRO |
| 177. | 2018BELE028 | ADNAN MUSHTAQ | Renew Power |
| 178. | 2018BELE032 | UMAIR SHAFI | BYJU'S |
| 179. | 2018BELE037 | MOHAN SINGH | KEC |
| 180. | 2018BELE042 | AYUSH | Cognizant |
| 181. | 2018BELE043 | MUSKAAN MAHAJAN | Vedanta (BALCO) |
| 182. | 2018BELE045 | LAXMAN CHAUHAN | Renew Power |
| 183. | 2018BELE046 | VISHAVESH | Tenew 1 ower |
| | 201022220.0 | CHOUDHARY | Vedanta (BALCO) |
| 184. | 2018BELE048 | NEERAJ RANA | HDFC Bank |
| 185. | 2018BELE049 | MUSTAFA KAMAL | |
| | | AKHON | Delhivery |
| 186. | 2018BELE050 | KHUSHAL SINGH | Vedanta (BALCO) |
| 187. | 2018BELE051 | ANOOP SAROJ | Renew Power |
| 188. | 2018BELE052 | RAVADA SANDEEP | JSPL |
| 189. | 2018BELE053 | INAYAT MANZOOR | WIPRO |
| 190. | 2018BELE059 | AZAD KUMAWAT | Vedanta (BALCO) |
| 191. | 2018BELE062 | SHUBHAM KUMAR | |
| | | SANU | JSP |
| 192. | 2018BELE064 | DONDAPATI | |
| 105 | 2010277 | KIRANMAI | BYJU'S |
| 193. | 2018BELE065 | AAKRITI VERMA | Deloitte |
| 194. | 2018BELE066 | JITENDRA KUMAR | WEG |
| 105 | 2010DELE070 | SAINI | KEC |
| 195. | 2018BELE068 | RAJNEESH KUMAR YADAV | WIPRO |
| | | I ADA V | WILKO |

| | | , | |
|------|-------------|-----------------|---------------------|
| 196. | 2018BELE069 | SAURAV KUMAR | Vedanta (BALCO) |
| 197. | 2018BELE071 | KAMLESH KUMAR | |
| | | MEENA | KEC |
| 198. | 2018BELE072 | RAHUL GANGWAR | Country Delight |
| 199. | 2018BELE073 | GYAN RANJAN | KEC |
| 200. | 2018BELE074 | RAHUL MUWAL | Winjit Technologies |
| 201. | 2018BELE075 | DEVENDRA KOTIYA | Capgemini |
| 202. | 2018BELE077 | VIKAS KUMAR | KEC |
| 203. | 2018BELE078 | ARVIND KUMAR | Vassarlabs |
| 204. | 2018BELE079 | KAVISH INGOLE | WIPRO |
| 205. | 2018BELE081 | AYUSH KUMAR | Capgemini |
| 206. | 2018BELE083 | DEVDEEP VERMA | ForceBolt |
| 207. | 2018BELE084 | SHUBHAM KUMAR | |
| | | CHATURVEDI | EasyGov |
| 208. | 2018BELE085 | PIYUSH KUMAR | |
| | | VASANDANI | EasyGov |
| 209. | 2018BELE086 | GUGULOTHU VIJAY | |
| | | CHANDRA | Vedanta (BALCO) |
| 210. | 2018BELE087 | PRIYANKA KUMARI | EasyGov |
| 211. | 2018BELE088 | BUSARA KHAN | WIPRO |
| 212. | 2018BELE091 | SHUBHAM JANGID | Place Technology |
| 213. | 2018BELE092 | SUMIT KUMAR | BYJU'S |
| 214. | 2018BMEC002 | NANDANI | Balco |
| 215. | 2018BMEC003 | YATIN | Nippon Steel |
| 216. | 2018BMEC005 | MANNAT GUPTA | Deloitte (GATE |
| | | | Qualified) |
| 217. | 2018BMEC007 | TANMAY SHARMA | Cubastion |
| 218. | 2018BMEC008 | RUDRA PRATAP | |
| | | SINGH | Capgemini |
| 219. | 2018BMEC009 | SPARSH NARANIA | Capgemini |
| 220. | 2018BMEC010 | ZAHID HAMID | |
| | | NENGROO | BYJU'S |
| 221. | 2018BMEC011 | LAKSHAY ANAND | Deloitte |
| 222. | 2018BMEC015 | NISHA MUNGARWAL | WIPRO |
| 223. | 2018BMEC019 | JOSE TOPNO | HDFC Bank |
| 224. | 2018BMEC020 | SAHILGADGOTRA | Suzuki |
| 225. | 2018BMEC021 | AQUIB ASHRAF | WIPRO |
| 226. | 2018BMEC022 | VAIBHAV VERMA | Capgemini |
| 227. | 2018BMEC023 | ASLAN FAYAZ | BYJU'S |
| 228. | 2018BMEC025 | BARKAT BASHIR | Capgemini |
| 229. | 2018BMEC027 | PARUL KESHAV | Capgemini |
| 230. | 2018BMEC028 | MOHAMMAD MEEZAN | 10 |
| | | AHMED KHAN | Balco |
| 231. | 2018BMEC035 | MOHD IQBAL | Balco |
| 232. | 2018BMEC036 | RAHUL KUMAR | Tredence |
| 233. | 2018BMEC037 | G L GOURAV | Pia Infocomm |
| 234. | 2018BMEC038 | ANARSH | WIPRO |
| | | | 11 ILO |

| | | 7.11.11.27.01.12.1 | |
|------|---------------|------------------------------|--------------------------|
| 235. | 2018BMEC040 | RAJAT SINGH DOOT | Infosys Systems Engineer |
| 236. | 2018BMEC041 | NAVEEN | Capgemini |
| 237. | 2018BMEC042 | ROMIT | WIPRO |
| 238. | 2018BMEC043 | MUNAZAH | Balco |
| 239. | 2018BMEC044 | ANKISH CHANDAN | Cairn |
| 240. | 2018BMEC045 | NISHANT KUMAR | |
| | | SINGH | JSW |
| 241. | 2018BMEC047 | ADITYA SHARMA | Balco |
| 242. | 2018BMEC049 | NISHANT RAJ | BYJU'S |
| 243. | 2018BMEC050 | MUKESH KUMAR | |
| 244 | 2010D) (EC077 | BHARTI | Balco |
| 244. | 2018BMEC055 | ARUN A S | Balco |
| 245. | 2018BMEC056 | MOHIT KUMAR GUPTA | ZS Associates |
| 246. | 2018BMEC057 | MANZOOR AHMAD | Chegg India (GATE |
| 247. | 2018BMEC058 | BHAT SUNANDIT | Qualified) |
| 247. | 2018BMEC059 | AAMIR KHAN | NIPPON STEEL |
| | | THULLIMELLI | Capgemini |
| 249. | 2018BMEC060 | REVANTH | NIPPON STEEL |
| 250. | 2018BMEC062 | MURTAZA MUZAFFAR | BYJU'S |
| 251. | 2018BMEC065 | AFRA SAYEED | D1303 |
| 231. | 2010DMLC003 | ZARGAR | Chegg India |
| 252. | 2018BMEC070 | RATHOD SAI KIRAN | Cogoport |
| 253. | 2018BMEC071 | ARNAV TALWAR | Cubastion |
| 254. | 2018BMEC072 | ABHINAV KUMAR | L&T |
| 255. | 2018BMEC073 | ASHISH PANWAR | Accenture |
| 256. | 2018BMEC075 | SHIVA KANT MISHRA | Nippon Steel |
| 257. | 2018BMEC076 | ANUJ SHARMA | Capgemini |
| 258. | 2018BMEC077 | MOUMINAH | |
| | | AMATULLAH | Balco |
| 259. | 2018BMEC078 | NIKHIL KUMAR | |
| | | KUSHWAHA | JSW |
| 260. | 2018BMEC080 | PRINCE TOMAR | HLS Asia |
| 261. | 2018BMEC081 | MD MODASSIR | Pia Infocomm |
| 262. | 2018BMEC082 | ADITYA SUBHASH | D 1 |
| 262 | 2010DMEC002 | SABNE DAVEES AFZAL CANIE | Balco |
| 263. | 2018BMEC083 | RAYEES AFZAL GANIE | WIPRO |
| 264. | 2018BMEC084 | AMAR KUMAR | Suzuki |
| 265. | 2018BMEC085 | RAJNISH KUMAR | Skolar |
| 266. | 2018BMEC086 | VIKAS GUPTA | Suzuki (GATE Qualified) |
| 267. | 2018BMEC089 | YATINDER KUMAR | Accenture |
| 268. | 2018BMEC090 | CHINIMILLI BHAVANI | D 1 |
| 269. | 2018BMEC091 | NAGA BADRINATH JAYANTH KUMAR | Balco |
| 209. | 2018BIVIECU91 | NAIK TEJAVATH | ThinkGas |
| 270. | 2018BMEC092 | KUMARI SHALINI | TimikOas |
| 270. | 2010011112072 | VERMA | ThinkGas |
| | | -1 | 1 |

| | | ANNEXURE-I | |
|------|-----------------|-------------------------|--------------------------|
| 271. | 2018BMEC093 | NITESH RAJPUT | Suzuki Motors |
| 272. | 2018BMEC094 | RAHUL SINGH | BYJU'S |
| 273. | 2018BMEC095 | SHAILESH KUMAR | Cognizant |
| 274. | 2018BMEC096 | PONNANA | |
| | | VENKATESH | Capgemini |
| 275. | 2018BMEC098 | SAMRUDDHI SINGH | ZS Associates (GATE |
| | | RATHORE | Qualified) |
| 276. | 2018BMME004 | MOHD SHAKEEL | BYJU'S |
| 277. | 2018BMME010 | PIRZADA AFNA | ZS Associates |
| 278. | | SYED MURTAZA | |
| | 2018BMME012 | NAZKI | Learning Routes Pvt Ltd. |
| 279. | 2018BMME022 | NITISH RAJA | PlanetSpark |
| 280. | 2018BMME028 | AFREEN IKRAM | HDFC Bank |
| 281. | 2018BMME029 | HARISH KUMAR | WIPRO |
| 282. | 2018BMME030 | FARHAN AIJAZ | SSWL |
| 283. | 2018BMME032 | SUSHANT KUMAR | WIPRO |
| 284. | 2018BMME033 | VADIKARI SREEMAN | Skolar |
| 285. | 2018BMME034 | KETAN SHARMA | Tetrahedron |
| 286. | 2018BMME035 | QAMAR ALAM | ZS Associates |
| 287. | 2018BMME036 | AVUTI SHASHANK | Capgemini |
| 288. | 2018BMME037 | ANUKRITI TIWARI | Tredence |
| 289. | | VIVEK KUMAR | |
| | 2018BMME039 | SAROJ* | Octascale Technologies |
| 290. | 2010D) D (F0.11 | HIMANSHU SINGH | |
| 201 | 2018BMME041 | SINGHOLIYA | Nippon Steel |
| 291. | 2018BMME043 | SHIV SHANKAR | Cognizant |
| 292. | 2018BMME045 | KOMMURU GEETHIKA | Skolar |
| 293. | 2018BMME047 | SHIVANSHU TRIPATHI | Infosys Systems Engineer |
| 294. | 2018BMME048 | SETU KUMAR | Skolar |
| 295. | 2018BMME049 | HARMIT KAUR | Sigmoid Analytics |
| 296. | 2010DMME050 | SYED FURQAN | D1 4C 1 - |
| 297. | 2018BMME050 | BUKHARI SUBHAM KUMAR | PlanetSpark |
| 291. | 2018BMME051 | SUBHAM KUMAR SINGH | Nippon Steel |
| 298. | 2018BMME053 | PRINCE KUMAR | TAOS |
| 299. | 2018BMME054 | SHIVAM SINGH | Nippon Steel |
| 300. | ZUTODIVIIVIEUJŦ | GOTTIPATI V DATTA | Typpon Steel |
| 300. | | SAI SHANMUKHA | |
| | 2018BMME055 | SRIVATSA | Intellipat |
| 301. | | MAHADASYAM | |
| | 2018BMME056 | SAIKRISHNA | BYJU'S |
| 302. | 2018BMME057 | NIKUNJ BHARTI | Vedanta |
| 303. | 2018BMME058 | ARYAVEER RAY | Skolar |
| 304. | | GANESH KUMAR | |
| | 2018BMME059 | GURJAR | WIPRO |
| 305. | | SARASWATI | |
| | 2018BMME060 | CHANDRA | Nippon Steel |
| 306. | 2018BMME062 | PITTALA NAGA SAI | Skolar |
| | | | |

| | | 7 (I THE EXOTE I | |
|------|-------------|--------------------------|-------------|
| | | KIRAN | |
| 307. | | MUKESH KUMAR | |
| | 2018BMME063 | SINGH | Adani |
| 308. | | BHAGESHWAR | |
| 200 | 2018BMME064 | KUMAR YADAV | Skolar |
| 309. | 2018BMME066 | KODIREKKA THARUN | Skolar |
| 310. | 2018BMME067 | SOURABH BAIRWA | Skolar |
| 311. | 2018BMME069 | ABHAY SINGH ⁹ | BYJU'S |
| 312. | 2018BMME071 | RAUSHAN RAJ | Tetrahedron |
| 313. | | MARRIBONIA | |
| | 2018BMME072 | VENKATESHWARA | Tredence |
| 314. | 2018BMME074 | PANKAJ NAYAN | Chegg India |
| 315. | 2018BMME075 | SACHIN KUMAR | WIPRO |
| 316. | 2018BMME077 | VICKY | Skolar |
| 317. | 2018BMME078 | PANKAJ YADAV | BYJU'S |
| 318. | 2018BCIV004 | MUZAMIL RAFIQ | BYJU'S |
| 319. | 2018BCIV011 | SHAISTA NAZIR | BYJU'S |
| 320. | 2018BCIV012 | ADNAN MOHIUD DIN | Vedanta |
| 321. | 2018BCIV020 | SARANSH KAR | L&T |
| 322. | 2018BCIV100 | ROOMAN | BYJU'S |
| 323. | 2018BCIV021 | WAKEEL AHMAD | TAOS |
| | | NAJAR | IAUS |
| 324. | 2018BCIV026 | SHAHID SHAFI NAJAR | WIPRO |
| 325. | 2018BCIV030 | JUNAID MOHAMMAD | |
| | | BHAT | BYJU'S |
| 326. | 2018BCIV033 | ZAHID AHMAD DAR | vConstruct |
| 327. | 2018BCIV035 | JUNAID YOUSUF | BYJU'S |
| 328. | 2018BCIV040 | MOHD TUFAIL SHAH | BYJU'S |
| 329. | 2018BCIV043 | SHAIQ FAROOQ | Vedanta |
| 330. | 2018BCIV045 | SAHIL KUMAR | Chegg India |
| 331. | 2018BCIV048 | SAHARSH BADYAL | BYJU'S |
| 332. | 2018BCIV054 | TAWQEER FAROOQ | |
| | | TALEY | BYJU'S |
| 333. | 2018BCIV056 | VISHVAJEET | Afcons |
| 334. | 2018BCIV061 | GAURAV KUMAR | Vedanta |
| 335. | 2018BCIV063 | MUKUL KUMAR BANSWAL | KEC |
| 336. | 2018BCIV064 | MALLIPUDI GNANA DEEP | BYJU'S |
| 337. | 2018BCIV068 | BILKEESA MEHAK | Vedanta |
| 338. | 2018BCIV077 | STANZIN SINGEY | BYJU'S |
| 339. | 2018BCIV078 | VIVEK KUMAR MAURYA | KEC |
| 340. | 2018BCIV079 | AKRITI BASSAN | Vedanta |
| 341. | 2018BCIV081 | ABRAR ABAS | BYJU'S |
| 342. | 2018BCIV085 | VISHAL KUMAR | Capgemini |
| | | | |
| 343. | 2018BCIV090 | INSHA AMIN | Vedanta |

| | | BASHIR | |
|-------|-------------|------------------|----------------|
| 345. | 2018BCIV101 | MOHIT KUMAR | BYJU'S |
| 346. | 2018BCIV102 | ABHISHEK KUMAR | Gammon |
| 347. | 2018BCIV153 | FATIMA | JungleWorks By |
| J-77. | 2010DCIV133 | TATIVIA | ClickLabs |
| 348. | 2018BCIV104 | DEEPAK KUMAR | CHORLIGOS |
| 3 10. | 20102011101 | SHUKLA | BYJU'S |
| 349. | 2018BCIV105 | VIKAS KASAUNDHAN | KEC |
| 350. | 2018BCIV155 | RIMJHIM KUMARI | KEC |
| 351. | 2018BCIV106 | TOSHIF KHAN | Deloitte |
| 352. | 2018BCIV107 | SARVOTTAM | Accenture |
| 353. | 2018BCIV108 | VAIBHAV YADAV | Vedanta |
| 354. | 2018BCIV111 | VIKAS PUNDHIR | KEC |
| 355. | 2018BCIV112 | AMAN KUMAR MEENA | BYJU'S |
| 356. | 2018BCIV114 | HARSH KUMAR | KEC |
| 357. | 2018BCIV115 | ROHIT KUMAR | Gammon |
| 358. | 2018BCIV117 | SURAJ KUMAR | |
| | | CHAUDHARY | KEC |
| 359. | 2018BCIV118 | CHOUDHARY | Afcons |
| | | SATYANARAYAN | Aicons |
| 360. | 2018BCIV120 | VISHAL DIXIT | IDBI Bank |
| 361. | 2018BCIV121 | AAYUSH PATEL | BYJU'S |
| 362. | 2018BCIV125 | NIBHA BHARTEE | Cogoport |
| 363. | 2018BCIV127 | RAUSHAN KUMAR | Gammon |
| 364. | 2018BCIV128 | RAJU KUMAR | Accenture |
| 365. | 2018BCIV129 | SUMIT KUMAR | L&T |
| 366. | 2018BCIV130 | AKASH GUPTA | EasyGov |
| 367. | 2018BCIV131 | GAUTAM KUMAR | KEC |
| 368. | 2018BCIV132 | SANVALE SHUKLA | Capgemini |
| 369. | 2018BCIV133 | SHALINI PATHAK | L&T |
| 370. | 2018BCIV134 | ANJALI KUMARI | INTELLIPAAT |
| 371. | 2018BCIV135 | BOMMIREDDY VIJAY | |
| | | KUMAR REDDY | WIPRO |
| 372. | 2018BCIV136 | RAUSHAN KUMAR | KEC |
| 373. | 2018BCIV137 | HEMRAJ MEENA | BYJU'S |
| 374. | 2018BCIV139 | OM PRAKASH VERMA | Capgemini |
| 375. | 2018BCIV140 | AMIT CHANDRA | L&T |
| 376. | 2018BCIV143 | PUSHPENDRA YADAV | Capgemini |
| 377. | 2018BCIV144 | KHUSHBOO DHAKAD | KEC |
| 378. | 2018BCIV146 | RAJEEV KUMAR | Intellipat |
| 379. | 2018BCIV147 | AWANISH KUMAR | WIPRO |
| 380. | 2018BCIV148 | ANAND VERMA | BYJU'S |
| 381. | 2018BCIV149 | CHANDAN KUMAR | Afcons |
| 382. | 2018BCIV150 | MANOJ KUMAR | GAMMON |
| 383. | 2018BCIV151 | BHUKYA NAVEEN | Skolar |
| 384. | 2018BCIV152 | SITARAM KUMHAR | Capgemini |
| 385. | 2018BCIV154 | AKASH RAJ PATEL | IDBI Bank |

| | | ANNEXUKE-I | |
|------|----------------------------|--------------------------------|----------------------|
| 386. | 2018BCIV155 | RIMJHIM KUMARI | Vedanta |
| 387. | 2018BITE056 | NAIYER ABBAS | Samsung R&D Noida |
| 388. | 2018BITE002 | MUNEEB AHMAD | YASH |
| | | SHEIKH | TECHNOLOGIES |
| 389. | 2018BITE005 | GURVEEN SINGH | EasyGov |
| 390. | 2018BITE006 | SHALINI SHARMA | SAMSUNG |
| 391. | 2018BITE008 | AYUSH KUMAR MALL | BYJU'S |
| 392. | 2018BITE009 | BURHAN LATIEF DAR | Accenture |
| 393. | 2018BITE060 | S FAISAL NISAR | L&T |
| 394. | 2018BITE012 | FATIMA MADNI | HDFC Bank |
| 395. | 2018BITE013 | SWASTIK GUPTA | EasyGov |
| 396. | 2018BITE014 | JUNAID AHMAD BHAT | OPTUM |
| 397. | 2018BITE015 | HARIS ZARGAR | Cognizant |
| 398. | 2018BITE016 | ISHU VERMA | Google |
| 399. | 2018BITE018 | DHEERAJ RAJ | WIPRO |
| 400. | 2018BITE019 | SIRAJ ALI KHAN | |
| | | GOJAR | BYJU'S |
| 401. | 2018BITE021 | AQIB RASHID | |
| 402 | 2010DITEO24 | SALARIA | WIPRO |
| 402. | 2018BITE024 | MOHAMMAD HASEEB | Samsung R&D |
| 403. | 2018BITE025 | RUQAIYA ARJUMAND | Samsung Data Systems |
| 404. | 2018BITE066 | ANEESA KHAN | EasyGov |
| 405. | 2018BITE026 | SANNIDHAY VASHAL | Tekion |
| 406. | 2018BITE028 | MEENAKSHI RANA | HDFC Bank |
| 407. | 2018BITE029 | AREEB BEIGH | Tekion |
| 408. | 2018BITE030 | SHUBHAM | D 11 14 |
| 400 | 2010DITE050 | SHRIVASTAVA | Delloite |
| 409. | 2018BITE058 | EKAKSHER KHAJURIA | OPTUM |
| 410. | 2018BITE031 2018BITE032 | TAJAMUL ASHRAF SHOWQEEN YOUSUF | BYJU'S |
| 411. | 2018BITE076 | PRANAY KASHYAP | OPTUM |
| 412. | 2018BITE076 2018BITE033 | VIPUL KUMAR | Samsung R&D |
| | | FUZAYIL BIN AFZAL | L&T |
| 414. | 2018BITE057 | MIR | BYJU'S |
| 415. | 2018BITE038 | RAKESH KUMAR | OPTUM |
| 416. | 2018BITE041 | BESETTY | OF I UNI |
| 710. | 2010DH E071 | SHYAMANTH | Samsung Data Systems |
| 417. | 2018BITE043 | MANISH KUMAR | Cogoport |
| 418. | 2018BITE045 | KAPIL KUMAR | INCEDO |
| 419. | 2018BITE048 | KIRTI GUPTA | Sigmoid Analytics |
| 420. | 2018BITE050 | ABHISHEK KUMAR | WIPRO |
| 421. | 2018BITE054 | RAJKAMAL SINGH | Cogoport |
| 422. | 2018BITE082 | GAURAV CHAUHAN | L&T |
| 423. | 2018BITE055 | AMIT KUMAR | YASH |
| | | | TECHNOLOGIES |
| 424. | 2018BITE061 | SENANI SADHU | Samsung R&D Noida |
| 425. | 2018BITE062 | AL ASAD KHAN | Cogoport |
| 426. | 2018BITE063 | NAQEEB UR RAHMAN | SAMSUNG |
| | | - | |

| 427. | 2018BITE064 | UTKARSH | |
|------|-------------|-------------------|----------------------|
| | | BHADAURIA | OPTUM |
| 428. | 2018BITE065 | ABHAYKUMAR | |
| | | BALASAHEB TOMPE | Sterilite |
| 429. | 2018BITE067 | SHARAD VERMA | Blogvault |
| 430. | 2018BITE068 | KASHYAP PRATIKSHA | Samsung Data Systems |
| 431. | 2018BITE069 | VIKRAM SINGHAL | Samsung Data Systems |
| 432. | 2018BITE070 | SWAPNIL SIRSAT | SAMSUNG |
| 433. | 2018BITE071 | ATHAR JAVED | ProcDNA |
| 434. | 2018BITE072 | VAISHNAVI JOHARI | Samsung Data Systems |
| 435. | 2018BITE073 | MAHAK MANOJ | |
| | | BHARATKAR | Cogoport |
| 436. | 2018BITE075 | NILESH KUMAR JHA | Tekion |
| 437. | 2018BITE077 | RAJEEV SINGH | YASH |
| | | | TECHNOLOGIES |
| 438. | 2018BITE078 | PRASHANT MAURYA | Bigbasket |
| 439. | 2018BITE079 | AMIT YADAV | Cogoport |
| 440. | 2018BITE080 | PIYUSH VERMA | Capgemini |
| | | | |

| | 2019-2023 offers | | | | |
|------|------------------|--------------------------|-------------------------------------|--|--|
| S.No | ENR | NAME | COMPANY | | |
| 1 | 2019BCSE001 | BILAL AHMAD BHAT | Medibuddy | | |
| 2 | 2019BCSE004 | MIR MOHAMMAD SAYIB | Oracle | | |
| 3 | 2019BCSE005 | ANIRUDH BHASIN | Samsung Research Institute Noida | | |
| 4 | 2019BCSE007 | SYED FURQAN BUKHARI | Oracle | | |
| 5 | 2019BCSE011 | ASHUTOSH KUMAR MAURYA | HDFC | | |
| 6 | 2019BCSE014 | SHAKIR RIAZ | DE Shaw | | |

| | | AIVINLAURL-I | |
|----|----------------------------|------------------------------|--|
| | | | |
| 7 | 2019BCSE016 | MUZAFFAR AHMAD BHAT | JusPay |
| 8 | 2019BCSE018 | ROHIT MEHRA | Pie Infocomm |
| 9 | 2019BCSE021 | SHREYA SAWHNEY | Optum |
| 10 | 2019BCSE022 | AHMED SHADAAB | DotPe |
| 11 | 2019BCSE023 | AMANDEEP SINGH | JusPay |
| 12 | 2019BCSE024 | IMRAN KHAN | TATA Elxsi |
| 13 | 2019BCSE025 | ASHUTOSH RANA | Optum |
| 14 | 2019BCSE026 | NAQSHAB AGNIHOTRI | HSBC |
| 15 | 2019BCSE027 | RAUNAK SINGH JOLLY | Oriserve |
| 16 | 2019BCSE028 | NEERAJ JARNGAL | Clarivate |
| 17 | 2019BCSE031 | BHAT OWAIS ASHRAF | Medibuddy |
| 18 | 2019BCSE032 | SHEELAM PRANITHA REDDY | Optum |
| 19 | 2019BCSE033 | JAYASHREE DAS | Optum |
| 20 | 2019BCSE034 | SAKSHI SINGH | SIXT R&D |
| 21 | 2019BCSE035 | YAWAR MUSHTAQ SHEERGUJRI | Oriserve |
| 22 | 2019BCSE037 | KAJAL CHOUBEY | Fanatics |
| 23 | 2019BCSE038 | MANDEEP KOUR | Optum |
| 24 | 2019BCSE039 | MOTHUKURI PRAVALLIKA DEVI | Optum |
| 25 | 2019BCSE040 | SHAHERYAR SAFEER TAK | • |
| 26 | 2019BCSE040 2019BCSE041 | PRATEEK KUMAR PATEL | Optum Samsung Research Institute Noida |
| 27 | 2019BCSE041 2019BCSE043 | SAURAV KUMAR | Oriserve |
| 28 | 2019BCSE043 2019BCSE044 | SHEIKH AMAAN IQBAL | SIXT R&D |
| 29 | 2019BCSE045 | ZAHID AHMAD SHEERGUJRI | DotPe |
| 30 | 2019BCSE046 | SUDHANSHU RANJAN | TATA Elxsi |
| 31 | 2019BCSE047 | ISHA TAMRAKAR | Optum |
| 32 | 2019BCSE048 | AAZIM PARWAZ | CNH Industries |
| 33 | 2019BCSE051 | FENIL BIPIN KUMAR NIRMAL | Nation With Namo |
| | | | |

| 34 2019BCSE053 HANNA SHERINE K Samsung Rese Institute Nois 35 2019BCSE054 SINGH Sigmoid Analy 36 2019BCSE055 KAWOOSA WINJIT Techno 37 2019BCSE056 RAHEEB SADIQUE TATA Elxs 38 2019BCSE057 GAZI Increff 39 2019BCSE059 SHUBHAM PAL TATA Elxs 40 2019BCSE060 SADA VRIKSHA TATA Elxs 41 2019BCSE061 EGUTURI SAI REDDY Juspay 42 2019BCSE063 SHUBHAM SINGH Optum 43 2019BCSE064 SANKET BHAGAT Oracle 44 2019BCSE066 ANKUR RAJ SINGH TATA Elxs 45 2019BCSE068 LAKSHMI PRIYA ICICI Bank 46 2019BCSE069 ABDULLAH TATA Elxs 47 2019BCSE070 POLUBOTHU RAJESH Optum | da ytics logies |
|---|-----------------|
| 36 | logies si |
| 36 2019BCSE055 SHAZA DILSHAD KAWOOSA WINJIT Techno 37 2019BCSE056 RAHEEB SADIQUE TATA Elxs 38 2019BCSE057 GAZI Increff 39 2019BCSE059 SHUBHAM PAL TATA Elxs 40 2019BCSE060 SADA VRIKSHA TATA Elxs 41 2019BCSE061 EGUTURI SAI REDDY Juspay 42 2019BCSE063 SHUBHAM SINGH Optum 43 2019BCSE064 SANKET BHAGAT Oracle 44 2019BCSE066 ANKUR RAJ SINGH TATA Elxs 45 KAMKANAMPATI LAKSHMI PRIYA ICICI Bank 46 2019BCSE069 ABDULLAH TATA Elxs | logies si |
| 37 2019BCSE056 RAHEEB SADIQUE TATA Elxs 38 2019BCSE057 GAZI Increff 39 2019BCSE059 SHUBHAM PAL TATA Elxs 40 2019BCSE060 SADA VRIKSHA TATA Elxs 41 2019BCSE061 EGUTURI SAI REDDY Juspay 42 2019BCSE063 SHUBHAM SINGH Optum 43 2019BCSE064 SANKET BHAGAT Oracle 44 2019BCSE066 ANKUR RAJ SINGH TATA Elxs 45 KAMKANAMPATI LAKSHMI PRIYA ICICI Bank 46 2019BCSE069 ABDULLAH TATA Elxs | si si |
| 38 2019BCSE057 FARHAAN HABEEB GAZI Increff 39 2019BCSE059 SHUBHAM PAL TATA Elxs 40 2019BCSE060 SADA VRIKSHA TATA Elxs 41 2019BCSE061 EGUTURI SAI REDDY Juspay 42 2019BCSE063 SHUBHAM SINGH Optum 43 2019BCSE064 SANKET BHAGAT Oracle 44 2019BCSE066 ANKUR RAJ SINGH TATA Elxs 45 KAMKANAMPATI LAKSHMI PRIYA ICICI Bank 46 2019BCSE069 ABDULLAH TATA Elxs 47 TATA Elxs TATA Elxs | |
| 40 2019BCSE059 SHUBHAM PAL TATA Elxs 40 2019BCSE060 SADA VRIKSHA TATA Elxs 41 2019BCSE061 EGUTURI SAI REDDY Juspay 42 2019BCSE063 SHUBHAM SINGH Optum 43 2019BCSE064 SANKET BHAGAT Oracle 44 2019BCSE066 ANKUR RAJ SINGH TATA Elxs 45 KAMKANAMPATI LAKSHMI PRIYA ICICI Bank 46 2019BCSE069 ABDULLAH TATA Elxs 47 TATA Elxs TATA Elxs | |
| 2019BCSE060 SADA VRIKSHA TATA Elxs | si |
| 42 2019BCSE063 EGUTURI SAI REDDY Juspay 43 2019BCSE063 SHUBHAM SINGH Optum 43 2019BCSE064 SANKET BHAGAT Oracle 44 2019BCSE066 ANKUR RAJ SINGH TATA Elxs 45 KAMKANAMPATI ICICI Bank 46 FAROOQUE FAROOQUE 47 ABDULLAH TATA Elxs | |
| 2019BCSE063 SHUBHAM SINGH Optum 43 2019BCSE064 SANKET BHAGAT Oracle 44 2019BCSE066 ANKUR RAJ SINGH TATA Elxs 45 KAMKANAMPATI LAKSHMI PRIYA ICICI Bank 46 FAROOQUE ABDULLAH TATA Elxs 47 TATA Elxs TATA Elxs | |
| 2019BCSE064 SANKET BHAGAT Oracle | |
| 2019BCSE066 ANKUR RAJ SINGH TATA Elxs 45 | |
| 45 2019BCSE068 LAKSHMI PRIYA ICICI Bank 46 FAROOQUE 2019BCSE069 ABDULLAH TATA Elxs 47 | i i |
| 2019BCSE069 ABDULLAH TATA Elxs | ζ |
| 47 | 3 i |
| 1 | - |
| 48 2019BCSE073 TEJAS MISHRA UpStox | |
| 49 MOHAMMAD FAIZ 2019BCSE002 AHANGER PlanetSparl | ζ. |
| 50 2019BITE002 KHUSHAM U DIN Optum | |
| 51 2019BITE003 Suraj kannujiya Reliance Jio | 0 |
| 52 2019BITE004 Vagisha Misra Optum | |
| 53 2019BITE005 Samsung Rese Nikhil Virdhi Institute Noi- | |
| 54 2019BITE006 Vishal Kumar Publicis Sapid | ent |
| 55 2019BITE007 Abijit Singh ICICI Bank | |
| 56 2019BITE008 Samsung Rese Abhishek Bahuguna Institute Noi | |
| 57 2019BITE010 Ishika Gupta Optum | |
| 58 2019BITE011 Rita Das Optum | |
| 59 2019BITE012 Tushar Kumar IDBI Bank | |
| 60 2019BITE013 Tahoor Yaseen Ahanger Publicis Sapio | |
| 61 2019BITE014 Hewlett Pack Rethik Choudhary Enterprises | ent |

| | | AININEAURE-I | |
|----|--------------|-----------------------------------|--------------------------------------|
| 62 | 2019BITE015 | Damandeep Singh | Medibuddy |
| 63 | 2019BITE016 | Pranav singh sambyal | Brillio |
| 64 | 2019BITE017 | Keshav Sharma | WINJIT Technologies |
| 65 | 2019BITE018 | Deepak kumar | IDBI Bank |
| 66 | 2019BITE019 | Vishal Kumar | Convegenuis |
| 67 | 2019BITE020 | Noel Saj | CNH Industries |
| 68 | 2019BITE022 | Irtiqa reyaz | Optum |
| 69 | 2019BITE023 | Aman Jandial | ICICI Bank |
| 70 | 2019BITE026 | Muneer ahmad ganaie | Reliance Jio |
| 71 | 2019BITE029 | Shahid Nazir | Publicis Sapient |
| 72 | 2019BITE031 | Raj Singh Rathour | Nokia |
| 73 | 2019BITE032 | Arnav raj | Reliance Jio |
| 74 | 2019BITE033 | Abhinav Shukla | Comviva |
| 75 | 2019BITE034 | Khalid salim | IDBI Bank |
| 76 | 2019BITE036 | Karan pal | IDBI Bank |
| 77 | 2019BITE037 | Riyaz Hyder Sheikh | TATA Elxsi |
| 78 | 2019BITE038 | Elaprolu Mohith Naga Chandu | |
| 79 | 2019BITE039 | HIMANSHU NETAM | Publicis Sapient Optum |
| 80 | 2019BITE040 | | Oriserve |
| 81 | 2019BITE041 | Mayank Gupta Ifrah Syed | Brillio |
| 82 | 2019BITE042 | Rakshit Gupta | Optum |
| 83 | 2019BITE043 | Dhananjay Kumar Mishra | Zycus |
| 84 | 2019BITE045 | Swati | Optum |
| 85 | 2019BITE046 | | Samsung Research |
| 86 | 2019BITE047 | Navneet Khar | Institute Noida |
| 87 | 2019BITE049 | Vartika | Optum |
| 88 | 2019BITE051 | Akshat Dubey | BlueStacks |
| 89 | 2019BITE054 | Kapil Kumar | HackerEarth |
| 90 | 2019BITE056 | Jatin Saini | Optum |
| 91 | 2019BITE057 | Shreyash Pal Rakshit kumar sharma | WINJIT Technologies Samsung Research |
| | 201711111037 | Tanomi Kama Shama | Samsang Research |

| | | ANNEXUKE-I | |
|-----|-------------|--|--------------------|
| | | | Institute Noida |
| 92 | 2019BITE058 | Nirbhay Maurya | Optum |
| 93 | 2019BITE060 | Reet Jayeshkumar Patel | Optum |
| 94 | 2019BITE061 | Shazia Perween | Optum |
| 95 | 2019BITE062 | Kanchan Sahu | Vedanta Ltd. |
| 96 | 2019BITE064 | Prathmesh Padwal | Publicis Sapient |
| 97 | 2019BITE065 | Vinay Kumar Singh | Let's Transport |
| 98 | 2019BITE066 | Suraj Pachouri | Reliance Jio |
| 99 | 2019BITE067 | Ravish Kumar | Zycus |
| 100 | 2019BITE069 | Himanshu Sahu | Lipi Data Systems |
| 101 | 2019BITE070 | Sukrati Saxena | Optum |
| 102 | 2019BITE071 | Asad Ahamad Khan | Publicis Sapient |
| 103 | 2019BITE072 | Anas Murtaza | Oracle |
| 104 | 2019BECE002 | DANISHWAR SINGH | Sagacious Research |
| 105 | 2019BECE005 | RANVIJAY SINGH | Vedanta Ltd. |
| 106 | 2019BECE009 | RAHUL KUMAR | Oracle |
| 107 | 2019BECE011 | PEERZADA DANISH KHURSHEED | Oracle |
| 108 | 2019BECE014 | EHSAN UL HAQQ KHAWJA | Increff |
| 109 | 2019BECE018 | SONAMDEEP KOUR | Optum |
| 110 | 2019BECE019 | AMIT SANGRAL | SVI Cambodia |
| 111 | 2019BECE020 | SAATVIK SHARMA | ICICI Bank |
| 112 | 2019BECE021 | PRACHI MAHAJAN | Optum |
| 113 | 2019BECE023 | ABHISHEK KUSHWAH | GreyB |
| 114 | 2019BECE025 | ADIL RASHID CHOUDHARY | SVI Cambodia |
| 115 | 2019BECE027 | BABITA KUMARI MEENA | TT Consultants |
| 116 | 2019BECE028 | KODURI LAKSHMI NARASIMHA MADHAVA | IDBI Bank |
| 117 | 2019BECE029 | GUTTINA VENKATA SRI SAI NARASIMHA SASTRY | Comviva |
| 118 | 2019BECE032 | ASRAR MUSHTAQ CHANGAL | Infenion Tech |

| | | ANNEXURE-I | |
|------|-------------|-----------------------|-----------------|
| 119 | | MADDIPATLA DEVI | |
| | 2019BECE036 | SRILATHA | Optum |
| 120 | | GULLA LIKHITHA | |
| 101 | 2019BECE037 | PADMA SAI LAKSHMI | TATA Elxsi |
| 121 | 2019BECE038 | RAJ KUMAR RAJ | Reliance Jio |
| 122 | 2017220200 | AMUJURI ADITYA | |
| 122 | 2019BECE041 | PRAMOD | ICICI Bank |
| 123 | | AMURU JOHNSON | |
| 123 | 2019BECE042 | KARUNA | Nokia |
| 124 | | SYED MOHAMMED | |
| 10.7 | 2019BECE043 | SAMEER | Lumenci |
| 125 | 2019BECE044 | NISHA CHOUDHARY | Optum |
| 126 | | | • |
| | 2019BECE046 | ABHINAV MAGGIDI | Byjus |
| 127 | 2010DECE010 | 701/1 157/5 17/1/17 | Hewlett Packard |
| 120 | 2019BECE048 | ZOYA AFTAB KHAN | Enterprises |
| 128 | 2019BECE050 | RAJA BANSHI | Nokia |
| 129 | | YELLA PAVAN SIVA | |
| 129 | 2019BECE052 | KALYAN | Vedanta Ltd. |
| 130 | | GUDDATI RAMA | |
| 130 | 2019BECE055 | SUNIL | SVI Cambodia |
| 131 | | KOMARAPU JESSE | |
| | 2019BECE056 | PRABHAKAR | ICICI Bank |
| 132 | 2019BECE059 | PRIYANSHU RANJAN | TATA Elxsi |
| | 20178868007 | GOTTIMUKKALA | TITII Emoi |
| 133 | | RAVINDRANADH | |
| 133 | 2019BECE063 | VARMA | ICICI Bank |
| 134 | | TADI VENKATA SAI | |
| | 2019BECE065 | ANISH KUMAR REDDY | TATA Elxsi |
| 135 | | SNEHAL | |
| 125 | 2019BECE067 | SHYAMSUKHA | Brillio |
| 136 | 2019BECE068 | SUMIT SINGH | Vedanta Ltd. |
| 137 | | | |
| | 2019BECE074 | ADITYA SHARMA | Optum |
| 138 | 2012000000 | GADDAM DINESH | 11 |
| | 2019BECE075 | CHANDRA | Hexaware |
| 139 | 2010DECE077 | MADDIPUDI | Ontro |
| 140 | 2019BECE076 | LOSHITHA | Optum |
| 140 | 2019BECE078 | SHIWANI KUMARI | Oracle |
| 141 | | KARMANYA VEER | |
| | 2019BECE079 | SHARMA | BigBasket |
| 142 | 2019BECE081 | VEDANTI DUBEY | Ontum |
| 143 | 2019DECE081 | VEDANTI DUBE I | Optum |
| 173 | 2019BECE082 | VICKEY AGARWAL | Blog Vault |
| 144 | 2019BECE083 | SWARNA SUBHASH | GreyB |
| 145 | 2010DECE095 | D ANII I I ID A 137 A | D |
| | 2019BECE085 | RANU URAIYA | Byjus |

| | | / IIIII / III | |
|------|---------------|-------------------|------------------------|
| 146 | 2019BECE086 | SANTOSH KUMAR | Byjus |
| 147 | | SOMANADAPALLI | |
| | 2019BECE088 | ABHISHEK | TATA Elxsi |
| | | GUGGILAPU | |
| 148 | | VENKATA SIVA | |
| | 2019BECE089 | BHARGAV | Zycus |
| 149 | | POOSALA SAI SESHA | |
| | 2019BECE090 | NAGA SRINIVAS | Vedanta Ltd. |
| 150 | 2019BECE091 | UJJWAL SINGHAL | Reliance Jio |
| 151 | 2019BECE092 | TUSHAR VATSAL | Zycus |
| 152 | 2017 BECE 072 | TOSHINI VIIISIE | 2500 |
| | 2019BECE095 | FAIZAN ALI MIR | WINJIT Technologies |
| 153 | 2019BECE096 | AMAN KUMAR | Brillio |
| 154 | | RISHABH KUMAR | |
| 134 | 2019BECE097 | GAUD | Medibuddy |
| 155 | | RAYEES AHMAD | |
| 155 | 2019BELE001 | AHANGER | Maruti Suzuki |
| 156 | | | |
| | 2019BELE002 | AAMIR ALI DAR | TATA Projects |
| 157 | 2019BELE007 | JAHANVI SAINI | Vedanta Ltd. |
| 158 | 2010DELE000 | NAMPEN IEEL AND | D14C1- |
| 150 | 2019BELE008 | NAWREEN JEELANI | PlanetSpark |
| 159 | 2019BELE010 | SANNA SHOWKAT | Brillio |
| 160 | 2019BELE015 | WASID ALI | Brillio |
| 1.61 | 2017 BEEE013 | IRSHAD AHMAD | Brinio |
| 161 | 2019BELE016 | TANTRY | Brillio |
| 162 | 2017BEEE010 | 1711111 | Billio |
| | 2019BELE018 | SYED FAHAD | Arka Energy/Solar Labs |
| 163 | 2019BELE019 | MUSKAN | Vedanta Ltd. |
| 164 | 2019BELE023 | FARHAT MANZOOR | Lumenci |
| 165 | 2017 BEEE 023 | THURST WILL COR | Ballieller |
| 105 | 2019BELE024 | HIMANSHU VERMA | Sprinklr |
| 166 | | SAQIB MOHAMMAD | |
| | 2019BELE025 | BHAT | Vedanta Ltd. |
| 167 | 2019BELE027 | DANISH AHMAD MIR | TATA Dunianta |
| | 2019BELE027 | | TATA Projects |
| 168 | 2010DELE020 | SAQLAIN MUSHTAQ | Infonion Table |
| 160 | 2019BELE029 | YATOO | Infenion Tech. |
| 169 | 2019BELE031 | TAMJEEDA BASHIR | Vedanta Ltd. |
| 170 | | ARSALAN RASHID | |
| 170 | 2019BELE034 | THOKER | Lets Transport |
| 171 | 2019BELE038 | ERA SHARMA | Cairn Oil & Gas |
| | | | |
| 172 | 201) BEEE030 | | |

| | | ANNEXURE-I | |
|-----|-------------|-----------------------------|--------------------|
| 173 | 2019BELE045 | VINAY GAJRA | Vedanta Ltd. |
| 174 | 2019BELE046 | MANISH KUMAR GAUTAM | Vedanta Ltd. |
| 175 | 2019BELE047 | RAJULA POOJA | Vedanta Ltd. |
| 176 | 2019BELE051 | KOTTAPALLI MANOHAR REDDY | Vedanta Ltd. |
| 177 | 2019BELE054 | TABEEN BAZAZ | Blue Star |
| 178 | 2019BELE055 | HUZAIF UR REHMAN | Vedanta Ltd. |
| 179 | | | |
| 180 | 2019BELE062 | AMAN DHANORIYA | GreyB |
| 181 | 2019BELE067 | NIRASHA MEENA | Optum |
| 182 | 2019BELE068 | SAHIL FAROOQ | Maruti Suzuki |
| 183 | 2019BELE069 | SHAKTI PRASAD MISHRA | Vedanta Ltd. |
| 184 | 2019BELE072 | ANURAG JAISWAL | TATA Projects |
| 185 | 2019BELE073 | VISHAL KUMAR SINGH | Byjus |
| 186 | 2019BELE074 | SAMIKSHA KUMARI | Optum |
| 187 | 2019BELE076 | ARUNA MITRA | Vedanta Ltd. |
| 188 | 2019BELE077 | ANURAG | Vedanta Ltd. |
| 189 | 2019BELE079 | CHANDRASHEKHAR KUMAR SAH | Nokia |
| 190 | 2019BELE080 | KHUSHWANT ROY | Vedanta Ltd. |
| 191 | 2019BELE081 | PIYUSH THAKUR | ICICI Bank |
| 192 | 2019BELE082 | S SHRIRAM | HDFC |
| 193 | 2019BELE085 | RITESH VERMA | Sagacious Research |
| 194 | 2019BELE087 | SUSHIL TIWARI | Vedanta Ltd. |
| 195 | 2019BELE091 | DIWAKAR KUMAR | Finisar Technology |
| 196 | 2019BELE092 | GUDDU KUMAR | Comviva |
| 197 | 2019BELE028 | SHIKAWAT KUMAR | KEC Internaitonal |
| 198 | 2019BELE030 | ASSMA TAYUB | KEC Internaitonal |
| 199 | 2019BELE039 | PANKAJ SAINI | KEC Internaitonal |
| 200 | 2019BELE037 | ARYAN CHAURASHIYA | KEC Internaitonal |
| 201 | 2019BELE066 | ABHISHEK MOHAN | KEC Internaitonal |

| | | PRAJAPATI | |
|-----|-------------|---------------------------|-----------------------|
| 202 | 2019BELE083 | SWAPAN LALOTRA | KEC Internaitonal |
| 203 | 2019BELE061 | BOLLIPELLI RAHUL | Suzuki Motors Gujarat |
| 204 | 2019BCIV001 | MARIHA FEROZ | L&T |
| 205 | 2019BCIV006 | REZWAN ALI MIR | Vedanta Ltd. |
| 206 | 2019BCIV007 | WARIS UL REYAZ WANI | Vedanta Ltd. |
| 207 | 2019BCIV009 | S SHIEMA ASHRAF | TATA Projects |
| 208 | 2019BCIV012 | IDREES MANZOOR | Vedanta Ltd. |
| 209 | 2019BCIV013 | RUTBA | KEC Internaitonal |
| 210 | 2019BCIV017 | HUMEERA YOUSUF | KEC Internaitonal |
| 211 | 2019BCIV018 | FAIZAN FAYAZ | L&T |
| 212 | 2019BCIV020 | ABISH ATTRI | Byjus |
| 213 | 2019BCIV030 | VANSH PADHIAR | Vedanta Ltd. |
| 214 | 2019BCIV031 | MUSKAAN MUKHTAR | Vedanta Ltd. |
| 215 | 2019BCIV032 | KOMAL GHAI | Byjus |
| 216 | 2019BCIV033 | SOLEYA RASHID | Vedanta Ltd. |
| 217 | 2019BCIV036 | SUMANUYU LAHOTRA | Vedanta Ltd. |
| 218 | 2019BCIV038 | UMAIR GULL | Vedanta Ltd. |
| 219 | 2019BCIV044 | MUNSOOR ABID WANI | Vedanta Ltd. |
| 220 | 2019BCIV048 | MARSHA | Byjus |
| 221 | 2019BCIV051 | KUNWAR SATESH SINGH | L&T |
| 222 | 2019BCIV054 | SAHAR | ICICI Bank |
| 223 | 2019BCIV057 | MUNEEB AHMAD | Cairn Oil & Gas |
| 224 | 2019BCIV061 | MUSHTAQ RASOOL ALLAYEE | Byjus |
| 225 | 2019BCIV067 | ABAS AHMAD KUMAR | L&T |
| 226 | 2019BCIV073 | ASIYA KHURSHEED | TATA Projects |
| 227 | 2019BCIV075 | MUHAMMAD ABRAR BHAT | Vedanta Ltd. |
| 228 | 2019BCIV081 | JUGAL KISHOR SHARMA | KEC Internaitonal |
| 229 | 2019BCIV082 | ADARSH MANHAS | Vedanta Ltd. |
| 230 | 2019BCIV092 | ROHIT KUMAR | KEC Internaitonal |

| | | PANDEY | |
|-----|-------------|-------------------------------------|-------------------|
| 231 | 2019BCIV097 | VISHAV MAHAJAN | TATA Projects |
| 232 | 2019BCIV098 | KHUSHBOO TIWARI | KEC Internaitonal |
| 233 | 2019BCIV099 | ANKIT KUMAR | KEC Internaitonal |
| 234 | 2019BCIV100 | AASHI PAL | KEC Internaitonal |
| 235 | 2019BCIV104 | KRISHNA SHARMA | TATA Projects |
| 236 | 2019BCIV105 | UMAR AFKAR NOMANI | TATA Projects |
| 237 | 2019BCIV117 | GAUTAM KUMAR | L&T |
| 238 | 2019BCIV118 | ABHISHEK KUMAR KARN | Vedanta Ltd. |
| 239 | 2019BCIV124 | RAVI CHANDRA KUMARA | EXL |
| 240 | 2019BCIV125 | MEDEPALLI BEAULA | Byjus |
| 241 | 2019BCIV126 | RANJEET MAURYA | L&T |
| 242 | 2019BCIV128 | SHIVAM KUMAR | KEC Internaitonal |
| 243 | 2019BCIV130 | ROHIT PATEL | L&T |
| 244 | 2019BCIV131 | VISHAL KUMAR | L&T |
| 245 | 2019BCIV139 | SHISHRAM GURJAR | KEC Internaitonal |
| 246 | 2019BCIV145 | SHAMBHARKAR UTKARSH PANDURANG | Byjus |
| 247 | 2019BCIV147 | VIVEK KUMAR | TATA Projects |
| 248 | 2019BCIV150 | RAYEES AHMAD BHAT | TATA Projects |
| 249 | 2019BMEC001 | HARVINDER PAL SINGH | Vedanta Ltd. |
| 250 | 2019BMEC002 | AYUSH | L&T |
| 251 | 2019BMEC003 | LOVISH ATTRI | TATA Projects |
| 252 | 2019BMEC005 | SAHIL JANGRAL | Cairn Oil & Gas |
| 253 | 2019BMEC007 | KIRANJOT SINGH | TATA Elxsi |
| 254 | 2019BMEC008 | SUHAIB MAQBOOL | Vedanta Ltd. |
| 255 | 2019BMEC010 | TANVEER GULZAR DAR | Vedanta Ltd. |
| 256 | 2019BMEC012 | MOHAMMAD IDREES TRAMBOO | Vedanta Ltd. |
| 257 | 2019BMEC013 | ARYAN BHARDWAJ | Intellipaat |

| 2.50 | | | |
|------|-------------|---------------------------|--------------------|
| 258 | 2019BMEC018 | AMAN TIWARI | TT Consultants |
| 259 | 2019BMEC019 | MANISH BADGAL | L&T |
| 260 | 2019BMEC023 | OWAIS FAROOQ BHAT | Vedanta Ltd. |
| 261 | 2019BMEC025 | AKSHIT NANDA | Vedanta Ltd. |
| 262 | 2019BMEC026 | SAMARDEEP SINGH | Steel Strips Wheel |
| 263 | 2019BMEC028 | VIVEK CHAUHAN | JSW |
| 264 | 2019BMEC030 | ANMOL SHARMA | Vedanta Ltd. |
| 265 | 2019BMEC032 | ARBEENA BILAL | Vedanta Ltd. |
| 266 | 2019BMEC033 | JATIN PRASAD TANDAN | L&T |
| 267 | 2019BMEC037 | AQUIB MANZOOR | TATA Projects |
| 268 | 2019BMEC038 | RUPESH KUMAR | TATA Projects |
| 269 | 2019BMEC040 | KESHAV KUMAR JHA | Vedanta Ltd. |
| 270 | 2019BMEC042 | SHAISTA AKHTAR | Vedanta Ltd. |
| 271 | 2019BMEC046 | HARISA FAYAZ | Vedanta Ltd. |
| 272 | 2019BMEC049 | AVHINASH | Steel Strips Wheel |
| 273 | 2019BMEC051 | KRITIKA SHARMA | EXL |
| 274 | 2019BMEC054 | KARTIK RAJESH DAMBHARE | Vedanta Ltd. |
| 275 | 2019BMEC055 | MANIK SHOWKAT | Vedanta Ltd. |
| 276 | 2019BMEC056 | AQUIB HUSSAIN | Steel Strips Wheel |
| 277 | 2019BMEC061 | KASHISH SHARMA | ICICI Bank |
| 278 | 2019BMEC062 | SARANSH SAINI | Vedanta Ltd. |
| 279 | 2019BMEC063 | VELPULA RAVI TEJA | Vedanta Ltd. |
| 280 | 2019BMEC064 | VIVEK KUMAR SINGH | JSW |
| 281 | 2019BMEC065 | ANANT KUMAR THAKUR | TATA Elxsi |
| 282 | 2019BMEC066 | AJAY | Vedanta Ltd. |
| 283 | 2019BMEC068 | ANAND SINGH | Steel Strips Wheel |
| 284 | 2019BMEC069 | ANKIT | Cubastion |
| 285 | 2019BMEC071 | ANSHIKA YADAV | Blue Star |
| 286 | | | |
| 287 | 2019BMEC074 | NEERAJ KUMAR | Vedanta Ltd. |

| 288 | 2019BMEC076 | MANISH L&T | |
|-----|-------------|-----------------------------|-----------------------|
| 289 | 2019BMEC077 | NAKKINA YAMUNA | Byjus |
| 290 | 2019BMEC079 | TUSHAR SAINI | Steel Strips Wheel |
| 291 | 2019BMEC080 | SUBRAT RAI | L&T |
| 292 | 2019BMEC086 | KETAN GOYAL | Steel Strips Wheel |
| 293 | 2019BMEC088 | ANJANI GUPTA | Steel Strips Wheel |
| 294 | 2019BMEC092 | ARISHI YADAV | Vedanta Ltd. |
| 295 | 2019BMEC095 | ADITYA PRAKASH | EXL |
| 296 | 2019BMEC096 | PRITESH SHIVAJIRAO DESAI | Vedanta Ltd. |
| 297 | 2019BMEC099 | SHEIKH HAMZAH JAVEED | Vedanta Ltd. |
| 298 | 2019BMEC043 | MALIK ARSALA NISSAR | Maruti Suzuki |
| 299 | 2019BMEC049 | AVHINASH | Maruti Suzuki |
| 300 | 2019BMEC015 | GURVINDER SINGH | Suzuki Motors Gujarat |
| 301 | 2019BMEC035 | ADARSH JAISWAL | Suzuki Motors Gujarat |
| 302 | 2019BMEC067 | SAMREEN ZAHOOR ZARGAR | Suzuki Motors Gujarat |
| 303 | 2019BMEC070 | SARVESH KUMAR | Suzuki Motors Gujarat |
| 304 | 2019BMEC073 | MAROJU SAITEJHA | Suzuki Motors Gujarat |
| 305 | 2019BCHE020 | Sahil Mehraj | Byjus |
| 306 | 2019BCHE045 | Navied Ahmad | Byjus |
| 307 | 2019BCHE076 | Himanshu Mishra | Byjus |
| 308 | 2019BCHE078 | Saurav Kumar Satyarthi | Byjus |
| 309 | 2019BCHE018 | Vrushal Khobragade | Byjus |
| 310 | 2019BCHE024 | Sartaj Majeed | Cairn Oil & Gas |
| 311 | 2019BCHE067 | Sikha kumari | Cubastion |
| 312 | 2019BCHE062 | Syed Fardin Qadri | EXL |
| 313 | 2019BCHE044 | Abdul moein wani | EXL |
| 314 | 2019BCHE029 | Abdul Hanan | HSBC |
| 315 | 2019BCHE048 | Shariq shabir | ICICI Bank |
| 316 | 2019BCHE012 | Zahid Nazir | ICICI Bank |
| | | | |

| 317 | 2019BCHE041 | Lone Sadam Hussain | Intellipaat |
|-----|-------------|------------------------|--------------|
| 318 | | | • |
| 319 | 2019BCHE028 | Huzaif javid gazi | Vedanta Ltd. |
| 320 | 2019BCHE064 | Nikhil Rewatkar | Vedanta Ltd. |
| 321 | 2019BCHE026 | Tajammul KhaN | Vedanta Ltd. |
| 322 | 2019BCHE079 | AMIT KUMAR VERMA | Vedanta Ltd. |
| 323 | 2019BCHE009 | Shailla | Vedanta Ltd. |
| 324 | 2019BCHE010 | Anuj kumar | Vedanta Ltd. |
| 325 | 2019BCHE063 | Tushar keshri | Vedanta Ltd. |
| 326 | 2019BCHE065 | Khubaan Lateef Kullah | Vedanta Ltd. |
| 327 | 2019BCHE069 | Abhimanyu Kumar | Vedanta Ltd. |
| 328 | 2019BCHE008 | Saksham kohli | Vedanta Ltd. |
| 329 | 2019BCHE023 | MASROUF ASHRAF BHAT | Vedanta Ltd. |
| 330 | 2019BCHE053 | Musaib Bashir | Vedanta Ltd. |
| 331 | 2019BCHE056 | Devananda PT | Vedanta Ltd. |
| 332 | 2019BCHE058 | Riya | Vedanta Ltd. |
| 333 | 2019BCHE059 | Vishal Tripathi | Vedanta Ltd. |
| 334 | 2019BCHE075 | ShaktiSingh | Vedanta Ltd. |
| 335 | 2019BCHE080 | Gaurav Kumar | Vedanta Ltd. |
| 336 | 2019BCHE081 | Saheb Kumar sah | NEXTURN |
| 337 | 2019BCHE015 | Humira Gull | PlanetSpark |
| 338 | 2019BMME001 | Rehana Batool | Vedanta Ltd. |
| 339 | 2019bmme005 | Shahid Bhat | Vedanta Ltd. |
| 340 | 2019BMME006 | Bushra Munir | Byjus |
| 341 | 2019BMME009 | Raman kumar | Vedanta Ltd. |
| 342 | 2019BMME011 | Yoganshi | AMNS India |
| 343 | 2019BMME013 | Rachna Jain | Vedanta Ltd. |
| 344 | 2019BMME015 | Ravindra Poonia | Byjus |
| 345 | 2019BMME016 | Edla Kavya | Vedanta Ltd. |
| 346 | 2019BMME024 | Kamran Aslam | Vedanta Ltd. |

| 347 | 2019bmme026 | Abuzer faridy | Cairn Oil & Gas |
|-----|-------------|-----------------------|--------------------|
| 348 | 2019BMME028 | Afreen Mushtaq | Byjus |
| 349 | 2019BMME029 | Zuhaa khan | Vedanta Ltd. |
| 350 | 2019BMME030 | Sarim Bilal Qureshi | Vedanta Ltd. |
| 351 | 2019BMME032 | Jatin Gopal | Vedanta Ltd. |
| 352 | 2019BMME034 | Mohamad Adnan Rather | GreyB |
| 353 | 2019BMME035 | Faraaz Khan | Vedanta Ltd. |
| 354 | 2019BMME036 | HAZIK FAYAZ MAGREY | Tredence Analytics |
| 355 | 2019BMME039 | Parveen Kour | Byjus |
| 356 | 2019BMME040 | Ruhail javaid gilkar | Vedanta Ltd. |
| 357 | 2019BMME046 | Jajula Brahma teja | AMNS India |
| 358 | 2019BMME053 | Irm manzoor | AMNS India |
| 359 | 2019Bmme058 | Gagan deep Singh | Vedanta Ltd. |
| 360 | 2019BMME068 | Nitish Kumar Sinha | EXL |
| 361 | 2019BMME069 | Kamendra Kaushal | AMNS India |
| 362 | 2019BMME070 | Sunil Kumar | Vedanta Ltd. |
| 363 | 2019BMME072 | Kapil | Vedanta Ltd. |
| 364 | 2019BMME071 | Hariom chauhan | NEXTURN |
| 365 | 2019BMME018 | Aryan Gupta | PlanetSpark |

Question: The manner in which the impediments in the selection process of students are being removed by these private institutions, company-wise.

NIT Srinagar takes various measures to remove impediments in the selection process of students, company wise. Here are the few steps that our institution takes:

- Providing Career Guidance and Skill Development: We provide career guidance and skill
 development programs to students from the beginning of their academic journey. This helps
 students understand their strengths and weaknesses, and choose a career path that suits
 their interests and skills. Also, it helps them develop the required skills and competencies
 that companies are looking for.
- Offering Internships and Industry Collaborations: We have established partnerships and
 collaborations with industries to provide students with practical exposure and work
 experience. This helps students understand the real-world challenges and requirements of
 the industry. It also helps companies identify talented students and groom them for future
 employment.
- 3. Conducting Campus Recruitment Drives: We invite companies to conduct campus recruitment drives and interact with students. This helps companies understand the quality of education and the skill level of students. It also helps students interact with recruiters, understand the job requirements, and prepare accordingly.
- 4. Ensuring Transparent and Fair Selection Process: We ensure a transparent and fair selection process for companies. This helps companies identify talented students and offer them job opportunities. It also helps students understand the criteria for selection and prepare accordingly.
- 5. Providing Career Counselling and Support: We provide career counselling and support to students who do not get placed immediately after graduation. This helps them understand their shortcomings and work on improving their skills. It also helps them explore alternative career options and make informed decisions.

Question: Other reformative measures being taken by Government in the field of education and employment considering the bright future of students.

Some of the reformative measures taken by NIT Srinagar to improve education and employment opportunities for students:

- 1. Curriculum redesign: We have redesigned our curriculum to make it more relevant and practical. We have incorporated industry-relevant skills and knowledge, new technologies, and emerging trends to equip students with the skills they need to succeed in the workforce.
- 2. Industry partnerships: We have forged partnerships with industry players to provide students with opportunities for internships, co-op placements, and other forms of experiential learning. This enables students to apply what they learn in class to real-world problems and get a taste of what it's like to work in the industry.
- 3. Career guidance and counselling: We offer career guidance and counselling services to students to help them make informed career choices. This includes information on job prospects, salary expectations, and the skills and qualifications required for different positions.
- 4. Soft skills development: We offer courses and workshops on soft skills development, such as communication, teamwork, leadership, and problem-solving. These skills are highly valued by employers and can give students a competitive edge in the job market.
- 5. Research and innovation: We encourage research and innovation by providing students with opportunities to work on cutting-edge projects and collaborate with faculty members on research initiatives. This enables students to develop critical thinking skills and foster creativity and innovation.

Overall, NIT Srinagar is agile and adaptive in its approach to education and employment to ensure that students are well-prepared for the future work-place. By taking reformative measures like those listed above, we help students achieve their career goals and contribute to the growth and development of the nation.

ANNEXURE II

| S.No | Name | EnrollmentNo | Adm_Category | Batch Year |
|------|-------------------------|--------------|--------------|------------|
| 1 | SUDHANSHU ARYA | 2020BCHE011 | SC | 2020 |
| 2 | PALLAVI | 2020BCHE012 | SC | 2020 |
| 3 | MAHIMA DEVI | 2020BCHE013 | SC | 2020 |
| 4 | NIKITA RAJARWAL | 2020BCHE015 | ST | 2020 |
| 5 | LABBI SHIVARAMA KRISHNA | 2020BCIV063 | SC | 2020 |
| 6 | DHARMENDRA PANTH | 2020BCIV084 | SC | 2020 |
| 7 | RAJAT KALSI | 2020BCIV064 | SC | 2020 |
| 8 | ASHISH KUMAR | 2020BCIV065 | SC | 2020 |
| 9 | RAJAT KUMAR | 2020BCIV066 | SC | 2020 |
| 10 | PAPPU | 2020BCIV067 | SC | 2020 |
| 11 | RAHUL BHARTI | 2020BCIV068 | SC | 2020 |
| 12 | ANISH SANGRAL | 2020BCIV069 | SC | 2020 |
| 13 | VARUN SHIVGOTRA | 2020BCIV070 | SC | 2020 |
| 14 | SAMEER ATTRI | 2020BCIV071 | SC | 2020 |
| 15 | DHRUV GHAI | 2020BCIV072 | SC | 2020 |
| 16 | ASHISH KUMAR | 2020BCIV073 | SC | 2020 |
| 17 | SHEETAL BHAGAT | 2020BCIV074 | SC | 2020 |
| 18 | ABHIJEET KUMAR | 2020BCIV075 | SC | 2020 |
| 19 | SHARAZ AHMED | 2020BCIV076 | ST | 2020 |
| 20 | AFAQ UL ISLAM | 2020BCIV077 | ST | 2020 |
| 21 | MUHAMMAD ZEESHAN REYAZ | 2020BCIV078 | ST | 2020 |
| 22 | MANDADI NITHEESH KUMAR | 2020BCIV079 | ST | 2020 |
| 23 | FARZANA KOUSER | 2020BCIV080 | ST | 2020 |
| 24 | AMAN THAPPA | 2020BCSE028 | SC | 2020 |
| 25 | HIMANSHU | 2020BCSE029 | SC | 2020 |
| 26 | J MEGHNA | 2020BCSE030 | SC | 2020 |
| 27 | DALJEET SINGH | 2020BCSE031 | SC | 2020 |
| 28 | NEERAJ KUMAR | 2020BCSE032 | SC | 2020 |
| 29 | ARSHAD ISHAQ CHOUHAN | 2020BCSE033 | ST | 2020 |
| 30 | AMIR SHABIR | 2020BCSE034 | ST | 2020 |
| 31 | RAYAN WAHID BHAT | 2020BCSE035 | ST | 2020 |
| 32 | HINA | 2020BCSE036 | ST | 2020 |
| 33 | ANKUSH ANGURAL | 2020BELE011 | SC | 2020 |
| 34 | RITVIK CHITRALIA | 2020BELE012 | SC | 2020 |
| 35 | RISHIB BAJGOTRA | 2020BELE013 | SC | 2020 |
| 36 | DEEPAK KUMAR | 2020BELE014 | SC | 2020 |
| 37 | HARSH BABORIA | 2020BELE015 | SC | 2020 |
| 38 | HIMANI NAGOTRA | 2020BELE016 | SC | 2020 |
| 39 | SHAILENDRA KUMAR MEENA | 2020BELE017 | ST | 2020 |
| 40 | EHATSHAM HUSSAIN | 2020BELE018 | ST | 2020 |
| 41 | UMESH JANGRAL | 2020BECE012 | SC | 2020 |
| 42 | ARPITA ARYAN | 2020BECE013 | SC | 2020 |
| 43 | AKSHAY KUMAR | 2020BECE014 | SC | 2020 |
| 44 | VISHAL FOUNSA | 2020BELE115 | SC | 2020 |
| 45 | TAHIR AHMAD BADANA | 2020BECE016 | ST | 2020 |

| 46 | MUSKAN BILAL | 2020BECE017 | ST | 2020 |
|----|----------------------------|----------------------------|----|------|
| 47 | UDAY BHAN | 2020BECE017 2020BITE007 | SC | 2020 |
| 48 | ROHIT SINGH | 2020BITE007 | SC | 2020 |
| 49 | AKARSHIT KUMAR | 2020BITE008 | SC | 2020 |
| | | 2020BITE009 | ST | 2020 |
| 50 | GAURAV MEENA | | | |
| 51 | SHAGUN BHATT | 2020BITE011 | ST | 2020 |
| 52 | ZEESHAN SHARIF | 2020BITE012 | ST | 2020 |
| 53 | ISHITA SHARMA | 2020BITE013 | ST | 2020 |
| 54 | PRIYANSHU DOGRA | 2020BMEC018 | SC | 2020 |
| 55 | AKASH KUMAR MAHAWAR | 2020BMEC019 | SC | 2020 |
| 56 | RAJEEV KUMAR | 2020BMEC020 | SC | 2020 |
| 57 | SACHIN KUMAR | 2020BMEC021 | SC | 2020 |
| 58 | ANKIT GADGOTRA | 2020BMEC022 | SC | 2020 |
| 59 | ANJALI BASSAN | 2020BMEC023 | SC | 2020 |
| 60 | RITIK KUMAR | 2020BMEC024 | ST | 2020 |
| 61 | AADIL RASHID LONE | 2020BMEC025 | ST | 2020 |
| 62 | RINCHAN DOLMA | 2020BMEC026 | ST | 2020 |
| 63 | SAHIL KUMAR | 2020BMME019 | SC | 2020 |
| 64 | PRITI THAPPA | 2020BMME020 | SC | 2020 |
| 65 | ROHIT KUMAR | 2020BMME021 | SC | 2020 |
| 66 | JARPULA RAMA KRISHNA | 2020BMME022 | ST | 2020 |
| 67 | ARYAN GAUTAM | 2020BCHE072 | SC | 2020 |
| 68 | RANJEET SINGH | 2020BCHE073 | SC | 2020 |
| 69 | PRASHANT YELUMALAI KILLAN | 2020BCHE074 | SC | 2020 |
| 70 | VISHAL KUMAR | 2020BCHE075 | SC | 2020 |
| 71 | NALLABARIKI VENKATESH BABU | 2020BCHE076 | SC | 2020 |
| 72 | TANUPRIYA VERMA | 2020BCHE077 | SC | 2020 |
| 73 | ADITYA KUMAR | 2020BMEC124 | SC | 2020 |
| 74 | RAHUL KUMAR | 2020BCHE079 | SC | 2020 |
| 75 | DEEPAK BHAGAT | 2020BCHE080 | SC | 2020 |
| 76 | PANKAJ KARLUPIA | 2020BCHE081 | SC | 2020 |
| 77 | GOURAV BADGAL | 2020BECE107 | SC | 2020 |
| 78 | VISHAL MEENA | 2020BCHE083 | ST | 2020 |
| 79 | KETHAVATH RAKESH | 2020BCHE084 | ST | 2020 |
| 80 | MOHD SHARAFAT KATARIA | 2020BCHE085 | ST | 2020 |
| 81 | MOHD SAFEER | 2020BCHE086 | ST | 2020 |
| 82 | ADNAN ALI | 2020BCHE087 | ST | 2020 |
| 83 | RIFAT ISLAM | 2020BCHE089 | ST | 2020 |
| 84 | PATIL HARSHWARDHAN RAHUL | 2020BMME058 | SC | 2020 |
| 85 | BADDA MAHITH | 2020BMME059 | SC | 2020 |
| 86 | ABHIJEET DAS | 2020BMME060 | SC | 2020 |
| 87 | SONU KUMAR | 2020BMME061 | SC | 2020 |
| 88 | NIRAJ KUMAR | 2020BMME062 | SC | 2020 |
| 89 | VANSHIKA KOHLI | 2020BMME063 | SC | 2020 |
| 90 | NIKHIL GURGOTRA | 2020BMME064 | SC | 2020 |
| 91 | AKHIL GORKA | 2020BMME065 | SC | 2020 |
| 92 | TANISH THAPPA | 2020BMME066 | SC | 2020 |
| 93 | SANJEEV MEENA | 2020BMME067 | ST | 2020 |

| 94 95 96 | GORLE JANARDHANRAO RAQIB SADIQ MIR | 2020BMME068 | ST | 2020 |
|----------------|---------------------------------------|------------------|----|--------|
| | KAOIB SADIO MIK | L DODODNA ATECCO | CT | 1 2020 |
| 96 | ` ` ` | 2020BMME069 | ST | 2020 |
| 1 07 | BANAVATH GETHANJALI | 2020BMME070 | ST | 2020 |
| 97 | TENZINE NINJE | 2020BMME071 | ST | 2020 |
| 98 | NAZIA FATIMA | 2020BMME072 | ST | 2020 |
| 99 | UMESH CHANDRA | 2020BCIV156 | SC | 2020 |
| 100 | AJAY KULDEEP | 2020BCIV175 | SC | 2020 |
| 101 | PRAFUL NAINI | 2020BCIV144 | SC | 2020 |
| 102 | AMIT KUMAR | 2020BCIV157 | SC | 2020 |
| 103 | ROHIT KUMAR | 2020BCIV158 | SC | 2020 |
| 104 | ADARSH KUMAR | 2020BCIV159 | SC | 2020 |
| 105 | NUKAPANGU DIVYA | 2020BCIV160 | SC | 2020 |
| 106 | VAISHNAVI | 2020BCIV161 | SC | 2020 |
| 107 | AMBADE DIKSHANGI NARESH | 2020BCIV162 | SC | 2020 |
| 108 | JHANVI BHARTI | 2020BCIV163 | SC | 2020 |
| 109 | SPARSH SAMYAL | 2020BCIV164 | SC | 2020 |
| 110 | GOURAV PANJNATHIA | 2020BCIV165 | SC | 2020 |
| 111 | HEMANT MEENA | 2020BCIV166 | ST | 2020 |
| 112 | MUDE SASI KUMAR NAIK | 2020BCIV167 | ST | 2020 |
| 113 | AKASH KUMAR MEENA | 2020BCIV169 | ST | 2020 |
| 114 | SUNEEL KUMAR MEENA | 2020BCIV170 | ST | 2020 |
| 115 | BABAR HUSSAIN KHAN | 2020BCIV171 | ST | 2020 |
| 116 | KOMAL MEENA | 2020BCIV173 | ST | 2020 |
| 117 | ATUL KUMAR GAUTAM | 2020BCSE062 | SC | 2020 |
| 118 | GORANTLA THRIVENI | 2020BCSE063 | SC | 2020 |
| 119 | YUVRAJ YASHMEET SINGH | 2020BCSE064 | SC | 2020 |
| 120 | VIJENDRA KUMAR KASOTIA | 2020BCSE065 | SC | 2020 |
| 121 | SANDRA NITHIN | 2020BCSE066 | SC | 2020 |
| 122 | KARANPREET SINGH | 2020BCSE067 | SC | 2020 |
| 123 | SMILE | 2020BCSE068 | SC | 2020 |
| 124 | ANKUSH BADYAL | 2020BCSE069 | SC | 2020 |
| 125 | ANKIT KUMAR GYAN | 2020BCSE070 | ST | 2020 |
| 126 | YOGENDRA MEENA | 2020BCSE081 | ST | 2020 |
| 127 | KUNDAN KUMAR | 2020BITE069 | SC | 2020 |
| 128 | BHAGAT SNEHANKIT NARENDRA | 2020BITE070 | SC | 2020 |
| 129 | RAHUL KUMAR | 2020BITE071 | SC | 2020 |
| 130 | UDAYVEER SINGH | 2020BITE072 | SC | 2020 |
| 131 | MOUSUMI BISWAS | 2020BITE073 | SC | 2020 |
| 132 | SONIA | 2020BITE074 | SC | 2020 |
| 133 | SOMMIT THAPPA | 2020BITE075 | SC | 2020 |
| 134 | TANIA | 2020BITE076 | SC | 2020 |
| 135 | VIKRAM DIGRA | 2020BITE077 | SC | 2020 |
| 136 | AKANKSHA KUMARI | 2020BITE078 | SC | 2020 |
| 137 | GOUTAM MECH | 2020BITE079 | ST | 2020 |
| 138 | RATHLAVATH GANESH | 2020BITE080 | ST | 2020 |
| 139 | ZEESHAN ARIF | 2020BITE081 | ST | 2020 |
| 140 | RISHAV HODOKER | 2020BITE082 | ST | 2020 |
| 141 | ANUDIT KARDAM | 2020BELE093 | SC | 2020 |

| | | | | T |
|------|-------------------------|-------------|----|------|
| 142 | LUCKY MAHOR | 2020BELE094 | SC | 2020 |
| 143 | YAMAN | 2020BELE095 | SC | 2020 |
| 144 | AVINASH SAMARIA | 2020BELE096 | SC | 2020 |
| 145 | MANISH JATAW | 2020BECE086 | SC | 2020 |
| 146 | ANKUR INDRAJIT NARWADE | 2020BECE087 | SC | 2020 |
| 147 | ASHISH TANWAR | 2020BECE088 | SC | 2020 |
| 148 | GAJANAN VINAYAK | 2020BECE089 | SC | 2020 |
| 149 | ARIGELA PUSHPA RAJU | 2020BECE090 | SC | 2020 |
| 150 | MONU CHAUHAN | 2020BECE091 | SC | 2020 |
| 151 | SIMRAN BATWAL | 2020BECE092 | SC | 2020 |
| 152 | NARE JAHNAVI ALEKHYA | 2020BECE093 | SC | 2020 |
| 153 | HARSH DEEP SINGH | 2020BELE097 | SC | 2020 |
| 154 | MSAKSHAM | 2020BELE098 | SC | 2020 |
| 155 | PUNIT BHARDWAJ | 2020BECE094 | SC | 2020 |
| 156 | KAUSHINDER | 2020BELE099 | SC | 2020 |
| 157 | SAHIL BANAL | 2020BECE095 | SC | 2020 |
| 158 | PRATHAM DABEE | 2020BECE096 | SC | 2020 |
| 159 | SAHIL KUMAR BHARDWAJ | 2020BELE100 | SC | 2020 |
| 160 | SANIA BHAGAT | 2020BECE097 | SC | 2020 |
| 161 | BHUKYA MAHESH BABU | 2020BECE098 | ST | 2020 |
| 162 | LAKSHITA PICHOLIYA | 2020BELE101 | SC | 2020 |
| 163 | MALOTH VISHNU VARDHAN | 2020BECE099 | ST | 2020 |
| 164 | KAMPA BHARATH KUMAR | 2020BECE100 | ST | 2020 |
| 165 | YERAMALA SRAVANTHI | 2020BELE102 | SC | 2020 |
| 166 | HEMLATA | 2020BECE101 | ST | 2020 |
| 167 | SHAHBAZ SAYEED SHAH | 2020BECE102 | ST | 2020 |
| 168 | ABHINANDAN SINGH | 2020BELE103 | SC | 2020 |
| 169 | MOHD ALTAF KALAS | 2020BECE103 | ST | 2020 |
| 170 | RAVI MEENA | 2020BELE104 | ST | 2020 |
| 171 | MOHAMMAD ABDULLAH BALTI | 2020BELE105 | ST | 2020 |
| 172 | MOHAMMAD MUSHEER UL HAQ | 2020BELE107 | ST | 2020 |
| 173 | LEENA | 2020BELE108 | ST | 2020 |
| 174 | RAHIYA HUSSAIN | 2020BELE110 | ST | 2020 |
| 175 | SAMEEKSHA MEENA | 2020BMEC042 | ST | 2020 |
| 176 | SHAHID REHMAN | 2020BMEC043 | ST | 2020 |
| 177 | SOHEIB HUSSAN | 2020BMEC046 | ST | 2020 |
| 178 | RAJNISH MEENA | 2020BMEC048 | ST | 2020 |
| 179 | JAYPRAKASH MEENA | 2020BMEC049 | ST | 2020 |
| 180 | VIKAS KUMAR | 2020BMEC050 | SC | 2020 |
| 181 | HIMANSHU SAGAR | 2020BMEC051 | SC | 2020 |
| 182 | TUSHAR JALOTRA | 2020BMEC052 | SC | 2020 |
| 183 | LINGAM RATNA SRI KANTHI | 2020BMEC054 | SC | 2020 |
| 184 | YASH BHARTI | 2020BMEC056 | SC | 2020 |
| 185 | KAUSHAL JATAV | 2020BMEC057 | SC | 2020 |
| 186 | PALLEKONDU UMESH | 2020BMEC059 | SC | 2020 |
| 187 | SACHIN VERMA | 2020BMEC060 | SC | 2020 |
| 188 | AMADALA SUJITH | 2020BMEC062 | SC | 2020 |
| 189 | DANDRE SANJANA | 2020BCHE098 | SC | 2020 |
| - 07 | | | | |

| 100 | DD 4 CHANE MEEN A | 2020DELE112 | CT | 2020 |
|-----|------------------------------|-------------|----|------|
| 190 | PRASHANT MEENA | 2020BELE112 | ST | 2020 |
| 191 | ADITI SINGH | 2020BMEC119 | SC | 2020 |
| 192 | ARRAVALLI RATNA SHREYA | 2020BMME089 | SC | 2020 |
| 193 | SAROJ KUMAR DAS | 2020BMME090 | SC | 2020 |
| 194 | RITESH BAIRWA | 2020BMME093 | SC | 2020 |
| 195 | NIKHIL | 2021BECE077 | SC | 2021 |
| 196 | SURESH KUMAR | 2021BECE078 | SC | 2021 |
| 197 | NITENDRA KUMAR | 2021BECE079 | SC | 2021 |
| 198 | ABHIMANYU SANGRAL | 2021BECE080 | SC | 2021 |
| 199 | EMBETI SAKETH | 2021BECE081 | SC | 2021 |
| 200 | PRINCE TAVITIKI | 2021BECE082 | SC | 2021 |
| 201 | SHIVAM KUMAR | 2021BECE083 | SC | 2021 |
| 202 | YARRAMOTHU ABHIGNA | 2021BECE084 | SC | 2021 |
| 203 | PERUSOMULA RADHIKA MEGHAMALA | 2021BECE085 | SC | 2021 |
| 204 | RAHUL KUMAR | 2021BECE086 | SC | 2021 |
| 205 | SARIKA HANS | 2021BECE087 | SC | 2021 |
| 206 | ROHIT THAPPA | 2021BECE088 | SC | 2021 |
| 207 | ANTRIKSH KUMAR | 2021BECE089 | SC | 2021 |
| 208 | ROHAN BHAGAT | 2021BECE090 | SC | 2021 |
| 209 | SUHANI BHARDWAJ | 2021BECE093 | SC | 2021 |
| 210 | GUGULOTHU RAHUL NAYAK | 2021BECE095 | ST | 2021 |
| 211 | ZUBAIR AHMAD BAJAD | 2021BECE096 | ST | 2021 |
| 212 | SHANKAR MUNDA | 2021BECE097 | ST | 2021 |
| 213 | KOYYALA PRASANNA MOHAN | 2021BECE092 | ST | 2021 |
| 214 | ASRAR AHMED | 2021BECE098 | ST | 2021 |
| 215 | SYED ASHRAF HUSSAIN | 2021BECE099 | ST | 2021 |
| 216 | NIRBHAY KUMAR | 2021BCIV116 | SC | 2021 |
| 217 | RAMAVATH SWAPNA | 2021BECE100 | ST | 2021 |
| 218 | RAHUL MAHAWAR | 2021BCIV117 | SC | 2021 |
| 219 | AMAR JEET SINGH | 2021BCIV118 | SC | 2021 |
| 220 | GAURAV DORAWAL | 2021BCIV119 | SC | 2021 |
| 221 | SOURABH VERMA | 2021BCIV120 | SC | 2021 |
| 222 | RITIK BHARGAV | 2021BCIV121 | SC | 2021 |
| 223 | SANJAY BAIRWA | 2021BCIV122 | SC | 2021 |
| 224 | AREKANTI VIJAY KUMAR | 2021BCIV123 | SC | 2021 |
| 225 | SHARAD KUMAR | 2021BCIV124 | SC | 2021 |
| 226 | HIMANSHU KUMAR | 2021BCIV125 | SC | 2021 |
| 227 | HRITISH BHAGAT | 2021BCIV126 | SC | 2021 |
| 228 | MOHIT ATTRI | 2021BCIV128 | SC | 2021 |
| 229 | PRIYANKA KUMARI | 2021BCIV129 | SC | 2021 |
| 230 | GURSANWAR DHILLON | 2021BCIV130 | SC | 2021 |
| 231 | RAJIV SINGH | 2021BCHE069 | SC | 2021 |
| 232 | LOVELESH BORILE | 2021BCHE068 | SC | 2021 |
| 233 | RAVINA KUMARI | 2021BCIV131 | SC | 2021 |
| 234 | RITIK MOHABE | 2021BCHE067 | SC | 2021 |
| 235 | ARYAN KARLOPIA | 2021BCIV132 | SC | 2021 |
| 236 | AKANKSHA VERMA | 2021BCIV133 | SC | 2021 |
| 237 | VIVEK KUMAR | 2021BCHE075 | SC | 2021 |

| 238 | HARSH KARLOOPIA | 2021BCIV134 | SC | 2021 |
|-----|--------------------------|-------------|----|------|
| 239 | ANKIT KUMAR | 2021BCHE071 | SC | 2021 |
| 240 | AKSHIT DIGRA | 2021BCIV135 | SC | 2021 |
| 241 | GAURAV KUMAR | 2021BCHE076 | SC | 2021 |
| 242 | ADITYA KUMAR | 2021BCIV136 | SC | 2021 |
| 243 | MUNISH KUMAR DOGRA | 2021BCIV137 | SC | 2021 |
| 244 | GOVARDHANAGIRI AISHWARYA | 2021BCHE073 | SC | 2021 |
| 245 | SAKSHER SINGH | 2021BCIV138 | SC | 2021 |
| 246 | ARMAAN JANGRAL | 2021BCIV139 | SC | 2021 |
| 247 | SANDHYA SAKET | 2021BCHE074 | SC | 2021 |
| 248 | SHUBAM DEEP THAPPA | 2021BCIV140 | SC | 2021 |
| 249 | SHIVANGI | 2021BCIV141 | SC | 2021 |
| 250 | KHUSHBOO | 2021BCHE072 | SC | 2021 |
| 251 | MUDASIR JABAR SHIEKH | 2021BCIV142 | ST | 2021 |
| 252 | AHTSHAM UL HAQ | 2021BCIV143 | ST | 2021 |
| 253 | SALIL SALALIA | 2021BCHE082 | SC | 2021 |
| 254 | DEEPAK THAPA | 2021BCHE081 | SC | 2021 |
| 255 | PANKAJ MEENA | 2021BCIV145 | ST | 2021 |
| 256 | RAHUL ATTRI | 2021BCHE080 | SC | 2021 |
| 257 | YOGESH KUMAR | 2021BCHE083 | SC | 2021 |
| 258 | RAJKUMAR MEENA | 2021BCIV147 | ST | 2021 |
| 259 | HIMANSHU MEENA | 2021BCIV148 | ST | 2021 |
| 260 | RESHAV MUNDAY | 2021BCHE084 | SC | 2021 |
| 261 | SAWAN ORAON | 2021BCIV149 | ST | 2021 |
| 262 | YOGESH MEENA | 2021BCHE085 | ST | 2021 |
| 263 | MITESH MEENA | 2021BCIV150 | ST | 2021 |
| 264 | IRFAN AHMED | 2021BCIV153 | ST | 2021 |
| 265 | JAVEED SARFRAZ | 2021BCHE086 | ST | 2021 |
| 266 | MACHUNLUNGLIU PHAOMEI | 2021BCIV154 | ST | 2021 |
| 267 | ADNAN | 2021BCIV155 | ST | 2021 |
| 268 | VIVEK SINGH | 2021BCHE087 | ST | 2021 |
| 269 | ARJUMAN BANOO | 2021BCIV156 | ST | 2021 |
| 270 | JIGMET DOLMA | 2021BCHE090 | ST | 2021 |
| 271 | ASMA CHOWDHARY | 2021BCHE088 | ST | 2021 |
| 272 | SURANNAGARI MAHANTHI | 2021BCSE063 | SC | 2021 |
| 273 | SANKALP SUMAN | 2021BCSE064 | SC | 2021 |
| 274 | ARYAN | 2021BCSE065 | SC | 2021 |
| 275 | SUNNY KUMAR | 2021BCSE066 | SC | 2021 |
| 276 | ANURAG | 2021BCSE067 | SC | 2021 |
| 277 | LOKIT KAWASKAR | 2021BCSE068 | SC | 2021 |
| 278 | PRANJAL VERMA | 2021BCSE069 | SC | 2021 |
| 279 | PRATIBHANU JARNGAL | 2021BCSE070 | SC | 2021 |
| 280 | DANISH KALSI | 2021BCSE071 | SC | 2021 |
| 281 | LALITA | 2021BCSE072 | SC | 2021 |
| 282 | NIKHIL KUMAR | 2021BCSE073 | SC | 2021 |
| 283 | ARJUN TANOTRA | 2021BCSE074 | SC | 2021 |
| 284 | KIRAN KUMARI | 2021BCSE075 | SC | 2021 |
| 285 | UMER IQBAL | 2021BCSE076 | ST | 2021 |

| 286 | MOHD RAIES LONE | 2021BCSE077 | ST | 2021 |
|-----|--------------------------|-------------|----|------|
| 287 | GUGULOTHU LINGANNA | 2021BCSE079 | ST | 2021 |
| 288 | JADHAV SAI KIRAN | 2021BCSE080 | ST | 2021 |
| 289 | MOHD FAISAL HAMEED | 2021BCSE081 | ST | 2021 |
| 290 | WASEEMA FIRDOUS QADRI | 2021BCSE083 | ST | 2021 |
| 291 | SOUMIK JIT | 2021BMEC086 | SC | 2021 |
| 292 | MANISH KUMAR | 2021BMEC087 | SC | 2021 |
| 293 | SANJIL JAYAS | 2021BMEC088 | SC | 2021 |
| 294 | NAVNEET KUMAR | 2021BMEC089 | SC | 2021 |
| 295 | PRINCE KUMAR | 2021BMEC090 | SC | 2021 |
| 296 | MANISH | 2021BMEC091 | SC | 2021 |
| 297 | PRADEEP JONWAL | 2021BMEC092 | SC | 2021 |
| 298 | AVANTIKA SINGH SHIROMANI | 2021BMEC093 | SC | 2021 |
| 299 | GAWAI SAMATA SHYAMKUMAR | 2021BMEC094 | SC | 2021 |
| 300 | AKANKSHA KHANGAR | 2021BMEC095 | SC | 2021 |
| 301 | RAHUL KUNDAN | 2021BMEC096 | SC | 2021 |
| 302 | RAPAKA PRANAYA SRI | 2021BMEC097 | SC | 2021 |
| 303 | ANIMESH SARNGAL | 2021BMEC098 | SC | 2021 |
| 304 | ARYAN VIJAY | 2021BMEC099 | SC | 2021 |
| 305 | KUNAL DIWAKER | 2021BMEC100 | SC | 2021 |
| 306 | SAWAN SINGH SHEETAL | 2021BMEC101 | SC | 2021 |
| 307 | VARUN P THAPA | 2021BMEC102 | SC | 2021 |
| 308 | RICKY BHAGAT | 2021BMEC103 | SC | 2021 |
| 309 | LOKENDRA SINGH MEENA | 2021BMEC105 | ST | 2021 |
| 310 | ADNAN UL HAQ | 2021BMEC106 | ST | 2021 |
| 311 | IKHLAQ HUSSAIN KHATANA | 2021BMEC107 | ST | 2021 |
| 312 | SURENDRA SINGH MEENA | 2021BMEC109 | ST | 2021 |
| 313 | KARAMTHOT HARSHAVARDHAN | 2021BMEC110 | ST | 2021 |
| 314 | DANISH SHABIR | 2021BMEC111 | ST | 2021 |
| 315 | PAIDA PAVANI | 2021BMEC113 | ST | 2021 |
| 316 | SANIA ALI KHATANA | 2021BMEC114 | ST | 2021 |
| 317 | AMAN SEWALEYA | 2021BITE066 | SC | 2021 |
| 318 | ADARSH DEWANAND FULZELE | 2021BITE067 | SC | 2021 |
| 319 | UPPU VAMSI | 2021BITE068 | SC | 2021 |
| 320 | YEDKE VAIBHAV RAMESHWAR | 2021BITE069 | SC | 2021 |
| 321 | ARYAN NARAYAN KUTTARMARE | 2021BITE070 | SC | 2021 |
| 322 | RAKHI | 2021BITE071 | SC | 2021 |
| 323 | KANCHAN MORE | 2021BITE072 | SC | 2021 |
| 324 | KARTIV SHANT | 2021BITE073 | SC | 2021 |
| 325 | ROHINISHKSINGH | 2021BITE074 | SC | 2021 |
| 326 | KHUSHI RENU | 2021BITE075 | SC | 2021 |
| 327 | TUSHAR DOGRA | 2021BITE076 | SC | 2021 |
| 328 | LOKESHWAR BHAGAT | 2021BITE077 | SC | 2021 |
| 329 | NISHANT CHANGOTRA | 2021BITE078 | SC | 2021 |
| 330 | RAHUL MEENA | 2021BITE079 | ST | 2021 |
| 331 | SHAKIL HUSSAIN | 2021BITE080 | ST | 2021 |
| 332 | MOHAMMAD TAHIR RAZZA | 2021BITE081 | ST | 2021 |
| 333 | UMAR GEELANI | 2021BITE082 | ST | 2021 |

| | | 1 | | |
|-----|------------------------------------|----------------------------|-----|------|
| 334 | MANUPATI JAIDEEP | 2021BITE083 | ST | 2021 |
| 335 | VISLAVATH PAVANI | 2021BITE084 | ST | 2021 |
| 336 | DANISHTA AKHTER | 2021BITE087 | ST | 2021 |
| 337 | SANJAY MAURYA | 2021BELE019 | SC | 2021 |
| 338 | VISHAL | 2021BELE020 | SC | 2021 |
| 339 | SOURAV GOYAL | 2021BELE021 | SC | 2021 |
| 340 | HEMANT | 2021BELE022 | SC | 2021 |
| 341 | UDIT SINGH | 2021BELE023 | SC | 2021 |
| 342 | VIVEK PRATAP SINGH | 2021BELE024 | SC | 2021 |
| 343 | BHUPESH BASWAL | 2021BELE025 | SC | 2021 |
| 344 | ANJALI SONKAR | 2021BELE026 | SC | 2021 |
| 345 | ARPITA SINGH | 2021BELE027 | SC | 2021 |
| 346 | KULDEEP KUMAR RAJAK | 2021BELE029 | SC | 2021 |
| 347 | AAKASHDEEP | 2021BELE030 | SC | 2021 |
| 348 | RAJAT LALOTRA | 2021BELE031 | SC | 2021 |
| 349 | ADITYA SINGH | 2021BELE032 | SC | 2021 |
| 350 | ARYAN THAPPA | 2021BELE033 | SC | 2021 |
| 351 | KANHAIYA KUMAR | 2021BMME077 | SC | 2021 |
| 352 | SUSHIL KUMAR | 2021BELE034 | SC | 2021 |
| 353 | TANMAY BALASAHEB DHOBALE | 2021BMME078 | SC | 2021 |
| 354 | SUNDEEP KUMAR | 2021BELE035 | SC | 2021 |
| 355 | PALAK DOGRA | 2021BELE036 | SC | 2021 |
| 356 | MANISH KUMAR | 2021BMME079 | SC | 2021 |
| 357 | ANKIT KUMAR MEENA | 2021BELE037 | ST | 2021 |
| 358 | RITIK RAJ | 2021BMME080 | SC | 2021 |
| 359 | POOJA KUMARI MEENA | 2021BELE038 | ST | 2021 |
| 360 | HIWALE SHANTANU VASANT | 2021BMME081 | SC | 2021 |
| 361 | SHASHI PRAKASH GOND | 2021BELE039 | ST | 2021 |
| 362 | JONNAKUTI SRIHARSHA | 2021BMME082 | SC | 2021 |
| 363 | KODI VIDYA SAGAR | 2021BITE091 | ST | 2021 |
| 364 | GURIVINDAPALLI RISHI CHANDRAN BABU | 2021BMME083 | SC | 2021 |
| 365 | SADAM HUSSAIN | 2021BELE041 | ST | 2021 |
| 366 | MOREY MAYURI MANOHAR | 2021BMME084 | SC | 2021 |
| 367 | MOHD HASSAN | 2021BELE042 | ST | 2021 |
| 368 | DANISHVEER SINGH | 2021BMME085 | SC | 2021 |
| 369 | HIMANSHU DUBEY | 2021BMME086 | SC | 2021 |
| 370 | MOHAMMAD DAWOOD | 2021BELE044 | ST | 2021 |
| 371 | GURMEET KARLOOPIA | 2021BMME088 | SC | 2021 |
| 372 | NAGMA AKHTER | 2021BELE046 | ST | 2021 |
| 373 | SURESH MEENA | 2021BMME090 | ST | 2021 |
| 374 | ASHIQ HUSSAIN | 2021BMME091 | ST | 2021 |
| 375 | TANAYA DOLEY | 2021BMME095 | ST | 2021 |
| 376 | MEHBOBA MUSHTAO | 2021BMME097 | ST | 2021 |
| 377 | KAASHIF HANNAAN | 2021BMME098 | ST | 2021 |
| 378 | SAMEER YAQOOB LONE | 2021BMME099 | ST | 2021 |
| 379 | SHIVAM KUMAR | 2022BCSE052 | SC | 2022 |
| 380 | LAKSHIT DEVATHIYA | 2022BCSE032 | SC | 2022 |
| 381 | DHROOV YADAV | 2022BCSE084 2022BCSE081 | SC | 2022 |
| 201 | DIIROUVIADAV | ZUZZDCSEU01 | SC. | |

| 382 | U RAJESHWAR | 2022BITE037 | SC | 2022 | | | |
|-----|--------------------------|-------------|----|------|--|--|--|
| 383 | SAHIL KUMAR | 2022BITE015 | SC | 2022 | | | |
| 384 | SAYAK KUMAR BISWAS | 2022BECE017 | SC | 2022 | | | |
| 385 | REKHA KUMRE | 2022BCSE072 | SC | 2022 | | | |
| 386 | NISHANT SINGH VARUN | 2022BCSE075 | SC | 2022 | | | |
| 387 | SUNAM KUNDAL | 2022BCSE039 | SC | 2022 | | | |
| 388 | TULURI AKHIL | 2022BCSE080 | SC | 2022 | | | |
| 389 | YASH SIMAR | 2022BITE069 | SC | 2022 | | | |
| 390 | VIVEK RATHORE | 2022BITE062 | SC | 2022 | | | |
| 391 | NITESH KUMAR | 2022BECE072 | SC | 2022 | | | |
| 392 | SAHIL | 2022BECE100 | SC | 2022 | | | |
| 393 | IFTIKHAR HUSSAIN | 2022BCSE053 | ST | 2022 | | | |
| 394 | PRAMARSH SARANGAL | 2022BELE030 | SC | 2022 | | | |
| 395 | RAJEEV GANDHI | 2022BECE019 | SC | 2022 | | | |
| 396 | MUTYALA DINO ABHISHEK | 2022BECE102 | SC | 2022 | | | |
| 397 | RAJBAHADUR MEENA | 2022BCSE078 | ST | 2022 | | | |
| 398 | MANIK BHAGAT | 2022BCSE021 | SC | 2022 | | | |
| 399 | SHOAIB AKHTER | 2022BCSE014 | ST | 2022 | | | |
| 400 | KARAN KHARADI | 2022BITE007 | ST | 2022 | | | |
| 401 | ABHISHEK KUMAR | 2022BECE078 | SC | 2022 | | | |
| 402 | RINAV HANSA | 2022BCSE005 | SC | 2022 | | | |
| 403 | MANIK CHADGAL | 2022BCSE057 | SC | 2022 | | | |
| 404 | SREERANGAPURAM CHANDRIKA | 2022BCSE085 | SC | 2022 | | | |
| 405 | SWAPNIL GAUTAM | 2022BITE084 | SC | 2022 | | | |
| 406 | KANCHAN KUMARI | 2022BITE021 | SC | 2022 | | | |
| 407 | JAYANT BAVOURIA | 2022BCSE016 | SC | 2022 | | | |
| 408 | MUKUL BHARTI | 2022BELE011 | SC | 2022 | | | |
| 409 | SHUBHANSHU DAHATE | 2022BELE104 | SC | 2022 | | | |
| 410 | VARLA RAJU | 2022BELE085 | SC | 2022 | | | |
| 411 | ANOOP JANGRAL | 2022BITE043 | SC | 2022 | | | |
| 412 | MAHMOOD UL REHMAN | 2022BCSE010 | ST | 2022 | | | |
| 413 | RASHAD ASHRAF | 2022BCSE013 | ST | 2022 | | | |
| 414 | BELE DINESH DIGAMBARRAO | 2022BECE015 | ST | 2022 | | | |
| 415 | ANKIT KUMAR | 2022BELE087 | SC | 2022 | | | |
| 416 | ARUN KUMAR | 2022BMEC027 | SC | 2022 | | | |
| 417 | KAPIL KHATERKAR | 2022BMEC110 | SC | 2022 | | | |
| 418 | SAMARJEET KUMAR | 2022BELE083 | SC | 2022 | | | |
| 419 | HARSH SHARMA | 2022BCIV063 | SC | 2022 | | | |
| 420 | SOUMYA SONKAR | 2022BECE080 | SC | 2022 | | | |
| 421 | HITESH BHARDWAJ | 2022BITE003 | SC | 2022 | | | |
| 422 | DURGAM VISHVENDRA PRASAD | 2022BMEC071 | SC | 2022 | | | |
| 423 | ASHISH KUMAR | 2022BELE095 | SC | 2022 | | | |
| 424 | BAJRANG LAL | 2022BCIV097 | SC | 2022 | | | |
| 425 | KUTHADI SAI SIDDARTH | 2022BITE046 | ST | 2022 | | | |
| 426 | SALLANGI ROHITH | 2022BITE082 | ST | 2022 | | | |
| 427 | SANJAY KRISHNA CM | 2022BMME027 | SC | 2022 | | | |
| 428 | SHIVAM BHARTI | 2022BCIV130 | SC | 2022 | | | |
| 429 | SHASHANK VARMA | 2022BCIV122 | SC | 2022 | | | |

| 430 | HARSH SINGH | 2022BMEC095 | SC | 2022 |
|-----|-------------------------|-------------|----|------|
| 431 | ARUN KUMAR | 2022BMEC102 | SC | 2022 |
| 432 | DIVYANSH RADHA | 2022BITE079 | SC | 2022 |
| 433 | NITIN KUNDAL | 2022BITE034 | SC | 2022 |
| 434 | AKSHAY KUMAR | 2022BCHE046 | SC | 2022 |
| 435 | UJJAWAL SINGH CHAUDHARY | 2022BCHE012 | SC | 2022 |
| 436 | JAKKI SUNANDH | 2022BMEC103 | SC | 2022 |
| 437 | PAWAN KUMAR | 2022BCIV094 | SC | 2022 |
| 438 | ROBIN SINGH | 2022BCHE031 | SC | 2022 |
| 439 | AYUSH KUMAR | 2022BMEC109 | SC | 2022 |
| 440 | ANJUMAN BANO | 2022BCIV003 | ST | 2022 |
| 441 | YASH PRATAP SINGH | 2022BCIV106 | SC | 2022 |
| 442 | SHIVAM | 2022BCIV156 | SC | 2022 |
| 443 | ANISH KALSI | 2022BECE027 | SC | 2022 |
| 444 | RITOSH KUMAR | 2022BECE001 | SC | 2022 |
| 445 | CHANDRA PRAKASH | 2022BCIV103 | SC | 2022 |
| 446 | ESLAVATH RAJESH | 2022BECE089 | ST | 2022 |
| 447 | PARNEET KAUR | 2022BELE028 | SC | 2022 |
| 448 | DUSHYANT KUMAR DEVDAS | 2022BCIV169 | SC | 2022 |
| 449 | HIMANSHU RAJ | 2022BCHE084 | SC | 2022 |
| 450 | CHARAN SINGH MEENA | 2022BCIV038 | ST | 2022 |
| 451 | UPENDRA PRAJAPATI | 2022BCHE070 | SC | 2022 |
| 452 | BANOTH PRABHAKAR | 2022BECE098 | ST | 2022 |
| 453 | GOURAV DALIA | 2022BELE012 | SC | 2022 |
| 454 | HRITIK | 2022BCHE048 | SC | 2022 |
| 455 | SUSHIL CHOUDHARY | 2022BCHE093 | SC | 2022 |
| 456 | PARAMJEET KUMAR | 2022BMME057 | SC | 2022 |
| 457 | DEEPAK | 2022BCHE060 | SC | 2022 |
| 458 | SHISHANT JEDIYA | 2022BCHE089 | SC | 2022 |
| 459 | NISHA SINGH | 2022BCHE009 | SC | 2022 |
| 460 | SANDEEP KUMAR SAMRAT | 2022BMME080 | SC | 2022 |
| 461 | NIRMAL KUMAR | 2022BMME065 | SC | 2022 |
| 462 | BANOTH KARTHIK | 2022BMEC100 | ST | 2022 |
| 463 | PRIYANJUL SONKAR | 2022BMME073 | SC | 2022 |
| 464 | ALUGUNDU SIVAKUMAR | 2022BMME050 | SC | 2022 |
| 465 | SAKSHAM THAKYAL | 2022BECE031 | SC | 2022 |
| 466 | M KUSHALA | 2022BECE069 | ST | 2022 |
| 467 | MOHD SAFEER | 2022BCIV155 | ST | 2022 |
| 468 | GADARI POORNIMA | 2022BMEC083 | SC | 2022 |
| 469 | SAHIL KUMAR | 2022BELE105 | ST | 2022 |
| 470 | TAZEBA BANOO | 2022BCSE069 | ST | 2022 |
| 471 | ARUN SWROOP | 2022BECE036 | SC | 2022 |
| 472 | KARTIK THAPA | 2022BECE040 | SC | 2022 |
| 473 | SWASTIKA K | 2022BELE068 | SC | 2022 |
| 474 | ANIL MEENA | 2022BELE098 | ST | 2022 |
| 475 | PUNIT KUMAR | 2022BECE011 | SC | 2022 |
| 476 | ASMITA ANAND | 2022BELE067 | SC | 2022 |
| 477 | RUJUL KAUSHAL | 2022BCIV082 | SC | 2022 |

| 170 | NICHANIZ DANIVAD | 2022DMEC097 | СТ | 2022 |
|-----|------------------------|----------------------------|----------|------|
| 478 | NISHANK PANWAR | 2022BMEC087 | ST | 2022 |
| 479 | TALARI NAVYASAHITHI | 2022BMEC107 2022BITE039 | SC ST | 2022 |
| 480 | SHOAIB AKHTER | | | 2022 |
| 481 | NENAVATH SRIJA | 2022BITE060 | ST | 2022 |
| 482 | SAIF UD DIN | 2022BITE066 | ST | 2022 |
| 483 | SAIF UL ISLAM | 2022BCIV031 | ST | 2022 |
| 484 | ANUSHKA ATRI | 2022BCSE059 | SC | 2022 |
| 485 | JANUMURI GOPI KRISHNA | 2022BELE096 | ST | 2022 |
| 486 | MHALAMO O HUMTSOE | 2022BCIV116 | ST | 2022 |
| 487 | ARYAN BANGOTRA | 2022BELE019 | SC | 2022 |
| 488 | TUFAIL AHMAD | 2022BITE026 | ST | 2022 |
| 489 | SARFARAS AHMAD | 2022BCIV050 | ST | 2022 |
| 490 | ANIL KUMAR MEENA | 2022BCIV095 | ST | 2022 |
| 491 | KANKANTI SWATHI | 2022BCIV117 | SC | 2022 |
| 492 | GUGULOTHU VENKANNA | 2022BCHE064 | ST | 2022 |
| 493 | RAJA MOHAMMAD ZUHAIR | 2022BECE038 | ST | 2022 |
| 494 | MANIK SHIVGOTRA | 2022BITE051 | SC | 2022 |
| 495 | GUGULOTH BALAJI | 2022BCIV096 | ST | 2022 |
| 496 | ANIKET KATRU | 2022BMEC023 | SC | 2022 |
| 497 | KAIF HASSAN | 2022BCIV018 | ST | 2022 |
| 498 | ROHIT KUMAR | 2022BCIV060 | SC | 2022 |
| 499 | AMIT RAJ MEENA | 2022BCIV093 | ST | 2022 |
| 500 | GAGAN DEEP | 2022BCIV064 | SC | 2022 |
| 501 | AYUSH KUMAR MAGHAIA | 2022BCHE065 | ST | 2022 |
| 502 | KUNSOTH PREETHIKA | 2022BECE055 | ST | 2022 |
| 503 | DHEERAJ SINGH | 2022BCIV054 | SC | 2022 |
| 504 | VARDHAN RANA | 2022BELE008 | SC | 2022 |
| 505 | NAVEED AHMAD | 2022BECE013 | ST | 2022 |
| 506 | SANVI LANGEH | 2022BCIV037 | SC | 2022 |
| 507 | DANISH ANGURANA | 2022BCIV077 | SC | 2022 |
| 508 | AAQIR ALI GOJER TIMROO | 2022BECE064 | ST | 2022 |
| 509 | AMISHA BHARGAVA | 2022BCIV114 | SC | 2022 |
| 510 | LAMU RISHITHA | 2022BCIV139 | SC | 2022 |
| 511 | GANGAVATH NITHIN | 2022BCHE074 | ST | 2022 |
| 512 | ARVIND BANGOTRA | 2022bmec007 | SC | 2022 |
| 513 | VAISHNAVEE | 2022BCIV145 | ST | 2022 |
| 514 | BODA UPENDER | 2022BMME082 | ST | 2022 |
| 515 | KULDEEP KUMAR | 2022BELE009 | SC | 2022 |
| 516 | SUGANDH GOUR | 2022BCHE091 | SC | 2022 |
| 517 | GUGULOTH UPENDER NAIK | 2022BMME075 | ST | 2022 |
| 518 | ASGAR ALI | 2022BCIV061 | ST | 2022 |
| 519 | VANSH ATTRI | 2022BCIV015 | SC | 2022 |
| 520 | GUGULOTHU SHYNI SREE | 2022BELE061 | ST | 2022 |
| 521 | MOHD SHAHID | 2022BELE002 | ST | 2022 |
| 522 | VAISHNAVI JOHARE | 2022BCHE087 | SC | 2022 |
| 523 | BALAL AHMED | 2022BMEC048 | ST | 2022 |
| 524 | BHUKYA NIKHIL | 2022BMME083 | ST | 2022 |
| 525 | HARSHIT KAITH | 2022BMEC028 | SC | 2022 |

| 526 | CAMILOUA | 2022DITE022 | 50 | 2022 | | |
|-----|-------------------------|-------------|----|------|--|--|
| 526 | SAMIKSHA | 2022BITE023 | SC | 2022 | | |
| 527 | ASIYA FAROOQ | 2022BCHE008 | ST | 2022 | | |
| 528 | SATWINDER KOUSHAL | 2022BCHE018 | SC | 2022 | | |
| 529 | RISHIKA JAWALKAR | 2022BCHE095 | SC | 2022 | | |
| 530 | SHRITAN KANT | 2022BCIV055 | SC | 2022 | | |
| 531 | HARDIK HANS | 2022BCIV075 | SC | 2022 | | |
| 532 | ABHIRAJ KANTESHWAR ROY | 2022BMEC024 | SC | 2022 | | |
| 533 | SAPAVATH KAVITHA | 2022BCHE076 | ST | 2022 | | |
| 534 | MANIK KUNDAL | 2022BMEC020 | SC | 2022 | | |
| 535 | ANUJ DEEP | 2022BELE015 | SC | 2022 | | |
| 536 | SHAZAD AHMED | 2022BMEC029 | ST | 2022 | | |
| 537 | NISSAR AHMED | 2022BMEC022 | ST | 2022 | | |
| 538 | JANHVI SOMESHWAR DUGE | 2022BMEC075 | ST | 2022 | | |
| 539 | SHARIF ALI | 2022BELE017 | ST | 2022 | | |
| 540 | SEEYA DOGRA | 2022BCIV010 | SC | 2022 | | |
| 541 | NEHA BHAGAT | 2022BECE028 | SC | 2022 | | |
| 542 | AYUSH KUNDAL | 2022BMEC019 | SC | 2022 | | |
| 543 | VANSH KUMAR | 2022BCIV028 | SC | 2022 | | |
| 544 | AKASH SADHOTRA | 2022BCIV136 | SC | 2022 | | |
| 545 | MOHD HASSANEIN | 2022BELE045 | ST | 2022 | | |
| 546 | MANEET MAKESH | 2022BMME005 | SC | 2022 | | |
| 547 | NEETI THAKUR | 2022BMME068 | ST | 2022 | | |
| 548 | MUSKAAN CHOUDHARY | 2022BITE009 | ST | 2022 | | |
| 549 | LUQMAN UL REHMAN | 2022BCHE006 | ST | 2022 | | |
| 550 | IMRAN LATEEF BANYA | 2022BMME020 | ST | 2022 | | |
| 551 | SHUBRAT BHAGAT | 2022BELE065 | SC | 2022 | | |
| 552 | AMANDEEP SAMYAL | 2022BCIV100 | SC | 2022 | | |
| 553 | SNEHA | 2022BECE053 | SC | 2022 | | |
| 554 | ATIF CHOUDHARY | 2022BMME015 | ST | 2022 | | |
| 555 | RISHI MANGOTRA | 2022BCHE005 | SC | 2022 | | |
| 556 | AMAN KUMAR KHADOTRA | 2022BMME003 | SC | 2022 | | |
| 557 | AHTISHYAM HUSSAIN BIMLA | 2022BMME087 | ST | 2022 | | |
| 558 | NIKHIL | 2022BMEC050 | SC | 2022 | | |
| 559 | SAMARTH ANGRAL | 2022BMME007 | SC | 2022 | | |
| 560 | SHABNAM FATIMA | 2022BMEC003 | ST | 2022 | | |
| 561 | IRFAN KHAN | 2022BCHE073 | ST | 2022 | | |
| 562 | ARZOO ANGRAL | 2022BMEC026 | SC | 2022 | | |
| 563 | DANISH THAPPA | 2022BMME011 | SC | 2022 | | |
| 564 | PRIYANSHU PRIYDARSHI | 2022BMME016 | SC | 2022 | | |
| 565 | TABASUM HASSAN | 2022BELE033 | ST | 2022 | | |
| 566 | DANIYA BALTI | 2022BMME001 | ST | 2022 | | |
| 567 | SUCHETAN KARLOOPIA | 2022BWWE001 | SC | 2022 | | |
| 507 | SUCHETAN KAKLUUFIA | 2022DCHE019 | 3C | | | |



राष्ट्रीय प्रौद्योगिकी संस्थानश्रीनगर NATIONAL INSTITUTE OF TECHNOLOGY SRINAGAR

(An autonomous Institute of National Importance under the aegis of Ministry of Education, Govt. of India)

हजरतबल, श्रीनगर,जम्मू-कश्मीर, 19000**6,**भारत Hazratbal, Srinagar Jammu and Kashmir, 190006, INDIA

Technical Section - III (NITs Desk), Department of Higher Education, Ministry of Education (Shiksha Mantralaya), Govt. of India, Shastri Bhawan, New Delhi - 110115,

Subject: Rajya Sabha Unstarred Question No. 2900 dated 28.12.2022 regarding Representation

of marginalized communities in HEIs

Sir/Madam

This has reference to parliament Question No. 2900 regarding above cited subject. In this regard, the required information pertaining to National Institute of Technology Srinagar is as under:

| S.No | Rajya Sabha Unstarred Question No. 2900 | Reply |
|------|--|-----------------|
| a | the details of the number of sanctioned and vacant teaching and non-teaching posts in various Higher Education Institutions (HEIs) including Central Universities, IITs, IIMs, NITs, etc, Institute-wise; | Format Attached |
| b | the details of the number of sanctioned and vacant teaching and non-teaching posts for SCs, STs and OBCs in various HEIs including Central Universities, IITs, IIMs, NITs, etc, category-wise and Institute-wise; | Format Attached |
| С | the details of the number of SCs, STs, and OBCs in various top positions including Vice-Chancellor, Registrar, Professor etc. in such HEIs, categorywise? | Format Attached |

With regards,

Sd/-Prof. Kaiser Bukhari Registrar

| Sl. | Institutions | Posts | | No of 6 | Canatian | ed Non-T | Caaabina | Docto | | | Noo | f Vacar | t Non-T | aahina | Docto | |
|-----|--|---------|------|---------|----------|--------------|----------|-------|-------|-----|-----|---------|---------|--------|--------|-------|
| No. | Institutions | Posts | GEN | SC SC | Sanction | OBC | EWS | PWD | TOTAL | GEN | SC | ST | OBC | EWS | | TOTAL |
| 1 | Central | Group A | GEIV | 50 | 51 | ОВС | LVIS | 1 112 | 0 | GEN | 50 | | ОВС | LVIS | 1 11 1 | 0 |
| | Universities (CUs) | Group B | | | | | | | 0 | | | | | | | 0 |
| | (COS) | Group C | | | | | | | | | | | | | | - |
| | | _ | | | | | | | 0 | | | | | | | 0 |
| 2 | Indian Institute of Technology | _ | | | | | | | 0 | | | | | | | 0 |
| | (====) | Group B | | | | | | | 0 | | | | | | | 0 |
| | | Group C | | | | | | | 0 | | | | | | | 0 |
| 3 | | Group A | | | | | | | 0 | | | | | | | 0 |
| | of Information Technology | Group B | | | | | | | 0 | | | | | | | 0 |
| | (IIITs) | Group C | | | | | | | 0 | | | | | | | 0 |
| 4 | National Institute | Group A | 11 | 3 | 0 | 5 | 1 | 0 | 20 | 2 | 0 | 0 | 0 | 0 | 0 | 2 |
| | of Technology | Group B | 40 | 12 | 6 | 22 | 4 | 0 | 84 | 8 | 1 | 0 | 2 | 0 | 0 | 11 |
| | (NITs) | Group C | 54 | 17 | 8 | 30 | 5 | 0 | 114 | 4 | 0 | 0 | 1 | 0 | 0 | 5 |
| 5 | Indian Institute of | | | | | | | | 0 | | | | | | | 0 |
| | Management | Group B | | | | | | | 0 | | | | | | | 0 |
| | / | Group C | | | | | | | 0 | | | | | | | 0 |
| 6 | Indian Institutes | Group A | | | | | | | 0 | | | | | | | 0 |
| | of Science | Group B | | | | | | | 0 | | | | | | | 0 |
| | Education and | Group C | | | | | | | , | | | | | | | |
| | Research (IISERs) | | | | | | | | 0 | | | | | | | 0 |
| 7 | IISc | Group A | | | | | | | 0 | | | | | | | 0 |
| | | Group B | | | | | | | 0 | | | | | | | 0 |
| | | Group C | | | | | | | 0 | | | | | | | 0 |
| 8 | School of | Group A | | | | | | | 0 | | | | | | | 0 |
| | Planning and | Group B | | | | | | | 0 | | | | | | | 0 |
| | Architecture (SPAs) | Group C | | | | | | | 0 | | | | | | | 0 |
| 9 | National Institute | Group A | | | | | | | 0 | | | | | | | 0 |
| | of Technical | Group B | | | | | | | 0 | | | | | | | 0 |
| | Teachers Training & Research (NITTTRS) | Group C | | | | | | | 0 | | | | | | | 0 |
| 10 | Other 6 CFTIs | Group A | | | | | | | 0 | | | | | | | 0 |
| | | Group B | | | | | | | 0 | | | | | | | 0 |
| | | Group C | | | | | | | 0 | | | | | | | 0 |

| ~- | 1 | - | | | 0.0 | | | | | | | | | | | | | |
|-----|--|---------------------|-----|----|-----|----------|-----|-----|-------|-----|-----------------------------|----|-----|-----|-----|-------|--|--|
| Sl. | Institutions | Posts | | | | oned Tea | | | | | No of Vacant Teaching Posts | | | | | | | |
| No. | | | GEN | SC | ST | OBC | EWS | PWD | TOTAL | GEN | SC | ST | OBC | EWS | PWD | TOTAL | | |
| 1 | Central Universities | Professor | | | | | | | 0 | | | | | | | 0 | | |
| | (CUs) | Associate Professor | | | | | | | 0 | | | | | | | 0 | | |
| | | Assitant Professor | | | | | | | 0 | | | | | | | 0 | | |
| 2 | Indian Institute of Technology | | | | | | | | 0 | | | | | | | 0 | | |
| | (IITs) | Associate Professor | | | | | | | 0 | | | | | | | 0 | | |
| | | Assitant Professor | | | | | | | 0 | | | | | | | 0 | | |
| 3 | | Professor | | | | | | | 0 | | | | | | | 0 | | |
| | of Information Technology | Associate Professor | | | | | | | 0 | | | | | | | 0 | | |
| | (IIITs) | Assitant Professor | | | | | | | 0 | | | | | | | 0 | | |
| 4 | National Institute | Professor | 20 | 5 | 2 | 10 | 2 | 0 | 39 | 3 | 0 | 0 | 1 | 0 | 0 | 4 | | |
| | of Technology | Associate Professor | 13 | 4 | 2 | 7 | 1 | 0 | 27 | 2 | 2 | 1 | 3 | 0 | 0 | 8 | | |
| | (NITs) | Assitant Professor | 49 | 15 | 7 | 27 | 5 | 0 | 103 | 6 | 2 | 4 | 5 | 0 | 0 | 17 | | |
| 5 | Indian Institute of | Professor | | | | | | | 0 | | | | | | | 0 | | |
| | Management | Associate Professor | | | | | | | 0 | | | | | | | 0 | | |
| | (IIMs) | Assitant Professor | | | | | | | 0 | | | | | | | 0 | | |
| 6 | Indian Institutes | Professor | | | | | | | 0 | | | | | | | 0 | | |
| | of Science | Associate Professor | | | | | | | 0 | | | | | | | 0 | | |
| | Education and Research (IISERs) | Assitant Professor | | | | | | | 0 | | | | | | | 0 | | |
| 7 | IISc | Professor | | | | | | | 0 | | | | | | | 0 | | |
| | | Associate Professor | | | | | | | 0 | | | | | | | 0 | | |
| | | Assitant Professor | | | | | | | 0 | | | | | | | 0 | | |
| 8 | School of | Professor | | | | | | | 0 | | | | | | | 0 | | |
| | Planning and | Associate Professor | | | | | | | 0 | | | | | | | 0 | | |
| | Architecture (SPAs) | Assitant Professor | | | | | | | 0 | | | | | | | 0 | | |
| 9 | National Institute | Professor | | | | + | | | 0 | | | | | | | 0 | | |
| , | of Technical | Associate Professor | | | | | | | 0 | | | | | | | 0 | | |
| | Teachers Training & Research (NITTTRS) | Assitant Professor | | | | | | | 0 | | | | | | | 0 | | |
| 10 | Other 6 CFTIs | Professor | | | | | | | 0 | | | | | | | 0 | | |
| | | Associate Professor | | | | | | | 0 | | | | | | | 0 | | |
| | | Assitant Professor | | | | | | | 0 | | | | | | | 0 | | |

| Sl No. | Name of the Institute | in various top p | of the number of So positions including essor etc in such H | Vice-Chancellor, |
|--------|-------------------------------------|------------------|---|------------------|
| | | SC | ST | OBC |
| 1 | NIT-AGARTALA | | | |
| 2 | NIT-ALLAHABAD | | | |
| 3 | NIT-BHOPAL | | | |
| 4 | NIT-CALICUT | | | |
| 5 | NIT-DURGAPUR | | | |
| 6 | NIT-HAMIRPUR | | | |
| 7 | NIT-JAIPUR | | | |
| 8 | DR. B.R. AMBEDKAR NIT- JALANDHAR | | | |
| 9 | NIT-JAMSHEDPUR | | | |
| 10 | NIT-KURUKSHETRA | | | |
| 11 | VNIT-NAGPUR | | | |
| 12 | NIT-PATNA | | | |
| 13 | NIT-RAIPUR | | | |
| 14 | NIT-ROURKELA | | | |
| 15 | NIT-SILCHAR | | | |
| 16 | NIT-SRINAGAR | 0 | 0 | 0 |
| 17 | SVNIT-SURAT | | | |
| 18 | NITK-SURATHKAL | | | |
| 19 | NIT-TIRUCHIRAPPALLI | | | |
| 20 | NIT-WARANGAL | | | |
| 21 | NIT-ARUNACHAL PRADESH | | | |
| 22 | NIT-DELHI | | | |
| 23 | NIT-GOA | | | |
| 24 | NIT-MANIPUR | | | |
| 25 | NIT-MEGHALAYA | | | |
| 26 | NIT-MIZORAM | | | |
| 27 | NIT-NAGALAND | | | |
| 28 | NIT-PUDUCHERRY | | | |
| 29 | NIT-SIKKIM | | | |
| 30 | NIT-UTTRAKHAND | | | |
| 31 | NIT-ANDHRA PRADESH | | | |
| 32 | IIEST SHIBPUR | | | |
| | Total | | | |

Maria a color

राष्ट्रीय प्रौद्योगिकी संस्थानश्रीनगर NATIONAL INSTITUTE OF TECHNOLOGY SRINAGAR

(An autonomous Institute of National Importance under the aegis of Ministry of Education, Govt. of India)

हजरतबल, श्रीनगर,जम्मू-कश्मीर, 19000**6,**भारत Hazratbal, Srinagar Jammu and Kashmir, 190006, INDIA

Technical Section - III (NITs Desk), Department of Higher Education, Ministry of Education (Shiksha Mantralaya), Govt. of India, Shastri Bhawan, New Delhi - 110115,

Subject: Rajya Sabha Unstarred Question No. 1618 to be answered on 21.12.2022 regarding Faculty Recruitment in CFTIs.

Sir/Madam

This has reference to parliament Question No. 1618 regarding above cited subject. In this regard, the required information pertaining to National Institute of Technology Srinagar is as under:

| S.No | Rajya Sabha Unstarred Question No. 1618 | Reply |
|------|--|---|
| a | details of the advertisements for teaching faculty recruitment released by each Centrally Funded Technical Institutions (CFTIs) since September 5, 2021; | Format Attached |
| b | Number of posts advertised in each of these advertisements by CFTIs, along with their social category-wise and cadre-wise distribution; thereof. | Format Attached |
| С | number of eligible applications received for each department of the CFTIs, candidates who attended interviews and candidates selected for each of these advertisements, along with their social category-wise and cadre-wise distribution; and | Format Attached |
| d | details of CFTIs who have not prepared separate reservation rosters for each cadre in accordance with Central Educational Institutions (CEI) (Reservation in Teachers' Cadre) Act-2019, along with reasons therefor? | NIT Srinagar has prepared separate reservation rosters for each cadre in accordance with Central Educational Institutions (CEI) (Reservation in Teachers' Cadre) Act-2019 |

With regards,

| Details of Advt. released by each CFTI for faculty recruitment from 05.09.2021 to 30.11.2022 | | | Post | s Adve | ertised | | | | - | Eligil | ole app | licatior | ns | | A | Appli | cants | called | for inte | erview | | | | Selec | ted car | ıdidate | s | |
|--|------------------------|----|------|--------|---------|---------|-------|------------------------|----|--------|---------|----------|---------|-------|------------------------|-------|-------|--------|----------|---------|-------|------------------------|----|-------|---------|---------|---------|-------|
| | Cadre | | | | Categor | | | Cadre | | | (| Categor | ry | | Cadre | | | (| Categor | y | | Cadre | | | | Categor | | |
| | | SC | ST | OBC | EWS | UR etc. | Total | | SC | ST | OBC | EWS | UR etc. | Ttoal | | SC | ST | OBC | EWS | UR etc. | Total | | SC | ST | OBC | EWS | UR etc. | Total |
| | Assistant Professor | | | | | | | Assistant Professor | | | | | | | Assistant Professor | | | | | | | Assistant Professor | | | | | | |
| | Associat Professor | | | | | | | Associat Professor | | | | | | | Associat Professor | | | | | | | Associat Professor | | | | | | |
| | Professor | | | | | | | Professor | | | | | | | Professor | | | | | | | Professor | | | | | | |
| | etc | | | | | | | etc | | | | | | | etc | | | | | | | etc | | | | | | |
| | Total | | | | | | | Total | | | | | | | Total | | | | | | | Total | | | | | | |

| | |] | Posts | s Adv | ertise | 1 | | | Eli | gible | e appl | icatio | ns | | App | plica | nts c | alled | for in | terview | | | Se | elect | ed car | ndidat | es | |
|--|------------------------|----|-------|-------|--------|---------|-------|------------------------|-----|-------|--------|--------|---------|-------|------------------------|-------|-------|-------|--------|---------|-------|------------------------|----|-------|--------|--------|---------|-------|
| Details of Advt. released by each CFTI for faculty recruitment from 05.09.2021 to 30.11.2022 | Cadre | | | C | atego | ry | | Cadre | | | Ca | ategor | у | | Cadre | | | Ca | ategoi | ту | | Cadre | | | C | atego | ry | |
| | | SC | ST | OBC | EWS | UR etc. | Total | | SC | ST | OBC | EWS | UR etc. | Ttoal | | SC | ST | OBC | EWS | UR etc. | Total | | SC | ST | OBC | EWS | UR etc. | Total |
| | Assistant Professor | 5 | 5 | 9 | 2 | 10 | 31 | Assistant Professor | 76 | 6 | 152 | 3 | 14 | 431 | Assistant Professor | 30 | 4 | 55 | 3 | 42 | | Assistant Professor | 4 | 1 | 6 | 8 | 19 | 20 |
| | Associat Professor | 2 | 1 | 3 | | 1 | · / | Associat Professor | | | | | 1 | 1 | Associat Professor | | | | | 1 | | Associat Professor | | | | | 1 | 1 |
| | Professor | | | 1 | | 2 | 3 | Professor | | | | | 8 | | Professor | | | | | | | Professor | | | | | | |
| NIT/Faculty-Recruitment/2022/1(F). | etc Total | 7 | 6 | 13 | 2 | 13 | | etc Total | 76 | 6 | 152 | 3 | 23 | 432 | etc Total | 30 | 4 | 55 | 3 | 43 | | etc Total | 4 | 1 | 6 | 8 | 20 | 21 |

Subject: Lok Sabha Unstarred Question No. 1220 for 25.07.2022 regarding impact of COVID on Education

Sir/Madam

This has reference to parliament Question No. 1220 regarding above cited subject. In this regard, the required information pertaining to National Institute of Technology Srinagar is as under:

| S.No | Lok Sabha Unstarred Question No. 1220 | Reply |
|------|--|--|
| a | Whether the Government has assessed the adverse effect of Corona Pandemic on Schools and Higher Education: | During the COVID-19 crisis our Institute switched academic calendar from offline mode to online mode to ensure our UG /PG / Ph. D students timely conduct of classes. |
| b | If so, the details of outcome of the said assessment: | Through online mode we conducted all the classes of UG/PG and Ph. D as per the academic calendar and conduct midterm and end term examinations and have declared results on time. |
| C | The steps taken for the welfare of students after the adverse effect on education due to Corona Pandemic. | In view of above steps during this pandemic-2019 crisis following batches have completed their B. Tech Degrees within the stipulated time without wasting any academic session: 1. B. Tech. Batch 2015-2019 2. B. Tech. Batch 2016-2020 3. B. Tech. Batch 2017-2021 4. B. Tech. Batch 2018-2022 5. PG Batch 2018-2020 6. PG Batch 2019-2021 7. PG Batch 2020-2022 |

With regards,

Lok Sabha Starred Question No. 120 for 25.07.2022 (details from Sept 2021 to till date)

| | | Name of the | Post (*in case there are more categories | Nun | nbe | r of Po | st adve | ertised | Αŗ | plio | ation | s Recei | ved | Арр | oint | ment | letter c | offered | | Joi | ned/A | ccepte | d |
|---|--------|--------------|---|-----|-----|---------|-------------|---------|-----|------|-------|-------------|-----|-----|------|------|-------------|---------|----|-----|-------|-------------|-----|
| 5 | 6. No. | Institute | of post may add a row and indicate accordingly) | SC | ST | ОВС | EWS- GEN | PwD | SC | ST | OBC | EWS- GEN | PwD | SC | ST | OBC | EWS- GEN | PwD | SC | ST | OBC | EWS- GEN | PwD |
| Ī | | | Professor | 0 | 0 | 1 | 0 | 0 | 0 | 0 | 1 | 0 | 0 | 0 | 0 | 0 | 0 | 0 | 0 | 0 | 0 | 0 | 0 |
| | 1 | NIT Srinagar | Associate Professor | 2 | 1 | 3 | 0 | 1 | 5 | 0 | 5 | 0 | 0 | 0 | 0 | 0 | 0 | 0 | 0 | 0 | 0 | 0 | 0 |
| | | | Assistant Professor | 5 | 5 | 9 | 2 | 1 | 320 | 4 | 221 | 1 | 14 | 0 | 0 | 0 | 0 | 0 | 0 | 0 | 0 | 0 | 0 |

Note:

Interviews for Faculty Recruitment are underway. The recommendations of Slection Committees shall be placed before the BOG by the end of this month. New faculty is expected to join the Institute in the month of August, 2022

| Lok Sabha Starred | Ouestion No. | . 120 for 25.07.2022 (| details from Sept 2 | 021 to till date) |
|-------------------|---------------------|------------------------|---------------------|-------------------|
|-------------------|---------------------|------------------------|---------------------|-------------------|

| | | | | ost adve | | | | | | | | | | | | ccepte | |
|--------|-----------------------|--|----|-------------|-----|----|----|-------------|-----|----|----|-------------|-----|----|----|-------------|-----|
| S. No. | Name of the Institute | Post (*in case there are more categories | ST | EWS- GEN | PwD | SC | ST | EWS- GEN | PwD | SC | ST | EWS- GEN | PwD | SC | ST | EWS- GEN | PwD |
| | | Professor | | | | | | | | | | | | | | | |
| | | Associate Professor | | | | | | | | | | | | | | | |
| 1 | | Assistant Professor | | | | | | | | | | | | | | | |

Subject: Rajya Sabha Starred Question No. 37 for 20.07.2022 regarding vacancy of teaching posts in Central Educational Institutions.

Sir/Madam

This has reference to parliament Question No. 37 regarding above cited subject. In this regard, the required information pertaining to National Institute of Technology Srinagar is as under:

| S.No | Rajya Sabha Starred Question No. 37 | Reply | | | |
|------|---|--|--|--|-----------------------------|
| a | Whether the Ministry has taken cognizance of the tendency in Central Educational Institutions of many reserved teaching positions lying vacant after conducting recruitment process and declaring none founds eleigible | NA | A (pertains | to Ministry | y) |
| b | The details of number of reserved | Post | SC | ST | OBC |
| | category posts lying vacant in central | Professor | 0 | 0 | 01 |
| | universities, rank wise & institution wise. | Associate Professor | 02 | 01 | 03 |
| | | Assistant Professor | 05 | 05 | 09 |
| С | For how many such posts recruitment process was conducted and declared none found suitable rank wise and institution wise | under S ₁ present t posts are | pecial Recr he intervie under proc | we been adveruitment Draws for filling tess. The protection of the | rive. At ng these rocess is |
| d | Whether the Ministry has taken steps to tackle this problem, if so, details thereof? | NA | A (pertains | to Ministry | y) |

With regards,

Subject: Lok Sabha Starred Question No. 405 due for 18.07.2022 reg data of students of reserved / Minority categories.

Sir/Madam

This has reference to parliament Question No. 405 regarding above cited subject. In this regard, the required information pertaining to National Institute of Technology Srinagar is as under:

| S.No | Lok Sabha unstarred Question No. 4033 | Reply |
|------|--|-------------------------|
| a | Whether the Government has any record about the number of Scheduled Casts/Scheduled Tribes/Other Backwards Classes and Minority students pursuing Post Graduation/Engineering/Medical/ PhD in various disciplines every year in various universities in the country; | Yes |
| ь | If so, the details thereof indicating the number of students pursuing education in the above mentioned streams in Government and Private Universities, separately; | Enclosed as Annexure-I |
| С | The number of such students who got job opportunities through Campus Placement after completing their respective stream during last three years, Government and Private Universities-wise? | Enclosed as Annexure-II |

With regards,

ANNEXURE-I

| ВАТСН | 2016-20 | | |
|---------------|---------|----|-----|
| | SC | ST | OBC |
| Chemical Engg | 7 | 1 | 7 |
| Civil Engg | 15 | 8 | 26 |
| CSE | 6 | 5 | 12 |
| ECE | 7 | 4 | 16 |
| ELE | 9 | 4 | 17 |
| IT | 5 | 2 | 12 |
| MECH | 8 | 2 | 23 |
| MME | 4 | 2 | 6 |
| TOTAL | 61 | 28 | 119 |

Details of enrolled SC, ST and OBC Students for Last 3 Years (2020, 2021, 2022)

| BATCH | 2017-21 | | |
|---------------|---------|----|-----|
| | SC | ST | OBC |
| Chemical Engg | 10 | 2 | 4 |
| Civil Engg | 15 | 9 | 33 |
| CSE | 9 | 4 | 22 |
| ECE | 10 | 4 | 19 |
| ELE | 12 | 5 | 20 |
| IT | 8 | 2 | 17 |
| MECH | 12 | 6 | 21 |
| MME | 1 | 3 | 0 |
| TOTAL | 77 | 35 | 136 |

| BATCH | 2018-22 | | |
|---------------|---------|----|-----|
| | SC | ST | OBC |
| Chemical Engg | 15 | 4 | 15 |
| Civil Engg | 19 | 11 | 47 |
| CSE | 9 | 4 | 20 |
| ECE | 11 | 6 | 19 |
| ELE | 12 | 6 | 22 |
| IT | 10 | 3 | 14 |
| MECH | 14 | 7 | 21 |
| MME | 11 | 2 | 11 |
| TOTAL | 101 | 43 | 169 |

Annexure- II

Details of SC, ST and OBC Placed Students for Last 3 Years (2020, 2021, 2022)

| Year 2018-2022 | | | | |
|----------------|---------|----|-----|-------|
| Program | B. Tech | | | |
| Brach | ST | SC | OBC | Total |
| Civil | 2 | 6 | 23 | 31 |
| Electrical | 3 | 7 | 18 | 28 |
| CSE | 1 | 8 | 17 | 26 |
| MME | 1 | 6 | 19 | 26 |
| Mechanical | 2 | 11 | 18 | 31 |
| Chemical | 2 | 6 | 13 | 21 |
| E&C | 3 | 8 | 20 | 31 |
| IT | 1 | 6 | 11 | 18 |
| Grand Total | 15 | 58 | 139 | 212 |
| Year 2017-2021 | | | | |
| Program | B. Tech | | | |
| Brach | ST | SC | OBC | Total |
| Civil | 0 | 0 | 5 | 5 |
| Electrical | 0 | 7 | 5 | 12 |
| CSE | 0 | 5 | 17 | 22 |
| MME | 0 | 1 | 0 | 1 |
| Mechanical | 0 | 3 | 8 | 11 |
| Chemical | 0 | 2 | 4 | 6 |
| E&C | 0 | 1 | 13 | 14 |
| IT | 2 | 5 | 11 | 18 |
| Grand Total | 2 | 24 | 63 | 89 |
| Year 2016-2020 | | | | |
| Program | B. Tech | | | |
| Brach | ST | SC | OBC | Total |
| Civil | 0 | 0 | 3 | 3 |
| Electrical | 1 | 1 | 3 | 5 |
| CSE | 1 | 2 | 6 | 9 |
| MME | 0 | 0 | 2 | 2 |
| Mechanical | 0 | 0 | 5 | 5 |
| Chemical | 0 | 1 | 2 | 3 |
| E&C | 1 | 2 | 8 | 11 |
| IT | 0 | 2 | 6 | 8 |
| Grand Total | 3 | 8 | 35 | 46 |

Subject: Lok Sabha Unstarred Question No. 4033 of 28.03.2022 reg Medium of instruction in Higher / Technical Institutions.

Sir/Madam

This has reference to parliament Question No. 4033 regarding above cited subject. In this regard, the required information pertaining to National Institute of Technology Srinagar is as under:

| S.No | Lok Sabha unstarred Question No. 4033 | Reply |
|------|---|----------------|
| a | Whether the medium of instruction of medical, engineering and other courses for graduation/post graduation is English medium only and if so, the details thereof; | Yes |
| b | Whether the material of these courses of higher education is available in Hindi medium and if so, the details thereof; | No |
| С | Whether a large number of students of Hindi medium and students from rural areas are deprived of these technical and other courses of higher education due to English medium of instruction as they face difficulties in reading, understanding and writing their subjects in English and if so, the details thereof; | Not Applicable |
| D | The details of courses of higher education where medium of instruction is both in Hindi and English along with the details of such courses where the Government is considering to introduce medium of instruction as Hindi along with English; and | Nil |
| e | The steps taken or proposed to be taken by the Government to make necessary arrangements for study of various courses of technical and higher education through Hindi medium? | Not Applicable |

With regards,

Rajya Sabha Starred/Unstarred Diary No. S875 Answer For 09.02.2022

| S.No. | Name of the Institutes | Academic Year | Vacant Seats | | | | | | | | | |
|-------|---------------------------|------------------|--------------|-----|------|-------|-------|--|--|--|--|--|
| | Histitutes | Tear | UG | PG | Ph.D | Other | Total | | | | | |
| 1 | | 2019-20 | 86 | 128 | 3 | - | 217 | | | | | |
| | NIT Srinagar | 2020-21 | 63 | 175 | - | - | 238 | | | | | |
| | | 2021-22 | 32 | 192 | 48 | - | 272 | | | | | |

Rajya Sabha Question Diary No. S4062 For 23.03.2022 Regarding Vacant Reserved Seats in IITs And NITs

| | | | | | | | | | | | | | | | | | | | | _ | _ | | | | | | | | | | | | | | | | | | S | eats o | de-res | | d to L | JR |
|----|-----|---------|------|---|--------------|-------|-------|----|----|---|---|--------|------|------|--|---|--------|------|----|----|---|-------------------------|-------|------|----|----|-----|------|-------|--------|-------|-------|------------------------------|------|--------|-------|---|----|----|--------|--------|------|--------|----|
| | | | | | | | | | U | G | | | | | | | | | | P | G | | | | | | | | | | | PhD | | | | | | | | | cate | gory | | |
| | Nam | | Aca | | Se | ats o | offer | ed | | | S | eats v | vaca | nt | | S | eats o | ffer | ed | | | Se | ats v | acar | ıt | | | Sea | ts of | fered | | | | Sea | its va | acan | t | | U | G | Р | G | Р | hD |
| S. | | Stat | de | | | | | | | | | | | | | | | | | | | | | | | | | | | | | | | | | | | | Fr | Fr | Fr | Fr | Fr | Fr |
| N | | e | mic | | E | O | | | т | | Е | О | | _ T | | E | О | | | т | | E | O | | | Т | | E | O | | Т | - | , E | | O | | | т | 0 | 0 | 0 | 0 | 0 | 0 |
| 0. | NII | | Yea | U | \mathbf{w} | В | S | S | ot | U | W | В | S | Sof | U | W | В | S | S | ot | U | $\overline{\mathbf{w}}$ | В | S | S | ot | U , | | В | SS | | t | 1 14 | | В | | S | ot | m | m | m | m | m | m |
| | 8 | | 1 | R | S | C | C | T | al | R | S | C | C | T al | R | S | C | C | T | al | R | S | C | C | Т | al | R | | C | С | a | 1 F | $\mathbf{s} \mid \mathbf{s}$ | | C | C | | -1 | E | O | E | O | E | O |
| | | | | | | | | | | | | | | | | | | | | | | | | | | | | | | | | | | | | | | | W | В | W | В | W | R |
| | | | 1 | | | | | | | | | - | | | | | | | | | | | | | | | | | | | | | | | | | | | S | C | 5 | C | 5 | C |
| | | JAM | | 3 | | 2 | 1 | | | | | | | | 1 | | | | | | | | | | | _ | | | | | | | | | | | | | | | | | | |
| | NIT | MU | 202 | 6 | 8 | 4 | 3 | 6 | 89 | | 2 | 5 | | 2 | $\frac{1}{4}$ | 3 | 9 | 5 | 2 | 34 | | 6 | 3 | 3 | | 1 | | | | | | | | | | | | | | | | | | |
| 1 | SRI | AN D | 0-21 | 7 | 9 | 1 | 5 | 7 | 9 | 0 | 3 | 7 | 4 | 5 9 | | 0 | 2 | 3 | 5 | 1 | 0 | 8 | 1 | 4 | 7 | 0 | | Not. | Adv | ertise | d the | e adn | nissio | on n | notifi | catio | n | | 48 | 41 | 3 | 2 | _ | _ |
| 1 | NA | KAS | | 3 | | 2 | 1 | | | | | | | | 1 | | | | | | | | | | | | | | | iseme | | | | | | | | | | | | | | |
| | GAR | HM | 202 | 6 | 8 | 4 | 3 | 6 | 89 | | 1 | 7 | | ç | $\begin{bmatrix} 1 \\ 4 \end{bmatrix}$ | 3 | 8 | 5 | 2 | 34 | | 2 | 5 | 3 | 1 | 2 | | | | nsorec | | | | | | | | | | | | | | |
| | | IR | 1-22 | 7 | 9 | 2 | 5 | 6 | 9 | 0 | 7 | 7 | 2 | 2 8 | 6 | 1 | 8 | 1 | 5 | 1 | 0 | 0 | 4 | 5 | 3 | 2 | | | | f stud | | | | | | 110 | | | 42 | 66 | 3 | 2 | _ | - |

Starred Question no. 264 for answer on 22-12-21 regarding "Patents by IITs" asked by Shri K.J. Alphons

| | | Brief on (si | gnificant) patents, which have | Reasons for less number | | | | |
|----|-----------|--------------|--------------------------------|------------------------------|--|--|--|--|
| | Name of | b | een commercialized | regarding conversion into | | | | |
| Sl | the | Covid | | products and processes viz. | | | | |
| No | Institute | related | General (Maximum two) | a viz. the number of patents | | | | |
| | (Maximum | | General (Maximum two) | registered | | | | |
| | | two) | | | | | | |
| 1 | NIT | | | | | | | |
| 1 | Srinagar | NIL | NIL | NA | | | | |

Lok Sabha Starred Question No 315 for 20.12.2021 regarding Suicide cases in Higher Educational Institutions

Technical Section - III (NITs Desk), Department of Higher Education, Ministry of Education (Shiksha Mantralaya), Govt. of India, Shastri Bhawan, New Delhi - 110115,

Subject: Lok Sabha Unstarred Question No. 315 of 20.12.2021 reg Suicide cases in Higher Educational Institutions.

Sir/Madam

This has reference to parliament Question No. 315 regarding above cited subject. In this regard, the required information pertaining to National Institute of Technology, Srinagar is as under:

| S.No | Lok Sabha unstarred Question No. 315 | Reply |
|------|---|-------------------------------------|
| a | The number of incidents of suicides by the | Nil |
| | students of Indian Institute of Technology | |
| | (IITs), Indian Institute of Management | |
| | (IIMs), Indian Institute of Science (IISCs), | |
| | Central Universities and other higher | |
| | educational Institutions during 2014 to 2021 | |
| | and out of those who committed suicide the | |
| | number of students belonging to Scheduled | |
| | Castes, Scheduled Tribes, Other Backward | |
| | Classes and Minorities; | |
| b | Whether the Government has conducted any | NA |
| | study in this regard keeping in mind the | |
| | increasing number of such suicides and if so, | |
| | the details thereof, and | |
| c | The measures taken by the Government to | NIT Srinagar has a Counseling Cell |
| | check such suicidal tendencies among | in place which is looked after by |
| | students? | Dean Students Welfare, with Medical |
| | | Counselor & Student representatives |
| | | as its members. Various measures |
| | | undertaken by the Counseling Cell |
| | | are detailed in Annexure-I |

With regards,

Various activities of counselling Cell: -

1) Teams of volunteers: -

The students are more comfortable discussing the problem in the same age group. So teams of volunteers from the students have been formed. These volunteers are trained every 15 days to deal with the issues of students.

2) Workshop on "How to manage stress".

On 20th May 2019, a workshop on "How to manage stress" organized by Counseling Cell NIT Srinagar. The workshop was conducted by the Institute Counselor Mr. Fairoz and Mr. Hussain, mental health therapist. The session was coordinated by Dr. Neeraj Gupta, Assistant Professor, Department of Electrical Engineering. The counselors started with defining stress, its causes, effect on life. Various activities were conducted like relaxation exercises, free association, mindfulness and deep breathing to relieve stress. Additionally, Mr. Shankar, head of ADANI automation, shared his life experiences and motivated students towards study.

3) Teams of student volunteers for the new batch of students (2019):

To help the new batch of students to cope with stress, teams of student volunteers have been set up to deal with **Academic related issues** (Low self-confidence, Decisions regarding career, Time management), **Emotional stress** (Problems related to peers, Relationships, Family Issues, Adjusting to the new environment, Homesickness, Sleep disorders, Loneliness, Anxiety).

4) Banners displayed on campus by Counseling cell:

Banners with phone numbers of counselors and student volunteers are displayed at various locations on the campus so that any stress-related issues can be reported and resolved.

5) Frequent Visits to Hostel for awareness programs.

Another initiative was taken according to the instructions given by the Honorable Director to visit Hostels of the institute with the sole aim to aware students about fundamental Mental health issues and the impact of such issues on quality of life; and also to promote open discussions on Mental health problems and positive mental wellbeing. Accordingly, visits are often paid to the hostels and students are made aware of the mental health and stress management techniques. The counseling cell and Medical Unit is working hard to provide primary health care, awareness programs and psychosocial support to Students of the institution.

6) Motivational Talk "Engineering Happiness: Secrets of Mental Fitness for Successful Life"

A webinar was organized by the Department of Physics in association with Counseling Cell, NIT Srinagar on "Engineering Happiness: Secrets of Mental Fitness for Successful Life" by Dr. Arun Bhardwaj, Founder & Chief Mentor | Happiness Technology on 22 September 2020.

7) Motivational Talk series:-EMIT Talks-I

On 21st November 2020, The Counseling Cell of the Institute has initiated a Talk Series titled "EMIT", an acronym for "Entrepreneurs, Motivators, Innovators, Technocrats", who will be the invitee for these talks. The first invitee of the talk was Prof. (Dr.) Navneet Arora from Mechanical Engineering Department of IIT Roorkee.

8) Measures taken for emotional wellbeing of students during pandemic:

Tele counseling has been done for various students during pandemic.

Subject: Status of filling of faculty vacancies-reg

Sir/Madam

This has reference to email received today regarding above cited subject. In this regard, the required information pertaining to National Institute of Technology Srinagar is as under:

| S.No | Information Sought | Reply |
|-------|---|-------------------|
| (i) | the number of faculty posts vacant as on date. | 41 (Forty One) |
| (ii) | the number of posts that have been advertised for | Nil |
| | reserved categories. | |
| (iii) | the date and details of advertisement. | NA |
| (iv) | the number of posts advertised for Assistant Professor, | Nil |
| | Associate Professor & Professor. | |
| (v) | the tentative date to fill up these vacancies. | Ending June, 2022 |
| (vi) | positions of Assistant Professor, Associate Professor | No comments |
| | and Professor that may left vacant after recruitment | |
| | against the aforesaid advertisement. | |

Note: The Institute is in process of issuing advertisement for faculty positions. 16 backlog vacancies and 25 current vacancies have been identified. The distribution of vacancies departmentwise, faculty cadre wise and category wise shall be done as per the prevalent GoI & Institute rules.

With regards,

Raj Sabha unstarred Question No. 1931 for 15.12.2021 regarding Suicides in Centrally Funded Technical Institutions

Technical Section - III (NITs Desk), Department of Higher Education, Ministry of Education (Shiksha Mantralaya), Govt. of India, Shastri Bhawan, New Delhi - 110115,

Subject: Raj Sabha unstarred Question No. 1931 for 15.12.2021 regarding Suicides in Centrally Funded Technical Institutions

Sir/Madam

This has reference to parliament Question No. 1931 regarding above cited subject. In this regard, the required information pertaining to National Institute of Technology, Srinagar is as under:

| S.No | Raj Sabha unstarred Question No. 1931 for | Reply |
|------|---|-------|
| | 15.12.2021 regarding Suicides in Centrally Funded | |
| | Technical Institutions | |
| a | The number of suicides by students, researchers and | Nil |
| | project staffs of each Centrally Funded Technical | |
| | Institutions (CFTIs) during the last five years, the | |
| | details social category-wise; | |
| b | Their names, year of death, age, programme of study, | Nil |
| | annual family income, social category and status of | |
| | place of residence (Tier-1 city/Tier-2 city/urban/rural); | |
| c | The status of internal enquiries, if any, about such | Nil |
| | deaths and their findings; | |
| d | Whether Government will make any steps to deal with | NA |
| | the issue; and | |
| e | Whether Government has noticed that those who | NA |
| | committed suicide were from low income and socially | |
| | backward group, if so, the details thereof. | |

With regards,

Lok Sabha Unstarred Question No. 2356 of 13.12.2021 reg Drug Abuse in Educational Institutions.

Technical Section - III (NITs Desk), Department of Higher Education, Ministry of Education (Shiksha Mantralaya), Govt. of India, Shastri Bhawan, New Delhi - 110115,

Subject: Lok Sabha Unstarred Question No. 2356 of 13.12.2021 reg Drug Abuse in Educational Institutions.

Sir/Madam

This has reference to parliament Question No. 2356 regarding above cited subject. In this regard, the required information pertaining to National Institute of Technology Srinagar is as under:

| S.No | Lok Sabha unstarred Question No. 2356 | Reply |
|------|---|-------------------------|
| a | Whether the Government is aware about the instances | Pertaining to Ministry |
| | of increased drug abuse in educational institutions in | |
| | the Country; | |
| В | If so, the details thereof; | NA |
| C | Whether the Government has confiscated the drugs | No case reported at NIT |
| | and psychotropic substances in the educational | Srinagar |
| | Institutions of the Country; and | |
| d | If so, the State-wise details thereof indicating the | NIL |
| | number of such reported cases in this regard during | |
| | each of the last three years and the current year so far? | |

With regards,

Rajya Sabha Unstarred Question No.2760

| | | Faculty | Faculty in | Vacancies till | How long these | _ | cancies filled tween |
|--------|-----------------|---------|---------------------|------------------|----------------------------------|---|--------------------------------|
| Sl.No. | Name Position | | Position as on date | January, 2019 | vacancies are lying vacant | January, 2019 - February, 2020 | March, 2020 - July, 2021 |
| 1. | NIT Srinagar | 198 | 159 | 76 | Since Oct 2018 | NIL | 43 |

Starred Question no. 264 for answer on 22-12-21 regarding "Patents by IITs" asked by Shri K.J. Alphons

| | | , | gnificant) patents, which have | Reasons for less number | | | | |
|----|---------------|---------|--------------------------------|------------------------------|--|--|--|--|
| | Name of | b | een commercialized | regarding conversion into | | | | |
| Sl | the | Covid | | products and processes viz. | | | | |
| No | Institute | related | General (Maximum two) | a viz. the number of patents | | | | |
| | (Maximum two) | | General (Maximum two) | registered | | | | |
| | | | | | | | | |
| 1 | NIT | | | | | | | |
| | Srinagar | NIL | NIL | NA | | | | |

Lok Sabha Starred Question No 315 for 20.12.2021 regarding Suicide cases in Higher Educational Institutions

Technical Section - III (NITs Desk), Department of Higher Education, Ministry of Education (Shiksha Mantralaya), Govt. of India, Shastri Bhawan, New Delhi - 110115,

Subject: Lok Sabha Unstarred Question No. 315 of 20.12.2021 reg Suicide cases in Higher Educational Institutions.

Sir/Madam

This has reference to parliament Question No. 315 regarding above cited subject. In this regard, the required information pertaining to National Institute of Technology, Srinagar is as under:

| S.No | Lok Sabha unstarred Question No. 315 | Reply |
|------|---|-------------------------------------|
| a | The number of incidents of suicides by the | Nil |
| | students of Indian Institute of Technology | |
| | (IITs), Indian Institute of Management | |
| | (IIMs), Indian Institute of Science (IISCs), | |
| | Central Universities and other higher | |
| | educational Institutions during 2014 to 2021 | |
| | and out of those who committed suicide the | |
| | number of students belonging to Scheduled | |
| | Castes, Scheduled Tribes, Other Backward | |
| | Classes and Minorities; | |
| b | Whether the Government has conducted any | NA |
| | study in this regard keeping in mind the | |
| | increasing number of such suicides and if so, | |
| | the details thereof, and | |
| c | The measures taken by the Government to | NIT Srinagar has a Counseling Cell |
| | check such suicidal tendencies among | in place which is looked after by |
| | students? | Dean Students Welfare, with Medical |
| | | Counselor & Student representatives |
| | | as its members. Various measures |
| | | undertaken by the Counseling Cell |
| | | are detailed in Annexure-I |

With regards,

Various activities of counselling Cell: -

1) Teams of volunteers: -

The students are more comfortable discussing the problem in the same age group. So teams of volunteers from the students have been formed. These volunteers are trained every 15 days to deal with the issues of students.

2) Workshop on "How to manage stress".

On 20th May 2019, a workshop on "How to manage stress" organized by Counseling Cell NIT Srinagar. The workshop was conducted by the Institute Counselor Mr. Fairoz and Mr. Hussain, mental health therapist. The session was coordinated by Dr. Neeraj Gupta, Assistant Professor, Department of Electrical Engineering. The counselors started with defining stress, its causes, effect on life. Various activities were conducted like relaxation exercises, free association, mindfulness and deep breathing to relieve stress. Additionally, Mr. Shankar, head of ADANI automation, shared his life experiences and motivated students towards study.

3) Teams of student volunteers for the new batch of students (2019):

To help the new batch of students to cope with stress, teams of student volunteers have been set up to deal with **Academic related issues** (Low self-confidence, Decisions regarding career, Time management), **Emotional stress** (Problems related to peers, Relationships, Family Issues, Adjusting to the new environment, Homesickness, Sleep disorders, Loneliness, Anxiety).

4) Banners displayed on campus by Counseling cell:

Banners with phone numbers of counselors and student volunteers are displayed at various locations on the campus so that any stress-related issues can be reported and resolved.

5) Frequent Visits to Hostel for awareness programs.

Another initiative was taken according to the instructions given by the Honorable Director to visit Hostels of the institute with the sole aim to aware students about fundamental Mental health issues and the impact of such issues on quality of life; and also to promote open discussions on Mental health problems and positive mental wellbeing. Accordingly, visits are often paid to the hostels and students are made aware of the mental health and stress management techniques. The counseling cell and Medical Unit is working hard to provide primary health care, awareness programs and psychosocial support to Students of the institution.

6) Motivational Talk "Engineering Happiness: Secrets of Mental Fitness for Successful Life"

A webinar was organized by the Department of Physics in association with Counseling Cell, NIT Srinagar on "Engineering Happiness: Secrets of Mental Fitness for Successful Life" by Dr. Arun Bhardwaj, Founder & Chief Mentor | Happiness Technology on 22 September 2020.

7) Motivational Talk series:-EMIT Talks-I

On 21st November 2020, The Counseling Cell of the Institute has initiated a Talk Series titled "EMIT", an acronym for "Entrepreneurs, Motivators, Innovators, Technocrats", who will be the invitee for these talks. The first invitee of the talk was Prof. (Dr.) Navneet Arora from Mechanical Engineering Department of IIT Roorkee.

8) Measures taken for emotional wellbeing of students during pandemic:

Tele counseling has been done for various students during pandemic.

Subject: Status of filling of faculty vacancies-reg

Sir/Madam

This has reference to email received today regarding above cited subject. In this regard, the required information pertaining to National Institute of Technology Srinagar is as under:

| S.No | Information Sought | Reply |
|-------|---|-------------------|
| (i) | the number of faculty posts vacant as on date. | 41 (Forty One) |
| (ii) | the number of posts that have been advertised for | Nil |
| | reserved categories. | |
| (iii) | the date and details of advertisement. | NA |
| (iv) | the number of posts advertised for Assistant Professor, | Nil |
| | Associate Professor & Professor. | |
| (v) | the tentative date to fill up these vacancies. | Ending June, 2022 |
| (vi) | positions of Assistant Professor, Associate Professor | No comments |
| | and Professor that may left vacant after recruitment | |
| | against the aforesaid advertisement. | |

Note: The Institute is in process of issuing advertisement for faculty positions. 16 backlog vacancies and 25 current vacancies have been identified. The distribution of vacancies departmentwise, faculty cadre wise and category wise shall be done as per the prevalent GoI & Institute rules.

With regards,

Raj Sabha unstarred Question No. 1931 for 15.12.2021 regarding Suicides in Centrally Funded Technical Institutions

Technical Section - III (NITs Desk), Department of Higher Education, Ministry of Education (Shiksha Mantralaya), Govt. of India, Shastri Bhawan, New Delhi - 110115,

Subject: Raj Sabha unstarred Question No. 1931 for 15.12.2021 regarding Suicides in Centrally Funded Technical Institutions

Sir/Madam

This has reference to parliament Question No. 1931 regarding above cited subject. In this regard, the required information pertaining to National Institute of Technology, Srinagar is as under:

| S.No | Raj Sabha unstarred Question No. 1931 for | Reply |
|------|---|-------|
| | 15.12.2021 regarding Suicides in Centrally Funded | |
| | Technical Institutions | |
| a | The number of suicides by students, researchers and | Nil |
| | project staffs of each Centrally Funded Technical | |
| | Institutions (CFTIs) during the last five years, the | |
| | details social category-wise; | |
| b | Their names, year of death, age, programme of study, | Nil |
| | annual family income, social category and status of | |
| | place of residence (Tier-1 city/Tier-2 city/urban/rural); | |
| c | The status of internal enquiries, if any, about such | Nil |
| | deaths and their findings; | |
| d | Whether Government will make any steps to deal with | NA |
| | the issue; and | |
| e | Whether Government has noticed that those who | NA |
| | committed suicide were from low income and socially | |
| | backward group, if so, the details thereof. | |

With regards,

Lok Sabha Unstarred Question No. 2356 of 13.12.2021 reg Drug Abuse in Educational Institutions.

Technical Section - III (NITs Desk), Department of Higher Education, Ministry of Education (Shiksha Mantralaya), Govt. of India, Shastri Bhawan, New Delhi - 110115,

Subject: Lok Sabha Unstarred Question No. 2356 of 13.12.2021 reg Drug Abuse in Educational Institutions.

Sir/Madam

This has reference to parliament Question No. 2356 regarding above cited subject. In this regard, the required information pertaining to National Institute of Technology Srinagar is as under:

| S.No | Lok Sabha unstarred Question No. 2356 | Reply |
|------|---|-------------------------|
| a | Whether the Government is aware about the instances | Pertaining to Ministry |
| | of increased drug abuse in educational institutions in | |
| | the Country; | |
| В | If so, the details thereof; | NA |
| C | Whether the Government has confiscated the drugs | No case reported at NIT |
| | and psychotropic substances in the educational | Srinagar |
| | Institutions of the Country; and | |
| d | If so, the State-wise details thereof indicating the | NIL |
| | number of such reported cases in this regard during | |
| | each of the last three years and the current year so far? | |

With regards,

Rajya Sabha Unstarred Question No.2760

| | | Faculty | Faculty in | Vacancies till | How long these | Existing Vacancies filled up between | | |
|--------|-----------------|------------------------|------------------------|------------------|----------------------------------|---|--------------------------------|--|
| Sl.No. | Name of NIT | Position Sanctioned | Position as on date | January, 2019 | vacancies are lying vacant | January, 2019 - February, 2020 | March, 2020 - July, 2021 | |
| 1. | NIT Srinagar | 198 | 159 | 76 | Since Oct 2018 | NIL | 43 | |

Subject: Lok Sabha Unstarred Question No. 65 of 29.11.2021 reg Faculty position in CEIs.

Sir/Madam

This has reference to parliament Question No. 65 regarding above cited subject. In this regard, the required information pertaining to National Institute of Technology, Srinagar is as under:

| S.No | Lok Sabha unstarred Question No. 65 | arrana | | | | | | | |
|------|---|---|--------|------------|-----------|-----|-------|--|--|
| a | The number of teaching faculty | Current vacancies (25) & Backlog Vacancies (16) | | | | | | | |
| | posts reserved for | UR | OBC | SC | ST | EWS | Total | | |
| | SC/ST/OBC/EWS and | 13 | 13 | 7 | 6 | 02 | 41 | | |
| | Unreserved lying vacant in each cadre | | | | | | | | |
| b | The details of the reservation rosters for each cadre of teaching posts made by each Central Educational Institutions (CEI) according to the provisions of the Central Educational Institutions (Reservation in Teacher's Cadre) Act, 2019. | Enclosed as Annexure "A" | | | | | | | |
| С | Whether any CEI has informed Government about their inability to prepare the reservation rosters according to the CEI Act, 2019 | No issues from NIT Srinagar | | | | | | | |
| d | If so, the details thereof and the measures taken or proposed to be taken by the Government to urgently resolve this issue; and | | | NA | | | | | |
| e | The cadre-wise and category wise figures of posts identified vacant in each CEI for the purposes of mission mode recruitment | | Enclos | sed as Ann | exure "B' | , | | | |

With regards,



राष्ट्रीय प्रौद्योगिकी संस्थान श्रीनगर

NATIONAL INSTITUTE OF TECHNOLOGY SRINAGAR

(An autonomous Institute of National Importance under the aegis of Ministry of HRD, Govt. of India)

हजरतबल, श्रीनगर जम्मू और कश्मीर, 190006, भारत Hazratbal, Srinagar Jammu and Kashmir, 190006, INDIA

RESERVATION ROSTER REGISTER

1. Name of the post

: Assistant Professor- Grade I (Level 12)

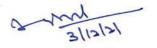
2. Method of recruitment

: Direct Recruitment

3. Number of posts in the cadre(Cadre strength) : 09

4. Percentage of Reservation prescribed: SCs 15% STs 7.5% OBCs 27% EWS 10%

| SI. No. | Roster Point | | Date of appointme nt (Initial) | Whether belongs to SC/ST/OB C/ EWS/Gene ral | Filled as UR or as reserved for SC/ST/ OBC/EWS | Signature of appointing or any other authorized officer | Remarks | Pay Level |
|------------|-----------------|---------------------------------|---|--|--|---|-----------------------------|--------------|
| 01 | UR | Dr. Shabir Ahmad Sofi | 01.09.2008 | General | UR | | | 12 |
| 02 | UR | Dr. Mohd. Ahsan Chishti | 01.09.2008 | General | UR | | Resigned | |
| 03 | UR | Dr. Shaima Qureshi | 01.09.2008 | General | UR | - | | 12 |
| 04 | OBC- 01 | Dr. Mohd. Mursaleen | 20.02.2009 | General | UR | | | 12 |
| 05 | UR | Dr. Tanveer Rasool Dar | 01.07.2011 | General | UR | | | 12 |
| 06 | UR | Dr. Malik Parvez | 01.07.2015 | General | UR | | | 12 |
| 07 | SC-1 | Dr. Leela Manohar Aeshala | 15.03.2021 | OBC | OBC-01 | | Adjusted against Sr. No. 04 | 12 |
| 08 | OBC- 02 | Dr. Munir Ahmad Nayak | 07.04.2021 | General | UR | | | 12 |
| 09 | UR | Dr. Dinesh W Rathod | 10.06.2021 | General | UR | | | 12 |
| 10 | EWS-1 | | | | | | | |
| 11 | UR | 8 | | | | | | |
| 12 | OBC- 03 | | | | | | | |
| 13 | UR | | | | | | | |
| 14 | ST-1 | | | | - | | | |
| 15 | SC-2 | 14 | | | | | | |





राष्ट्रीय प्रौद्योगिकी संस्थान श्रीनगर

NATIONAL INSTITUTE OF TECHNOLOGY SRINAGAR

(An autonomous Institute of National Importance under the aegis of Ministry of HRD, Govt. of India)

हजरतबल, श्रीनगर जम्मू और कश्मीर, 190006, भारत Hazratbal, Srinagar Jammu and Kashmir, 190006, INDIA

RESERVATION ROSTER REGISTER

1. Name of the post

: Assistant Professor Grade- II (Level 11)

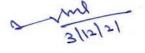
2. Method of recruitment

: Direct Recruitment

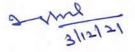
3. Number of posts in the cadre(Cadre strength) : 41 4. Percentage of Reservation prescribed: SCs 15%

STs 7.5% OBCs 27% EWS 10%

| SI. No. | Roster Point | | Date of appointme nt (Initial) | Whether belongs to SC/ST/OB C/ EWS/Gene ral | Filled as UR or as reserved for SC/ST/ OBC/EWS | Signature of appointing or any other authorized officer | Remarks | Pay Level |
|------------|-----------------|----------------------------------|---|--|--|---|-----------------------------------|--------------|
| 01 | UR | Dr. Fayaz Ahmad Sofi | 11.10.2018 | General | UR | | | 11 |
| 02 | UR | Dr. Shahid Mehraj Shah | 11.10.2018 | General | UR | | 2 | 11 |
| 03 | UR | Dr. Irfan Samad Wani | 11.10.2018 | General | UR | | | - 11 |
| 04 | OBC- 01 | Dr. Shiekh Aamir Ahsan | 11.10.2018 | General | UR | | | 11 |
| 05 | UR | Dr. Shakeel Ahmad Waseem | 11.10.2018 | General | UR | | | 11 |
| 06 | UR | Dr. Vijay Kumar | 12.10.2018 | General | UR | | | 11 |
| 07 | SC-1 | Dr. Omkar Singh | 15.10.2018 | General | UR | | | 11 |
| 80 | OBC- 02 | Dr. Maktedar Shrikant Shivaji | 15.10.2018 | ОВС | OBC-01 | | Adjusted against Sr. No. 64 | 11 |
| 09 | UR | Dr. Ravi Kumar | 17.10.2018 | SC | SC-01 | | Adjusted against Sr. No. 07 | 11 |
| 10 | EWS-1 | Dr. Amandeep Singh Rehal | 17.10.2018 | OBC | OBC-02 | 5 | Adjusted against Sr. No. 08 | 11 |
| 11 | UR | Dr. Shashikant Kumar | 18.10.2018 | ОВС | OBC-03 | | Adjusted against Sr. | 11 |
| 12 | OBC- 03 | Dr. Noor Zaman Khan | 22.10.2018 | General | UR | | No. 12 | 11 |
| 13 | UR | Dr .Chilaka Ranga | 23.10.2018 | sc | SC-02 | | Adjusted against Sr. No. 15 | 11 |
| 14 | ST-1 | Dr. Harveer Singh Pali | 25.10.2018 | ОВС | OBC-04 | | Adjusted against Sr. No. 16 | 11 |



| SI. No. | Roster Point | | Date of appointme nt (Initial) | Whether belongs to SC/ST/OB C/ EWS/Gene ral | Filled as UR or as reserved for SC/ST/ OBC/EWS | Signature of appointing or any other authorized officer | Remarks | Pay Level |
|------------|-----------------|---|---|--|--|---|-----------------------------|--------------|
| 15 | SC-2 | Dr. Jagtap Kushal Manohar Rao | 26.10.2018 | SC | SC-03 | | Adjusted against Sr. No. 20 | 11 |
| 16 | OBC- 04 | Dr. Mohd. Mohsin Khan | 26.10.2018 | General | UR | | | 11 |
| 17 | UR | Dr. Neeraj Gupta | 29.10.2018 | General (PwD) | UR- PwD-01 | | | 11 |
| 18 | UR | Dr. Ravi Bhushan | 29.10.2018 | OBC | OBC-05 | | Adjusted against Sr. No. 19 | 11 |
| 19 | OBC- 05 | Dr. Asadur Rahman | 30.10.2018 | General | UR | | 110. 10 | 11 |
| 20 | SC-3 | Dr. Rohit Jagnesh Kumar Vasant Bhai | 30.10.2018 | sc | SC-04 | | -10 | 11 |
| 21 | EWS-2 | Dr. Ranjeet Kumar Rout | 31.10.2018 | General | UR | | | 11 |
| 22 | UR | Dr.Kurella Swami | 31.10.2018 | sc | SC-05 | | Adjusted against Sr. No. 35 | 11 |
| 23 | OBC- 06 | Dr. Srinibash Mishra | 01.11.2018 | General | UR | | 140.00 | 11 |
| 24 | UR | Dr. Majid Hamid Koul | 01.11.2018 | General | UR | | Resigned | |
| 25 | UR . | Dr. Mukund Dutt Sharma | 01.11.2018 | General | UR | | | 11 |
| 26 | OBC- 07 | Dr. Farhadllahi Bakhsh | 01.11.2018 | ОВС | OBC-06 | | Adjusted against Sr. No.23 | 11 |
| 27 | SC-4 | Dr. Abdullah Ahmad | 01.11.2018 | General | UR | | | 11 |
| 28 | ST-2 | Dr. B K Srihari | 05.11.2018 | sc | SC-06 | | Adjusted against Sr. No. 41 | 11 |
| 29 | UR | Dr.Mohd Aslam | 05.11.2018 | OBC | OBC-07 | | Adjusted against Sr. No. 26 | 11 |
| 30 | OBC- 08 | Dr. Kalicharan Sabat | 06.11.2018 | General | UR | | Resigned | |
| 31 | EWS-3 | Dr. Mohummad Zubair Ansari | 06.11.2018 | ОВС | OBC-08 | | Adjusted against Sr. No. 30 | 11 |
| 32 | UR | Dr.Harkirat Singh | 13.11.2018 | sc | OBC-09 | | Adjusted against Sr. No. 34 | 11 |
| 33 | UR | Dr. Abhijit Day | 11.12.2018 | ОВС | SC-07 | | Adjusted against Sr. No. 47 | 11 |
| 34 | OBC- 09 | Dr. Manoj Kumar | 13.12.2018 | SC | SC-08 | | Adjusted against Sr. No. 54 | 11 |
| 35 | SC-5 | Dr. Mehraj | 31.12.2018 | General | UR | | | 11 |



| SI. No. | Roster Point | | Date of appointme nt (Initial) | Whether belongs to SC/ST/OB C/ EWS/Gene ral | Filled as UR or as reserved for SC/ST/ OBC/EWS | Signature of appointing or any other authorized officer | Remarks | Pay Level |
|------------|-----------------|------------------------------------|--------------------------------|--|--|---|-----------------------------------|--------------|
| | | Ahmad Lone | | | 4 | | | |
| 36 | UR | Dr. Tahir Ahamd Wani | 31.12.2018 | General | UR | | | 11 |
| 37 | UR | Dr. Jaya Shrivastava | 02.01.2019 | General | UR | | | 11 |
| 38 | OBC- 10 | Dr. Ujawal Suresh Rao Warbhe | 23.01.2019 | OBC | OBC-10 | em per mi | | 11 |
| 39 | UR | Dr. Jitendra Gurjar | 01.04.2021 | ОВС | OBC-11 | | Adjusted against Sr. No. 42 | 11 |
| 40 | ST-3 | Dr. Khalid Muzamil Gani | 01.04.2021 | General | UR | -6 | NO. 42 | 11 |
| 41 | SC-6 | Dr. Mushtaq Ahmad Bhat | 09.04.2021 (AN) | General | UR | | - 2 | 11 |
| 42 | OBC- 11 | | B 27 | | | | | |
| 43 | EWS-4 | | | | | | | |
| 44 | UR | | | | | | | |
| 45 | OBC- 12 | | | | | *10 | | |

from 01.02.2019 onwards [as per OM No. 36039/1/2019-Estt (Res). Govt. of India dated 31.01.2019], we are excluding 04 posts which filled up before February 2019. Therefore, Roster numbers of EWSs i.e. EWS-1 to EWS-04 have not been counted.

| | | | | to Live of Have | | |
|----|------------|---|---|-----------------|--|---|
| 46 | UR | - | - | | | |
| 47 | SC-7 | | | | | 1 |
| 48 | UR | | | | | |
| 49 | OBC- 13 | | | | | |
| 50 | EWS-5 | | | | | |
| 51 | UR | | | | | |
| 52 | OBC- 14 | | | | | |
| 53 | UR | | | | | |
| 54 | SC-8 | | | | | |
| 55 | ST-4 | | | | | |
| 56 | OBC- 15 | | | , , , | | |
| 57 | UR | | | | | |
| 58 | UR | | | | | - |





राष्ट्रीय प्रौद्योगिकी संस्थान श्रीनगर

NATIONAL INSTITUTE OF TECHNOLOGY SRINAGAR

(An autonomous Institute of National Importance under the aegis of Ministry of HRD, Govt. of India)

हजरतबल, श्रीनगर जम्मू और कश्मीर, 190006, भारत Hazratbal, Srinagar Jammu and Kashmir, 190006, INDIA

RESERVATION ROSTER REGISTER

1. Name of the post

: Assistant Professor Grade -II(Level 10)/

Trainee Teacher

2. Method of recruitment

: Direct Recruitment

3. Number of posts in the cadre(Cadre strength) : 63 4. Percentage of Reservation prescribed: SCs 15%

STs 7.5% OBCs 27% EWS 10%

| SI. No. | Roster Point | | Date of appointme nt (Initial) | Whether belongs to SC/ST/OB C/ EWS/Gene ral | Filled as UR or as reserved for SC/ST/ OBC/EWS | Signature of appointing or any other authorized officer | Remarks | Pay Level |
|------------|-------------------------|--------------------------------|---|--|--|---|--------------------------------|--------------|
| 01 | ÜR | Mrs. Arooj Nissar | 12.01.2008 | General | UR | Onicei | | 10 |
| 02 | UR | Dr. Ramiz Raja | 23-01-2020 | General | UR | | | 10 |
| 03 | Dr. Janib-ul- Bashir | | 19.08.2020 | General | UR | | Absorbed under TT Scheme | 10 |
| 04 | OBC- 01 | Dr. Fatima Jalid | 20.08.2020 | General | UR | | Absorbed under TT Scheme | 10 |
| 05 | UR | Dr. Tabish Nazir | 07.11.2020 | General | UR | | Absorbed under TT Scheme | 10 |
| 06 | UR | Dr. Mukesh Raushan Kumar | 10.03.2021 (AN) | OBC | OBC-01 | Resigned | Adjusted against Sr. No. 04 | 10 |
| 07 | SC-1 | Dr. Ashok Kumar | 10.03.2021 (AN) | sc | SC-01 | | | 10 |
| 80 | OBC- 02 | Dr. Mohd Rafiq Teli | 10.03.2021 (AN) | OBC | OBC-02 | | | 10 |
| 09 | UR | Dr. Nufazil Ahangar | 10.03.2021 (AN) | ОВС | OBC-03 | | Adjusted against Sr. No. 12 | 10 |
| 10 | EWS-1 | Dr. Majid Hussain | 12.03.2021 | General | UR | | NO. 12 | 10 |
| 11 | UR | Dr. Asma Iqbal | 12.03.2021 | General | UR | | | 10 |
| 12 | OBC- 03 | Dr. Sumaira Jan | 12.03.2021 | General | UR | | | 10 |



| SI. No. | Roster Point | | Date of appointme nt (Initial) | Whether belongs to SC/ST/OB C/ EWS/Gene ral | Filled as UR or as reserved for SC/ST/ OBC/EWS | Signature of appointing or any other authorized officer | Remarks | Pay Level |
|------------|-----------------|-----------------------------|---|--|--|---|--------------------------------|--------------|
| 13 | UR | Dr. Sparsh Sharma | 15.03.2021 | General | UR | | | 10 |
| 14 | ST-1 | Dr. Sharanbati Mandal | 15.03.2021 | SC | SC-02 | | Adjusted against Sr. No. 15 | 10 |
| 15 | SC-2 | Dr. Brajesh Kumar | 15.03.2021 | sc | SC-03 | | Adjusted against Sr. No. 20 | 10 |
| 16 | OBC- 04 | Dr. Atendra Kumar | 15.03.2021 (AN) | ОВС | OBC-04 | , | | 10 |
| 17 | UR | Dr. Owais Ahmad | 15.03.2021 (AN) | General | UR | _4\ | | 10 |
| 18 | UR | Dr. Idrees Qasim | 15.03.2021 (AN) | General | UR | | | 10 |
| 19 | OBC- 05 | Dr. Sandeep Rathe | 16.03.2021 | General | UR | | | 10 |
| 20 | SC-3 | Dr. Prvan Kumar Katiyar | 16.03.2021 | ОВС | OBC-05 | | Adjusted against Sr. No. 19 | 10 |
| 21 | EWS-2 | Dr. Dinesh Kumar R | 18.03.2021 | SC | SC-04 | | Adjusted against Sr. No. 27 | 10 |
| 22 | UR | Dr. D V Siva Krishna Rao | 18.03.2021 | ОВС | OBC-05 | | Adjusted against Sr. No. 19 | 10 |
| 23 | OBC- 06 | Dr. Nitika Kundan | 18.03.2021 | SC | SC-05 | | Adjusted against Sr. No. 35 | 10 |
| 24 | UR | Dr. Prabal Verma | 19.03.2021 | General | UR | | 110.00 | 10 |
| 25 | UR | Dr. Rajesh Prasad Shukla | 22-03.2021 | General | UR | | | 10 |
| 26 | OBC- 07 | Dr. Deepak Kumar Naik | 22.03.2021 | ОВС | OBC-06 | | Adjusted against Sr. No. 23 | 10 |
| 27 | SC-4 | Dr. Brajesh Singh Senger | 22-03.2021 (AN) | General | UR | | | 10 |
| 28 | ST-2 | Dr. Pramod Kumar Yadav | 23.03.2021 | ОВС | OBC-07 | | Adjusted against Sr. No. 26 | 10 |
| 29 | UR | Dr. Parameshwar | 24-03.2021 | General | UR | | | 10 |
| 30 | OBC- 08 | Dr. Veningston K | 24-03.2021 | OBC | OBC-08 | | | 10 |
| 31 | EWS-3 | Dr. Sayeed Ahmad | 24-03.2021 (AN) | ОВС | OBC-09 | | Adjusted against Sr. No. 34 | 10 |
| 32 | UR | Dr. Nasir Faried Bhat | 12.03.2021 | General | UR | | | 10 |
| 33 | UR | Dr. Anshul Gupta | 24.03.2021 (AN) | General | UR | | - | 10 |
| 34 | OBC- 09 | Dr. Iqra Altaf Gillani | 26.03.2021 | General | UR | | Absorbed under TT Scheme | 10 |
| 35 | SC-5 | Dr. Amrit Pal Singh | 31.03.2021 | General | UR | | | 10 |



| SI. No. | Roster Point | | Date of appointme nt (Initial) | Whether belongs to SC/ST/OB C/ EWS/Gene ral | Filled as UR or as reserved for SC/ST/ OBC/EWS | Signature of appointing or any other authorized officer | Remarks | Pay Level |
|------------|-----------------|---|---|--|--|---|-----------------------------|--------------|
| 36 | UR | Dr. Shoeb Hussain | 31.03.2021 (AN) | General | UR | Officer | | 10 |
| 37 | UR | Dr. Ingale Ritesh Shankerrao | 01.04.2021 | sc | SC-06 | | Adjusted against Sr. No. 41 | 10 |
| 38 | OBC- 10 | Dr. Burhan Khurshid | 05.04.2021 | General | UR | | - | 10 |
| 39 | UR | Dr. Dasari Kartik | 06.04.2021 (AN) | General | UR | | == | 10 |
| 40 | ST-3 | Dr. Hareesh Myneni | 07.04.2021 | General | UR | | | 10 |
| 41 | SC-6 | Dr. Ranaware Prakash Gulabrao | 03.05.2021 | General | UR | | 7 | 10 |
| 42 | OBC- 11 | Dr. Sagadhevan R | 07.06.2021 | ОВС | OBC-10 PwD | | Adjusted against Sr. No. 38 | 10 |
| 43 | EWS-4 | Ms. Falak Zahoor | | | | | Trainee Teacher | |
| 44 | UR | Ms. Ufreha Maqbool | | T ₂ . | | | Trainee Teacher | |
| 45 | OBC- 12 | Mr. Ved Prakash Sharma | | | 6 | | Trainee Teacher | |
| | 31.01. | w of implementa 01.02.2019 onwar 2019], we are fore, Roster num Ms. Aravi | ds [as per OM excluding 04 | No. 36039/1/2 posts which | 2019-Estt (Re Lifilled up h | s). Govt. of Ir | ndia dated | |
| 46 | UR | Muzaffar | | | | = = | Trainee Teacher | |
| 47 | SC-7 | | 21 | | | | | |
| 48 | UR | | | | | | 4 12 | |
| 49 | OBC- 13 | | | | | | | |
| 50 | EWS-5 | | | | | | | |
| 51 | UR | | | | | | | |
| 52 | OBC- 14 | | | | | | | |
| 53 | UR | | | | | | | |
| 54 | SC-8 | | | | | | - | |
| 55 | ST-4 | | | | | | | |
| 56 | OBC- 15 | | | | | | | |



Annexure "B"

Department wise distribution of vacancies

| S.No. | Department | Professor | Associate | Assistant Professor | | | | | | | | |
|-------|---|----------------------|-----------------------------|---------------------|-------------|------------|------------|----|-------|--|--|--|
| | | | Professor | SC | ST | OBC | EWS | UR | Total | | | |
| 1. | Chemical Engineering | OBC-01 | SC-01 | - | - | - | - | 01 | 03 | | | |
| 2. | Civil Engineering | - | OBC-01 | 01 | - | 02 | 01 | 01 | 06 | | | |
| 3. | Computer Science Engineering | - | OBC-01 | 01 | 01 | 02 | - | 02 | 07 | | | |
| 4. | Electrical Engineering | - | - | - | 12 - | 01 | - | 01 | 02 | | | |
| 5. | Electronics & Communication Engineering | - | - | 01 | - | 01 | - | - | 02 | | | |
| 6. | Information Technology | UR-01 | OBC-01 | 01 | 01 | 01 | - | 02 | 07 | | | |
| 7. | Mechanical Engineering | | ST-01 | - | - | : - | - | 01 | 02 | | | |
| 8. | Metallurgical & Material Engineering | - | SC-01 | - | 01 | · - | - | - | 02 | | | |
| | Humanities Social Sciences & Management | UR-01 (Sociology) | - | - | - | - | • | - | 01 | | | |
| 9. | Management | - | - | - | - | 01 | - | 01 | 02 | | | |
| | English | - | - | - | - | - | - | 01 | 01 | | | |
| | Psychology | - | | - | 01 | - | = | - | 01 | | | |
| | Economics | - | 14 | 84 | 01 | - | / <u>-</u> | - | 01 | | | |
| 10. | Mathematics | - | - | 01 | ##W | 01 | 01 | 01 | 04 | | | |
| | Total | OBC-01 & UR-02 | SC-02, ST-01 & OBC-03 | 05 | 05 | 09 | 02 | 11 | 41 | | | |

National Institute of Technology Srinagar

राष्ट्रीय प्रौद्योगिकी संस्थान श्रीनगर हजरतबल | श्रीनगर | जम्मू और कश्मीर | 190006 www.nitsri.ac.in



Office of the Registrar

NIT/R/2021/27/

Dated: 01/07/2021

Mr. RC Chandrawal Section Officer (AR) Government of India, Ministry of Education (शिक्षा मंत्रालय), Department of Higher Education Shastri Bhawan, New Delhi

Sub: Information towards Lok Sabha Unstarred Question.

Ref: Lok Sabha Unstarred Question No 4464 for 14.12.2016 raised by Kumari Sushmita

Dev, MP on 'Inter-Ministerial Disputes'.

Sir,

In terms of your communication vide No.: F.No.5-1/2021-AR dated 16/06/2021 and with reference to the captioned matter, please find the desired information as under:

For Point (a): Yes, vide D.O No 29(9)/2014-Judl dated07/08/2014 issued by the Department of Legal Affairs, Ministry of Law & Justice.

For Point (b): NIL Information. No Court cases pertaining to Inter-Ministerial Disputes are pending with this Institute.

For Point (c): NIL Information.

For Point (d): NIL Information. Not applicable.

For Point (e): NIL Information. Not applicable.

Dr. Kaiser Bukhari, Registrar

wheered youl

National Institute of Technology Srinagar

राष्ट्रीय प्रौद्योगिकी संस्थान श्रीनगर हजरतंबल | श्रीनगर | जम्मू और कश्मीर | 190006 www.nitsri.ac.in



Office of the Registrar

NIT/R/2021/270

Dated: 01/07/2021

Mr. RC Chandrawal Section Officer (AR) Government of India, Ministry of Education (शिक्षा मंत्रालय), Department of Higher Education Shastri Bhawan, New Delhi

Sub: Information towards Rajya Sabha Unstarred Question.

Ref: Rajya Sabha Unstarred Question No 588 for 21.11.2019 raised by Sh Amar Patnaik, MP on the subject of 'Ongoing litigation cases in courts'.

Sir,

In terms of your communication vide No.: F.No.6-1/2021-AR dated 16/06/2021 and with reference to the captioned matter, please find the desired information as under:

For Point (a): 17 cases where Union of India is a party are Currently Pending with the High Court of J&K at Srinagar pertaining to this Institute. It comprises of 41.46% of the total Ongoing litigation cases in courts of this Institute.

For Point (b): NIL Information. No such Case has been filed by this Institute.

For Point (c): NIL Information. No such Case has been filed by this Institute.

Dr. Kaiser Bukhari, Registrar

monume Hul

National Institute of Technology Srinagar

राष्ट्रीय प्रौद्योगिकी संस्थान श्रीनगर हजरतबल । श्रीनगर । जम्मू और कश्मीर । 190006 www.nitsri.ac.in



Office of the Registrar

NIT/R/2021/269

Dated: 01/07/2021

Mr. RC Chandrawal Section Officer (AR) Government of India, Ministry of Education (शिक्षा मंत्रालय), Department of Higher Education Shastri Bhawan, New Delhi

Sub: Information towards Rajya Sabha Unstarred Question.

Ref: Rajya Sabha Unstarred Question No 1227 for 28.11.2019 raised by Sh Amar Patnaik,

MP on the subject of 'High Expense on Government Litigation'.

Sir,

In terms of your communication vide No.: F.No.6-2/2021-AR dated 16/06/2021 and with reference to the captioned matter, please find the desired information as under:

For Point (a): An expenditure of Rs.1943040 has been incurred by this Institute in the cases where Union of India is a party.

For Point (b): NIL Information. No such Case has been filed by this Institute.

For Point (c): NIL Information. Not Applicable.

Registrar

Rajya Sabha Unstarred Question Diary No. U3651 for 27.09.2020

Subject: Vacancy in Educational Institutions

| S. No. | Name of Institution | Vaca | ant Posts | Vacan | t Since | By when the recruitment for vacant posts would be completed | | | |
|-----------|---|---------------------|-----------|---------|-----------------|---|-----------------|--|--|
| | | Faculty Non-Faculty | | Faculty | Non- Faculty | Faculty | Non- Faculty | | |
| 01. | National Institute of Technology Srinagar | 76 | 48 | 2018 | 2020 | Dec-2020 | Mar-2021 | | |

Subject: Vacant posts of Reserved Categories

Ref: Lok Sabha Unstarred Question Diary No. 2138

Para wise reply is as under:

a) Vacancies of reserved categories:

| | Category | OBC | SC | ST |
|---------|---------------------|-----|----|----|
| | Professor | 01 | 00 | 00 |
| Faculty | Associate Professor | 03 | 02 | 01 |
| | Assistant Professor | 16 | 08 | 04 |
| Nor | n Faculty | 13 | 07 | 03 |

- b) The faculty recruitment advertisement was issued in February 2019. However, because of lockdown, the interviews could not be conducted as per schedule. The posts are likely to be filled by the end of December 2020. Advertisement for filling of vacant non faculty positions shall be issued by ending September 2020.
- c) Not applicable
- d) No caste wise survey has been conducted by the Institute till date.

Technical Section-III (NIT Desk)
Department of Higher Education
Ministry of Education (Shiksha Mantralaya)
Govt of India
Shastri Bhawan, New Delhi-110115

Subject: Reply to Unstarred Question Dairy No. 585 to be answered on 14.9.2020

Sir/Madam.

This has reference to Parliament Question No. 585 regarding above cited subject. In this regard, the required information pertaining to National Institute of Technology Srinagar is as under:

a. Whether the only about 20% of engineering students get employed after coming out of colleges?

Yes, less than 20% of engineering students get employed after coming out of colleges. There are many reasons behind that i.e. lack of infrastructure at college/university, lack of industrial exposure to students, lack of internship programs.

b. If so, whether the Government proposes to engage urban local bodies for providing internship for fresh engineering graduates.

No, Government do not proposes any schemes to engage urban local bodies for providing internship for fresh engineering graduates. However at NIT, Srinagar we made it mandatory for students to undergo minimum of 6 weeks of internship in industry/R &D institute. Also we make separate budget for providing registration fees of internship of students under TEQIP-III.

c. If so, the details thereof; NIL

d. The details of budgetary provision made for this purpose, if any? NIL.

With regards,

Sd/-

Prof. S. K. Bukhari Registrar Technical Section-III (NIT Desk)
Department of Higher Education
Ministry of Education (Shiksha Mantralaya)
Govt of India
Shastri Bhawan, New Delhi-110115

Subject: Rajya Sabha Unstarred Question of 1162 of 29.07.2021reg vacant posts in Ministry-reg.

Sir/Madam,

This has reference to Parliament Question No. 1162 regarding above cited subject. In this regard, the required information pertaining to National Institute of Technology Srinagar is as under:

| a) No. of Vacant Posts at NI | | 39 Faculty 45 Non-Faculty | | | | |
|--|-------------------|---------------------------|--|--|--|--|
| b) Number wise, post wise, poutsourcing | pay scale and com | npany wise deta | ails of people engaged through | | | |
| Post | Number | Basic Pay | Name of Company | | | |
| Medical Councillor | 01 | 28000 | | | | |
| Nurse | 01 | 25000 | | | | |
| Dental Assistant | 01 | 20000 | | | | |
| Hindi Translator | 01 | 25000 | | | | |
| Public Relations Assistant | 01 | 25000 | | | | |
| Technical Assistant | 16 | 25000 | M/s G.A. Digital Web | | | |
| Office Assistants | 41 | 20000 | Word Pvt Ltd | | | |
| MTS/Attendant | 23 | 18000 | | | | |
| Plumber, Mason, Carpenter, Electrician, Cook, Driver | 21 | 19000 | | | | |
| Gardner | 44 | 16000 | | | | |
| Sanitation Worker | 72 | 15000 | | | | |
| Security Guards | 98 | 18000 | M/S G. Active Security Services Pvt Ltd | | | |

With regards,

Sd/-

Prof. S. K. Bukhari Registrar



राष्ट्रीय प्रौधोगिकी संस्थान श्रीनगर NATIONAL INSTITUTE OF TECHNOLOGY SRINAGAR

Hazratbal, Kashmir (J&K)-190006

No 13/1/8/20/09/

Dated 17 07 2010

Technical Section-III (NIT's Desk), Department of Higher Education, Ministry of Human resources Development, Room No.435, C-wing, Shastri Bhawan, New Delhi-110001.

Subject: Department related Parliamentary Standing Committee on HRD matter regarding.

Sir/Madam,

Kindly refer to your email dated 16th July 2020, regarding the subject cited above.

In this connection, the requisite information is enclosed for further necessary action at your end.

Thanking you.

Yours sincerely,

(Dr. S. K. Bukhari)

Registrar

Encl. (02 leaves)

National Institute of Technology Srinagar Hazratbal, Srinagar 190006

| | QUESTIONNAIRE ON FACULTY SHORTAGE IN HIGHER EDUCATION SECTOR | Silippore of the state of the s | | | | | |
|--|---|--|--|--|--|--|--|
| Q No. | Question | Response | | | | | |
| 1. Silvering the second | Please provide details of sanctioned, in-position, and vacant posts of Professors, Assistant Professors and Associate Professors are vacant in IITs, IIMs, IISERs, Central universities and other higher educational institutions? Please also provide details as to since when the posts have been vacant? | Total Sanctioned Posts= 198 In position= 122 Total Vacant posts= 76 Professors= 00 Associate Professors= 16 Assistant Professors= 60 | | | | | |
| 2. | Please provide details of steps being taken by the department to fill the vacant posts in higher educational institutions and by when the vacancies are likely to be fulfilled? | The faculty recruitment advertisement issued in February 2020. Vacancies likely to be filled by December, 2020. (Delay because of COVID-19 Lockdown) | | | | | |
| 3. | Please provide details of initiatives taken by the department and other regulatory authorities to attract students to pursue research? How many PhD students are currently enrolled in all the higher educational institutions? | To attract students to pursue research, the Institute is providing scholarships state of the art Laboratory facilities, online access to major national and international journals eresources and so on and so forth. Currently 433 PhD scholars are enrolled in the Institute. | | | | | |
| 4. | What is the number of women faculty members (also in terms of percentage of total posts) in IITs, IIMs, IISERs, Central universities and other higher educational institutions? What are the steps taken to increase their share in various faculty positions? | 16% women faculty members | | | | | |
| 5. | What are the reasons for faculty shortage at many of the new central universities or the new IITs/IIMs/NITs? What steps are being taken by the Department to attract faculty in these higher educational institutions? | No Comments Among many others, some steps taken to attract the faculty are given as under: 1. Good infrastructure facilities. 2. Well equipped laboratory facilities for conduct of teaching and research. 3. Fairly good work environment. 4. All concession in employment as decided by the MHRD 5. Good salary package and fairly good avenues in career progression for good teachers and researchers | | | | | |
| 6. | Please provide details of initiatives taken by the Department, UGC and higher educational institutions to attract foreign faculty and Indian | N/A | | | | | |





| | researchers from abroad? | Hant I anorthic |
|-----|---|---|
| 7. | Many of the Universities in the country are having a large number of ad-hoc faculty. How is it affecting the quality of education being imparted and what steps are being taken by the institutions/universities to make these faculty permanent after a certain years of teaching experience? | The ad-hoc faculty members are also given equal opportunities to apply for advertised vacancies. |
| 8. | What policy is being undertaken by the department to increase the share of SC/ST/minorities and differently-abled in the faculty in higher educational institutions? | The Institute is strictly following the directions of the MHRD issued regarding implementation of reservation policy of the Government of India. The reservation rosters have been prepared and due share is being advertised for the reserved categories as per GoI instructions. |
| 9. | Pandit Madan Mohan Malviya National Mission on Teachers and Teaching (PMMMNMTT) aims to build a strong professional cadre of teachers by addressing all the issues related to teachers, teaching, teacher preparation, professional development, curriculum design, design and development of more effective pedagogy and better assessment and evaluation methodologies. What is the current progress under this scheme? Please provide details. | Scheme is not applicable to NITs |
| 10. | Please provide details of initiatives being taken by the department and other regulatory bodies in making the courses relevant and significant to the students as all as to the nation as a whole? | The curriculum of the courses is being regularly updated/upgraded through various academic bodies keeping in view the market and students needs and need of the nation as a whole. Eminent academicians and industry experts around the nation are being invited as members on these academic bodies for development of the curriculum with the aim that courses become relevant and significant to the students and the nation as a whole. |
| 11. | Whether any assessment has been made as to how the COVID-2019 pandemic has impacted the higher education system in the country? Please provide details thereof. | No comprehensive assessment has been conducted by the Institute as of now. However, certainly students from the Kashmir and few backward areas of the country are facing problems in attending online classes and taking online examinations due to internet issues in these areas. |
| 12. | Please provide details of both short-term and long- term measures contemplated to mitigate the situation arisen out of the pandemic. | The Institute is striving hard to improve infrastructure for engaging online classes. |

Registrar

Students Dropouts in NITs & IIEST, Shibpur

Lok Sabha starred Question Diary No. 105

[Statement prepared on 07.02.2020]

| | LUK Sabila Staffe | | Academic years | | | | | | | | | | | T 07.102 | |
|-----------|----------------------|----------|----------------|------|---------------|------|---------------|------|---------------|------|---------------|------|---------------|----------|-------|
| S.N o. | Name of Institute | Programs | 2014- 2015 | % | 2015- 2016 | % | 2016- 2017 | % | 2017- 2018 | % | 2018- 2019 | % | 2019- 2020 | % | Total |
| 1 | NIT, Agartala | UG | 3 | | 6 | | 4 | | 0 | | 0 | | 0 | | 13 |
| ' | Ni i , Agaitala | PG | 1 | | 2 | | 0 | | 0 | | 0 | | 0 | | 3 |
| | | Ph.D. | 0 | | 0 | | 0 | | 0 | | 0 | | 0 | | 0 |
| | | Total | 4 | | 8 | | 4 | | 0 | | 0 | | 0 | | 16 |
| 2 | MNNIT | UG | 38 | | 11 | | 11 | | 11 | | 7 | | 5 | | 83 |
| _ | Allahabad | PG | 29 | | 22 | | 37 | | 29 | | 14 | | 38 | | 169 |
| | Mariabaa | Ph.D. | 1 | | 0 | | 2 | | 0 | | 3 | | 0 | | 6 |
| | | Total | 68 | | 33 | | 50 | | 40 | | 24 | | 43 | | 258 |
| 3 | MANIT Bhopal | UG | 3 | | 4 | | 5 | | 3 | | 3 | | 9 | | 27 |
| Ū | ivii a vi i Bilopai | PG | 1 | | 3 | | 4 | | 2 | | 2 | | 6 | | 18 |
| | | Ph.D. | 1 | | 2 | | 2 | | 1 | | 2 | | 3 | | 11 |
| | | Total | 5 | | 9 | | 11 | | 6 | | 7 | | 18 | | 56 |
| 4 | NIT, Calicut | UG | 23 | | 13 | | 13 | | 31 | | 18 | | 18 | | 116 |
| | , | PG | 28 | | 49 | | 41 | | 23 | | 23 | | 23 | | 187 |
| | | Ph.D. | 1 | | 1 | | 1 | | 4 | | 1 | | 2 | | 10 |
| | | Total | 52 | | 63 | | 55 | | 58 | | 42 | | 43 | | 313 |
| 5 | NIT, Durgapur | UG | 14 | 0.44 | 11 | 0.33 | 13 | 0.41 | 10 | 0.41 | 12 | 0.42 | 15 | 0.51 | 75 |
| | | PG | 18 | 1.86 | 16 | 1.71 | 9 | 0.96 | 13 | 1.64 | 16 | 2.27 | 14 | 2.01 | 86 |
| | | Ph.D. | 0 | 0 | 0 | 0 | 1 | 1.75 | 0 | 0 | 0 | 0 | 0 | 0 | 1 |
| | | Total | 32 | | 27 | | 23 | | 23 | | 28 | | 29 | | 162 |
| 6 | NIT Hamirpur | UG | 14 | | 24 | | 25 | | 25 | | 25 | | 12 | | 125 |
| | | PG | 13 | | 6 | | 26 | | 17 | | 26 | | 8 | | 96 |
| | | Ph.D. | 1 | | 1 | | 7 | | 2 | | 4 | | 3 | | 18 |
| | | Total | 28 | | 31 | | 58 | | 44 | | 55 | | 23 | | 239 |
| 7 | MNIT Jaipur | UG | 34 | | 54 | | 42 | | 172 | | 22 | | 34 | | 358 |
| | | PG | 81 | | 164 | | 143 | | 86 | | 117 | | 46 | | 637 |
| | | Ph.D. | 29 | | 15 | | 40 | | 10 | | 11 | | 19 | | 124 |
| | | Total | 144 | | 233 | | 225 | | 268 | | 150 | | 99 | | 1119 |
| 8 | NIT- Jalandhar | UG | 14 | | 10 | | 18 | | 28 | | 21 | | 12 | | 103 |

| <u> </u> | Nome of | | Academic years | | | | | | | | | | | | |
|-----------|----------------------|----------|----------------|---|---------------|---|---------------|---|---------------|---|---------------|---|---------------|---|-------|
| S.N o. | Name of Institute | Programs | 2014- 2015 | % | 2015- 2016 | % | 2016- 2017 | % | 2017- 2018 | % | 2018- 2019 | % | 2019- 2020 | % | Total |
| | | PG | 30 | | 33 | | 2 | | 17 | | 22 | | 9 | | 113 |
| | | Ph.D. | 5 | | 6 | | 8 | | 6 | | 8 | | 4 | | 37 |
| | | Total | 49 | | 49 | | 28 | | 51 | | 51 | | 25 | | 253 |
| 9 | NIT, | UG | 0 | | 0 | | 0 | | 0 | | 0 | | 0 | | 0 |
| | Jamshedpur | PG | 0 | | 0 | | 0 | | 0 | | 0 | | 0 | | 0 |
| | | Ph.D. | 0 | | 0 | | 0 | | 0 | | 0 | | 0 | | 0 |
| | | Total | 0 | | 0 | | 0 | | 0 | | 0 | | 0 | | 0 |
| 10 | NIT Kurukshetra | UG | 62 | | 14 | | 15 | | 23 | | 17 | | 8 | | 139 |
| | | PG | 0 | | 19 | | 46 | | 58 | | 35 | | 19 | | 177 |
| | | Ph.D. | 15 | | 18 | | 8 | | 5 | | 2 | | 2 | | 50 |
| | | Total | 77 | | 51 | | 69 | | 86 | | 54 | | 29 | | 366 |
| 11 | NIT Nagpur | UG | 19 | | 24 | | 35 | | 28 | | 22 | | 32 | | 160 |
| | . | PG | 20 | | 26 | | 35 | | 19 | | 37 | | 11 | | 148 |
| | | Ph.D. | 3 | | 13 | | 5 | | 2 | | 11 | | 5 | | 39 |
| | | Total | 42 | | 63 | | 75 | | 49 | | 70 | | 48 | | 347 |
| 12 | NIT Patna | UG | 0 | | 11 | | 21 | | 25 | | 22 | | 20 | | 99 |
| | | PG | 0 | | 6 | | 11 | | 17 | | 20 | | 7 | | 61 |
| | | Ph.D. | 0 | | 1 | | 4 | | 1 | | 1 | | 3 | | 10 |
| | | Total | 0 | | 18 | | 36 | | 43 | | 43 | | 30 | | 170 |
| 13 | NIT Raipur | UG | 54 | | 32 | | 34 | | 38 | | 25 | | 35 | | 218 |
| | • | PG | 13 | | 8 | | 5 | | 4 | | 10 | | 3 | | 43 |
| | | Ph.D. | 0 | | 9 | | 4 | | 26 | | 12 | | 11 | | 62 |
| | | Total | 67 | | 49 | | 43 | | 68 | | 47 | | 49 | | 323 |
| 14 | NIT Rourkela | UG | 19 | | 65 | | 64 | | 40 | | 47 | | 55 | | 290 |
| | | PG | 33 | | 56 | | 38 | | 70 | | 48 | | 46 | | 291 |
| | | Ph.D. | 5 | | 3 | | 7 | | 4 | | 9 | | 8 | | 36 |
| | | Total | 57 | | 124 | | 109 | | 114 | | 104 | | 109 | | 617 |
| 15 | NIT, Silchar | UG | 15 | | 13 | | 18 | | 13 | | 12 | | 15 | | 86 |
| | | PG | 18 | | 22 | | 19 | | 23 | | 27 | | 22 | | 131 |
| | | Ph.D. | 7 | | 2 | | 3 | | 3 | | 5 | | 7 | | 27 |
| | | Total | 40 | | 37 | | 40 | | 39 | | 44 | | 44 | | 244 |

| C N | Nome of | Name of Academic years | | | | | | | | | | | | | |
|-----------|----------------------|------------------------|---------------|-----|---------------|-----|---------------|-----|---------------|-----|---------------|-----|---------------|-----|-------|
| S.N o. | Name of Institute | Programs | 2014- 2015 | % | 2015- 2016 | % | 2016- 2017 | % | 2017- 2018 | % | 2018- 2019 | % | 2019- 2020 | % | Total |
| 16 | NIT | UG | 15 | 2.6 | 14 | 2.5 | 14 | 3.7 | 49 | 9.9 | 16 | 2.6 | 9 | 1.3 | 117 |
| | Srinagar | PG | 7 | 5.3 | 18 | 15 | 8 | 5.7 | 3 | 2.2 | 2 | 1.7 | 3 | 1.9 | 41 |
| | _ | Ph.D. | 2 | 22 | 15 | 20 | 4 | 17 | 12 | 8.6 | 4 | 3.4 | 0 | -56 | 37 |
| | | Total | 24 | | 47 | | 26 | | 64 | | 22 | | 12 | | 195 |
| 17 | SVNIT Surat | UG | 23 | | 51 | | 30 | | 41 | | 46 | | 56 | | 247 |
| | | PG | 25 | | 16 | | 10 | | 21 | | 28 | | 29 | | 129 |
| | | Ph.D. | 10 | | 7 | | 5 | | 17 | | 8 | | 12 | | 59 |
| | | Total | 58 | | 74 | | 45 | | 79 | | 82 | | 97 | | 435 |
| 18 | NITK Surathkal | UG | 12 | | 9 | | 35 | | 22 | | 21 | | 14 | | 113 |
| | | PG | 17 | | 34 | | 33 | | 37 | | 21 | | 12 | | 154 |
| | | Ph.D. | 2 | | 5 | | 3 | | 6 | | 6 | | 3 | | 25 |
| | | Total | 31 | | 48 | | 71 | | 65 | | 48 | | 29 | | 292 |
| 19 | NIT, | UG | 9 | | 10 | | 37 | | 54 | | 44 | | 9 | | 163 |
| | Tiruchirappalli | PG | 92 | | 18 | | 78 | | 116 | | 142 | | 126 | | 572 |
| | | Ph.D. | 11 | | 15 | | 5 | | 3 | | 5 | | 5 | | 44 |
| | | Total | 112 | | 43 | | 120 | | 173 | | 191 | | 140 | | 779 |
| 20 | NIT Warangal | UG | 15 | | 10 | | 7 | | 7 | | 10 | | 4 | | 53 |
| | | PG | 11 | | 29 | | 14 | | 40 | | 21 | | 24 | | 139 |
| | | Ph.D. | 3 | | 4 | | 3 | | 6 | | 5 | | 3 | | 24 |
| | | Total | 29 | | 43 | | 24 | | 53 | | 36 | | 31 | | 216 |
| 21 | NIT Arunachal | UG | 4 | | 11 | | 28 | | 24 | | 6 | | 2 | | 75 |
| | Pradesh | PG | 1 | | 6 | | 13 | | 5 | | 7 | | 1 | | 33 |
| | | Ph.D. | 0 | | 2 | | 1 | | 6 | | 3 | | 0 | | 12 |
| | | Total | 5 | | 19 | | 42 | | 35 | | 16 | | 3 | | 120 |
| 22 | NIT Delhi | UG | 9 | | 21 | | 12 | | 22 | | 16 | | 2 | | 82 |
| | | PG | 0 | | 4 | | 5 | | 23 | | 12 | | 7 | | 51 |
| | | Ph.D. | 0 | | 3 | | 3 | | 2 | | 3 | | 1 | | 12 |
| | | Total | 9 | | 28 | | 20 | | 47 | | 31 | | 10 | | 145 |
| 23 | NIT Goa | UG | 4 | | 22 | | 5 | | 7 | | 0 | | 2 | | 40 |
| | | PG | 8 | | 4 | | 6 | | 8 | | 6 | | 8 | | 40 |
| | | Ph.D. | 1 | | 0 | | 1 | | 0 | | 1 | | 0 | | 3 |

| <u> </u> | Name of | | | Academic years | | | | | | | | | | | |
|-----------|----------------------|----------|---------------|----------------|---------------|---|---------------|---|---------------|---|---------------|---|---------------|---|-------|
| S.N o. | Name of Institute | Programs | 2014- 2015 | % | 2015- 2016 | % | 2016- 2017 | % | 2017- 2018 | % | 2018- 2019 | % | 2019- 2020 | % | Total |
| | | Total | 13 | | 26 | | 12 | | 15 | | 7 | | 10 | | 83 |
| 24 | NIT Manipur | UG | 0 | | 3 | | 6 | | 6 | | 2 | | 3 | | 20 |
| | | PG | 0 | | 1 | | 0 | | 2 | | 3 | | 3 | | 9 |
| | | Ph.D. | 0 | | 0 | | 0 | | 0 | | 0 | | 1 | | 1 |
| | | Total | 0 | | 4 | | 6 | | 8 | | 5 | | 7 | | 30 |
| 25 | NIT Mizoram | UG | 9 | | 20 | | 2 | | 4 | | 9 | | 2 | | 46 |
| | | PG | 0 | | 0 | | 1 | | 0 | | 0 | | 0 | | 1 |
| | | Ph.D. | 2 | | 1 | | 5 | | 3 | | 1 | | 3 | | 15 |
| | | Total | 11 | | 21 | | 8 | | 7 | | 10 | | 5 | | 62 |
| 26 | NIT Meghalaya | UG | 11 | | 13 | | 11 | | 8 | | 14 | | 13 | | 70 |
| | | PG | 1 | | 10 | | 19 | | 12 | | 21 | | 13 | | 76 |
| | | Ph.D. | 2 | | 4 | | 0 | | 2 | | 6 | | 1 | | 15 |
| | | Total | 14 | | 27 | | 30 | | 22 | | 41 | | 27 | | 161 |
| 27 | NIT Nagaland | UG | 5 | | 1 | | 2 | | 2 | | 6 | | 0 | | 16 |
| | | PG | 0 | | 0 | | 1 | | 5 | | 2 | | 1 | | 9 |
| | | Ph.D. | 2 | | 0 | | 2 | | 3 | | 3 | | 2 | | 12 |
| | | Total | 7 | | 1 | | 5 | | 10 | | 11 | | 3 | | 37 |
| 28 | NIT Puducherry | UG | 2 | | 0 | | 12 | | 18 | | 6 | | 2 | | 40 |
| | | PG | 0 | | 0 | | 1 | | 1 | | 1 | | 0 | | 3 |
| | | Ph.D. | 0 | | 0 | | 1 | | 1 | | 0 | | 1 | | 3 |
| | | Total | 2 | | 0 | | 14 | | 20 | | 7 | | 3 | | 46 |
| 29 | NIT Sikkim | UG | 8 | | 11 | | 8 | | 2 | | 12 | | 4 | | 45 |
| | | PG | 0 | | 0 | | 2 | | 0 | | 6 | | 1 | | 9 |
| | | Ph.D. | 0 | | 0 | | 12 | | 0 | | 2 | | 0 | | 14 |
| | | Total | 8 | | 11 | | 22 | | 2 | | 20 | | 5 | | 68 |
| 30 | NIT | UG | 12 | | 8 | | 21 | | 7 | | 6 | | 2 | | 56 |
| | Uttarakhandd | PG | 0 | | 0 | | 13 | | 12 | | 5 | | 5 | | 35 |
| | | Ph.D. | 0 | | 0 | | 0 | | 0 | | 2 | | 3 | | 5 |
| | | Total | 12 | | 8 | | 34 | | 19 | | 13 | | 10 | | 96 |
| 31 | NIT Andhra | UG | 0 | | 16 | | 18 | | 18 | | 15 | | 3 | | 70 |
| | Pradesh | PG | 0 | | 0 | | 0 | | 0 | | 0 | | 0 | | 0 |

| S.N | Institute | | Academic years | | | | | | | | | | | | |
|-----|---------------|----------|----------------|---|---------------|---|---------------|---|---------------|---|---------------|---|---------------|---|-------|
| 0. | | Programs | 2014- 2015 | % | 2015- 2016 | % | 2016- 2017 | % | 2017- 2018 | % | 2018- 2019 | % | 2019- 2020 | % | Total |
| | | Ph.D. | 0 | | 0 | | 0 | | 0 | | 0 | | 3 | | 3 |
| | | Total | 0 | | 16 | | 18 | | 18 | | 15 | | 6 | | 73 |
| 32 | IIEST Shibpur | UG | 16 | | 37 | | 34 | | 41 | | 37 | | 0 | | 165 |
| | | PG | 34 | | 39 | | 47 | | 58 | | 77 | | 0 | | 255 |
| | | Ph.D. | 3 | | 0 | | 1 | | 3 | | 2 | | 0 | | 9 |
| | | Total | 53 | | 76 | | 82 | | 102 | | 116 | | 0 | | 429 |



राष्ट्रीय प्रौधोगिकी संस्थान श्रीनगर

NATIONAL INSTITUTE OF TECHNOLOGY SRINAGAR

HAZRATBAL - 190006 J&K

Prof. Rakesh Sehgal
Director

No NIT | Dol 20195

Dated 08.02. 2020

Shri Madan Mohan, Additional Director General (HE), Ministry of Human Resource Development, Department of Higher Education, Government of India, Shastri Bhawan, New Delhi-110001.

Subject: Lok Sabha Starred Question No. 1379for 10.02.2020.

Sir,

Kindly refer to e-mail dated: 06.02.2020 on the subject cited above. In this connection the information as asked for is given as under:

- a) Whether the Govt. acknowledges the high rate of unemployment in the country?
 Yes.
- b) The reasons for various surveys pointing towards the fact that graduates in the country are not employable There are multiple reasons, some are:
 - 1. Due to lot of private engineering colleges which lack in quality (education and placements).
 - 2. There is lot of intake in colleges which raise demand supply imbalance.
 - 3. Recession in companies.
 - Some engineering colleges don't take enough steps for all around development of students (industrial training, communication skills).
 - 5. Lack of Industry-institute interaction.
 - 6. Curriculum is emphasis more on theory and less in practical.
- c) Whether there are any steps being taken to increase the employability of graduates in the country, particularly engineering graduates?

Yes.

d) If so, the details thereof

The details of steps taken at our institute are as follows:

- Providing enough on campus placement opportunities to students with some off campus opportunities.
- 2. Employment Training and Test
- 3. Employability skill development
- 4. Mock group discussion and personal interviews
- HR summit
- MoU with PSUs for providing internships to students to get industrial interface.

Thanking you,

With warm regards,

Yours sincerely,

(Prof. Rakesh Sehgal)